COMBINED FIVE-YEAR CAPITAL IMPROVEMENT PLAN 2017-2021

BLOOMINGTON HOUSING AND Redevelopment Authority

> CITY OF BLOOMINGTON Port Authority



THE

A

A

A

A

A

A

A

A

A

A

A

뀌

H

H

H

77

 \mathbf{H}

 \mathbf{H}

B

III

(B) He

Ĥ

H

8 7

A A



COMBINED FIVE-YEAR CIP

2017-2021



City Council Meeting


March 6, 2017

TABLE OF CONTENTS

Organization	7-16
Executive Summary	17-20
Policies	21-26
Capital Improvement Plan Policy	23
Debt Policy	24
Tax Increment Policy	25-26
Summary Reports	27-53
Projects by Category and Department	29-33
Projects by Year and Priority	34-38
Funding Source Summary	39
Projects by Department	40-42
Projects by Funding Source	43-48
Future Projects	49-53
Alternative Transportation	55-67
City Facilities	69-88
Park Acquisition	89-92
Park Development	93-142
Sewer, Water and Storm Water	143-164
South Loop/Port Authority	165-183
Surface Transportation	185-201

ADOPTED BY BLOOMINGTON CITY COUNCIL

March 6th, 2017







City of Bloomington

City Council

Mayor	Gene Winstead
Councilmembers	Jack Baloga Tim Busse Dwayne Lowman Jon Oleson Kim Vlaisavljevich District II - Vacant when Adopted

Housing and Redevelopment Authority

Chairperson	Mark Thorson
Commissioners	Nathan Coulter Mike Fossum Cheryl Lewis Jon Oleson

Port Authority

President	Robert O. Erickson
Commissioners	Tim Busse Cynthia Hunt Tim Keller Robert Lunz
	Steve Peterson Gene Winstead

Executive Management Team

City Manager	James D. Verbrugge Elizabeth Tolzmann	- Assistant City Manager
Department Heads	Fire Human Resources	 Diann Kirby, Director Lori Economy-Scholler, Chief Financial Officer Ulysses Seal, Fire Chief Kristine Wilson, Director Melissa Manderschied, City Attorney Jeff Potts, Police Chief
	•	- Amy Cheney, Manager - Douglas Grout, Administrator

Mission Statement

Community Vision

To build and renew the community from the comprehensive plan by providing services, promoting community renewal and guiding growth in even more sustainable, fiscally sound ways.

Council's Goals and Strategies

Bloomington's vision recognizes that the City needs to grow and operate in a healthy, sustainable manner that meets the needs of today without reducing the ability of future generations to meet their own needs.

The City's sustainable strategies address energy use, accessibility, green infrastructure, choice of housing and transportation options and emphasis on using local and regional resources.

Land Use -

 Focus commercial and residential growth in three mixed use districts (South Loop, Penn/American, and Normandale Lake) where it can be served by transit, encourage short-trip lengths, promote biking and walking and reduce vehicle miles traveled.

Transportation -

- Support transit improvements including additional transit service.
- Update and continue further implementation of the Alternative Transportation Plan including the creation of bikeway, walkway and other non-motorized networks and their interfaces with transit and commercial and recreational destinations, promoting greater physical activity throughout the community.
- Operate a Pavement Management Plan to adequately renew the transportation infrastructure in the most cost effective manner.
- Encourage shared parking among land uses and developments.

Housing -

- Continue to guide new high-density housing toward locations near transit, services, amenities and employment.
- Continue to encourage higher densities where appropriate as redevelopment occurs.

Utilities -

- Further reduce energy and resource consumption by decreasing inflow and infiltration into the sanitary system and by encouraging water conservation.
- Continue to protect water quality using best management practices for surface and subsurface water.
- Further implement the utility asset management program to preserve the excellent condition of Bloomington's utilities in the most cost effective manner.

Organizational Strength -

- Maintain a strong, sustainable organization in terms of the quality and affordability of services, financial strength and the professionalism and productivity of its operations.
- Make community investments that in turn encourage private investments consistent with the City's sustainability objectives.

Organization Mission

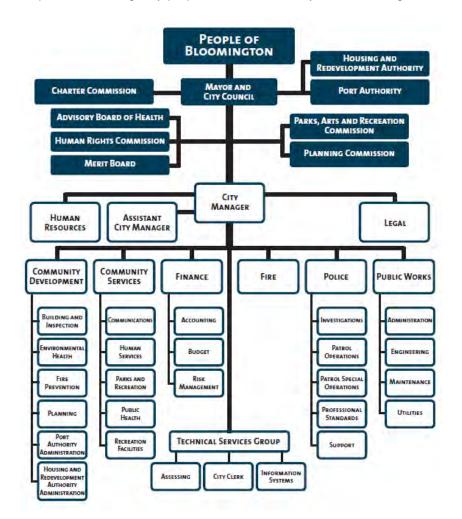
A professional, productive, learning organization that builds and renews the community by providing quality services at an affordable price.

Organization Structure and Chart

The home rule charter was adopted in November 1960. The City is a Council-Manager form of municipal government. The Council is comprised of the Mayor and six Council Members who serve four-year terms; the Mayor and two members are elected at large, the rest are elected by district. The City Manager, the chief administrative officer, is selected by the Council to serve an indefinite term. The City Manager controls and directs the administration of the City's affairs and supervises all departments and divisions.

Activities are managed through eight departments, each with a director appointed by and reporting to the City Manager. A description of the departments and their functions is included in this document. Within each department are several divisions managed by program managers who report to the directors. A description of each program, its objectives and budget is also in this document.

Cross-functional teams study, prioritize and implement projects throughout the year. For example, the Executive Team, comprised of the City Manager and Department Directors, meets on citywide information systems, assessing and licensing policy, and operational matters. Other teams focus on issues such as neighborhood cleanup compliance, capital planning, liquor code enforcement, transportation, emergency preparedness and facility needs, among others.



Administration

Overview

The Community Investment Program (CIP) is a planning tool based on long-range physical planning and financial projections that forecast the City of Bloomington (City), the Bloomington Port Authority (Port), and Housing and Redevelopment Authority for the City of Bloomington (HRA) capital needs over a five-year period as building blocks to help achieve the City's strategic vision and mission. The CIP includes a detailed description of every Capital Project anticipated to be initiated during the five-year period.

Community Vision

To build and renew the community by providing services promoting renewal and guiding growth in an even more sustainable, fiscally sound manner.

Organization Mission

A professional, productive, learning organization that builds and renews the community by providing quality services at an affordable price.

Capital Improvement Plan Goals

- Maintain a systematic approach to planning and initiating capital projects affording the opportunity to plan the location, timing, and financing of the needed public improvements.
- Development of a realistic program of capital spending with the projected fiscal capability to finance such projects, avoiding sharp changes in the tax levy or bonded indebtedness.
- Enable the City, Port and HRA to evaluate the needs of the entire City on a strategically oriented framework.
- Coordinate the capital needs with the adopted Comprehensive Plan.
- Maintain awareness with the public and private investors of the scope of the City's capital improvements.
- Enhance opportunities for participation in federal and/or state grant and aid programs.

The CIP continues to evolve as project planning needs to respond to strategic community direction. Changes in economic conditions or other project related issues may alter timelines. Funding mechanisms change and projects become more or less feasible based on such funding changes. City management continuously looks for opportunities for efficiency which often change the projected needs for capital.

The CIP is updated annually to ensure consistency and the reflection of changing strategic needs, cost fluctuations, and financial resources. The CIP document incorporating the recommended changes is then submitted to the City Council for consideration, modification, and adoption.

During the preparation and review of the recommended CIP, City management staff employed experience-based judgment to identify which projects can be accomplished in a given year, within the limits of the City's control. As would be expected, the data available and therefore the expenditure estimate for earlier years are more precise than latter years. Numerous sources are

drawn upon to develop the expenditures included within this document including plans and/or studies completed or currently in process.

The CIP neither appropriates funds nor authorizes projects. The City Council must act to initiate each project over \$100,000. The City Manager may initiate projects for less than \$100,000. Projects will only be initiated when sources of funding are available as budgeted.

In the 2017-2021 CIP all internal and external funding sources are reflected within reports for "City Managed" projects. "Externally Managed" projects will only have the City's financial obligation listed within the reports. If there are external financial obligations, the information will be included under the project's description section.

The City's capital budget is a significant part of the 2017 Budget. It represents costs associated with capital projects in the first year of the 2017-2021 CIP. Such projects may include land acquisition, the construction and acquisition of new buildings, additions to or renovations of existing buildings, construction or reconstruction of street and utility infrastructure, and major equipment purchases.

On the following pages information identifying the CIP funding sources, priority definitions, project department, and our sustainability categories are included to assist the reader's in understanding the Capital Improvement needs of the City of Bloomington.

Funding Sources

Funding sources for this CIP include the following:

4110 Infrastructure Replacement	7600 Information Systems	Local and Other Funds
4130 State Aid- Local	7700 Facilities & Park Maintenance	PIR Bonds & Assessments
4200 Capital & Strategic Priorities	Bonds Enterprise GO	State & Met Council Grants/Funds
4300 South Loop Development	Charter Bonds	State (TED) Grant
4400 Park Development	CIP Bonds	State Gas Tax
6400 Golf Courses	City Participation	Storm Sewer Utility
6450 Ice Garden	Federal Grants and Funds	Tax Abatement
6500 Art Center	Franchise Fees	Utilities
6550 Aquatics	Hennepin County	Unspecified Bonds

Priority Definition

- Priority 1 Projects that are expected to be completed in 2017 and financing is available or will be obtained from grants applied for.
- Priority 2 Projects that may be completed in 2017.
- Priority 3 Projects that may be completed in 2017 if extended funding happens to be available in 2016 but may also be funded in later years or may not otherwise be funded yet.

Community Strategic Investment Areas

The projects are broken into seven Community Strategic Investment Areas: Alternative Transportation (AT), City Facilities (CF), Park Acquisition (PA), Park Development (PD), Sewer, Water and Stormwater (SW), South Loop/Port Authority (SL) and Surface Transportation (ST).

Project Numbers

The project numbers include the letters for the project department (explained above) and a fivedigit number. The first two digits are for the year the project was first placed on the CIP and the last three digits are the order in which they were listed. Some projects have a different project number than that explained above. Those projects are included in the City's accounting system and were assigned that number by Finance for tracking of expenses.

Strategic Priorities

In April, the City of Bloomington's leadership team and city staff engaged with the City Council on a strategic planning process for the three-year period 2017-2020. The strategic plan consists of a set of six strategic priorities, which are the issues of highest priority for the next three years. Within each strategic priority is a set of desired outcomes, key outcome indicators, and performance targets, which describe expected results and how the results will be measured. In May and June, city staff and community partners were engaged to develop strategic initiatives for each priority, which define the actions that will be taken to achieve the targeted outcomes.

Strategic Priority	Desired Outcome	Key Outcome Indicator	Performance Target	Strategic Initiatives
Community Amenities-	Comprehensive funding strategy for capital needs	- Executive Summary Project Status -Funding analyses	Adopted Q2 2018	a) Expand CIP to include all capital needs. The CIP financial reports
Maintain and Expand	Community Center decision	-Community support analysis -Task force feedback	Following task force input, series of City Council decisions on whether to move forward, and if so, site options, funding strategies, etc., starting in January 2017	should only includeshould only includethe project financialportion of the City,Port and HRA.b) Develop plan basedon recommendationsof community centertaskforce
	Strong support for city-owned amenities and park/recreation facilities	Feedback/survey	Majority of survey responses indicate strong support for facilities and parks	c) Create customized, community engagement strategies for city- owned amenities and park/recreation facilities
Community Image	One Bloomington	- Surveys - Feedback stmts. - Soc. media posts	One Bloomington marketing campaign adopted by Q3 2017	a) Create a #OneBloomington branding and marketing campaign b) Develop comprehensive media
	0	85% of residents report favorable image	strategies c) Establish joint marketing strategy with school district	

	Joint marketing with school district	Annual report on joint marketing	3 marketing activities with school district	d) Develop art and placemaking plan for entire city
Environmental	Reduce city-wide carbon footprint	Total CHG per capita regional indicator index	Reduce Bloomington's tons per capita every year	a) Establish an environmental sustainability commission
Sustainability	Improve surface water quality	List of compliance reports	Meet adopted standard for each water body	b) Maintain andupdate water reportsc) Create a solid waste
	Reduce volumes delivered to landfills/incinerators	Tonnage	10% reduction in tonnage	diversion plan
Focused Renewal	More affordable housing	Annual affordable housing report to City Council	Meet Met Council 2030 affordable housing target	a) Create a developer & stakeholder engagement plan, including strategies to meet targets
	Renew priority neighborhood commercial nodes	Node renewal process reports	Meet adopted schedule	b) Adopt a strategy and funding for neighborhood
	Successful neighborhood renewal innovation	Renewal project reports	Council & neighborhood agree on successful project innovation	commercial renewal d) Establish resident engagement on neighborhood innovation and improvement
High Quality Service Delivery	Financial sustainability of all funds	All Council approved budget should have long- term financial plans (5-15 year projections)	Each of the approved budgets should include working capital goals and actual/projected working capital balances. The actual/projected working capital balances should be at 80% or better of the working capital goal.	 a) Establish financial sustainability targets and standards b) Implement High Performing Organization (HPO) training and incorporate five service areas for targeted customer service improvement
	Meet customer expectations	-Customer feedback -Surveys -Feedback using community engagement tools (focus groups, etc.)	85% satisfied customers	
	Improved customer service	Tracking reports— five service areas	Meet targeted improvement levels in five areas as determined by survey results, staff analysis and community/custom er feedback	

Inclusion and Equity	More diverse advisory boards More diverse workforce	Board rosters Annual reports, rosters	Composition of boards is reflective of the community Workforce is reflective of the community	 a) Create a leadership cohort program for underrepresented populations b) Expand marketing and outreach program to underrepresented
	More diverse program participation	Program rosters	Increase in share of program participants who identify as racial or ethnic minorities	and underserved populations c) Adopt pathways and internship programs that target underrepresented populations d) Create a hiring and retention strategy for people of color e) Train city staff on diversity f) Create a racial equity toolkit

EXECUTIVE SUMMARY

THE



Executive Summary

2017 -2021 Highlights	Total \$
There are seven project sections within the Capital Improvement Plan. Each sections has a detailed listing of all projects. Listed below are the highlights of in each section in the areas of City managed projects and external projects.	of these
City Managed Projects:	
Alternative Transportation	
Old Cedar Avenue Trailhead	\$ 2,820,000
Nokomis – MN River Trail	1,520,000
City Facilities	
• Community Center (2019)	\$ 70,896,546
• Fire Station 2 (2018)	5,400,000
• Fire Station 4 (2020)	5,400,000
• New Equipment Maintenance Garage (2020)	12,000,000
Park Acquisition	
 No projects listed 2017-2021 	
Park Development	
Neighborhood Enhancement Park Improvement	\$ 300,000
• Various Park Improvements (Charter Bonds 2017)	1,465,000
• Various Park Improvements (Charter Bonds 2018)	1,065,000
• Various Park Improvements (Charter Bonds 2019)	656,000
• Various Park Improvements (Charter Bonds 2020)	850,000
• Various Park Improvements (Charter Bonds 2021)	690,000
Sewer, Water and Storm Water	
• Trunk Sanitary Sewer Replacement 18 th Ave & Bloomington Ave	\$ 4,500,000
NE Penn Drainage Storm Sewer Improvement	12,970,000
• Water System – Reservoir Restoration	2,900,000

2017 -2021 Highlights

City Managed Projects:

South Loop	
• Fire Station 3	\$12,000,000
• 24 th Avenue Corridor	4,750,000
Surface Transportation	
• West Bound access to I-494 at East Bush Lake Road	\$23,000,000
• Normandale 86-94 th	10,975,000
Pavement Management Program 2017-2021	
o Overlay	19,602,528
• Reconstruction	42,712,261
• ROW/Trail Program (new)	6,548,000

External Projects Impacting Bloomington:

City Facilities

• Hennepin County Court House

South Loop

•

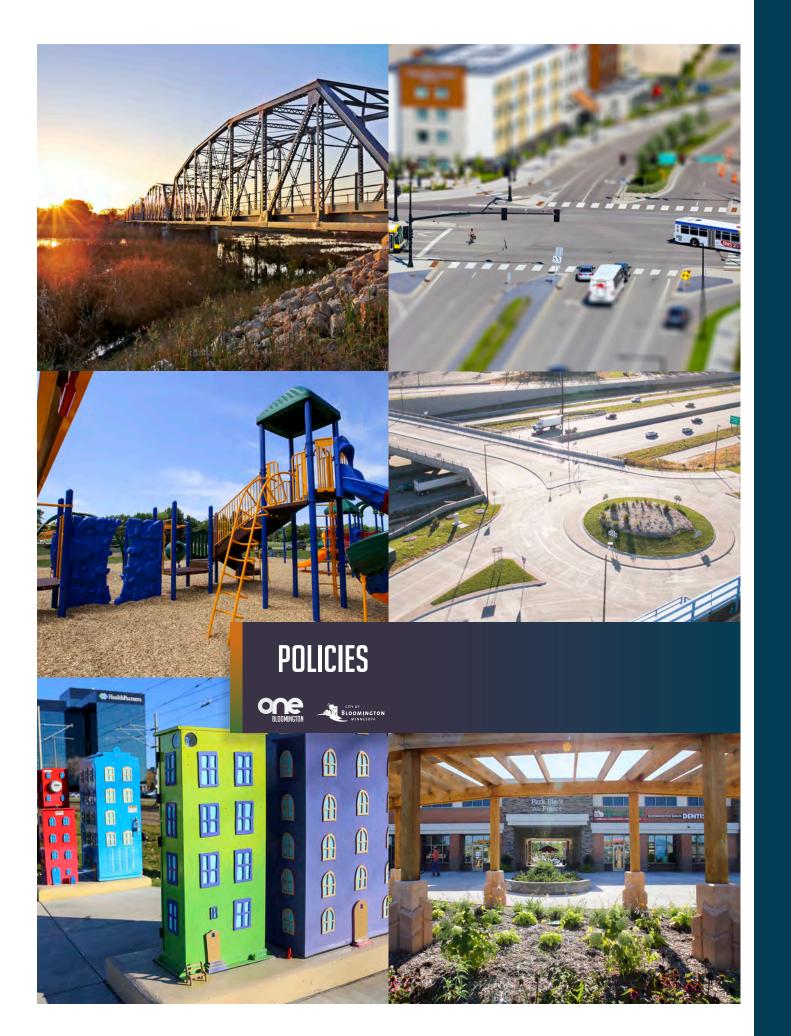
24 th Avenue Transit Station	
• City/Port funding anticipated	\$ 6,000,000
• State Grants and Funds	19,000,000

Surface Transportation

•	City will continue to advocate for funding of the I494 and 35W Interc	hange estimated
	costs for Phase I are:	\$ 85,100,000
•	Knox Ave and Amer. Blvd Orange Line Park & Ride Transit Station	38,350,000
•	Reconstruction of 35W Bridge over the Minnesotan River-	
	• City funding anticipated in 2020 bikeway/pedestrian facility.	1,000,000
	• MNDOT funding	140,000,000

Within the report section:

•	Total projects anticipated 2017-2021	\$290,055,369
٠	Future projects	290,675,229
	Total City Managed Projects in CIP	\$580,730,598



Capital Improvement Plan Policy

This Capital Improvement Plan (CIP) constitutes the capital improvement plan of the City of Bloomington prepared and adopted in accordance with the provisions of Minnesota Statutes, Section 475.521, as amended.

The City will develop a multi-year plan for capital improvements and update it annually. The two-year budget capital improvement will be approved and incorporated into the operating budgets. The following year's budget will be adopted with the year after that conceptually approved on a cycle consistent with the operating budgets.

The City will identify the estimated cost and potential funding sources for each capital project proposal before it is submitted to the Council for approval and in that process will determine the most effective financing method for the proposed project. All construction projects shall include at least a ten percent contingency prior to receiving bids and at least five percent upon acceptance of the bid.

The City will make all capital improvements in accordance with the adopted capital improvement program, or as it is amended by the Council. Capital purchases, not otherwise funded through an approved budget, shall require City Council approval.

The City will enact each two-year capital improvement program based on a rolling multi-year capital improvement plan update.

The City will coordinate development of the capital improvement budget with the development of the operating budget. Future operating costs associated with new capital improvements will be projected and included in operating budget forecasts.

The City will use inter-governmental assistance to finance only those capital improvements that are consistent with the capital improvement plan and City priorities, and whose operating and maintenance costs have been included in operating budget forecasts.

The City will maintain all its assets at a level adequate to protect the City's and its citizens' capital investment and to minimize future maintenance and replacement costs.

Debt Policy

The City will confine long-term borrowing to capital improvements, equipment or projects that have a life of more than 4 years and cannot be financed from current revenues.

The City will endeavor to keep the total maturity length of general obligation bonds below 20 years and at least 50% of the principal shall be retired within 10 years. In all cases, the maturity shall be shorter than the life of the related assets.

Total net (after deducting sinking funds and reserves) general obligation debt (net of utilities supported portion and any portion supported by others, such as the State of Minnesota) shall not exceed 75% of the dollars per capita debt limit for the current year. For example, the 2013 per capita debt limit was \$3,461, which translates into a cap of \$ 2,596. Net debt as defined here is to include Port Authority and HRA debt.

Net general obligation debt (as defined above) will not exceed the statutory limit of 2% of the estimated Full Market Value of taxable property in the City as required by Minnesota Statute, Section 475.53.

Where possible, the City will use revenue (including G.O. backed revenue) or other self-supporting type bonds instead of general obligation bonds.

The City will not use long-term debt for current operations (including repairs).

The City will maintain frequent and regular communications with bond rating agencies about its financial condition and will follow a policy of full disclosure in every financial report and bond prospectus. The City will comply with Securities Exchange Commission (SEC) reporting requirements.

The City will strive to maintain a full funding policy for the Fire pension plan (no unfunded liability) and will maintain a continuing overview of the investments of the Fire plan. The City will aggressively protect its rights to any positive balance in the Fire Relief Funds. Where appropriate, the City will utilize the 10% reduction allowed by Minnesota Statute, Section 69.773, Subd. 4, to reduce the Fire Pension tax levy. Any unfunded actuarial accrued liability calculated will be amortized over a period of 20 years effective December 31 in the year of the change according to Minnesota Statute, Section 69.773, Subd. 4.

Interfund borrowing for periods of more than one year shall only be undertaken for capital expenditures. A reasonable payment schedule for repayment of the borrowed amounts and enforceable covenants, established to ensure recourse if the schedule is not adhered to, shall be approved by the City Council. Interest charges shall be included to compensate the lender for the use of its financial resources. Interest charges for interfund loans utilizing tax increment bonding will follow Minnesota Statutes, Section 469.178, Subd. 7.

Interfund borrowing that does not meet the criteria noted above shall not be considered as a loan in financial reports.

Tax Increment Policy

- 1. The City Council is the coordinating governmental unit in the City of Bloomington for the review and fiscal control of all tax increment financing within the City.
- 2. Tax increment financed projects, and all other capital projects, of the Port Authority and the Housing and Redevelopment Authority shall be included in the City's 5-Year Capital Improvement Program each year for prioritizing.
- 3. The City will not approve any new tax increment district or abatement district if the resulting total projected tax capacity (net of estimated Fiscal Disparities Contribution) of all tax increment districts in the City (including the proposed district) exceeds 15.0 % of the total projected tax capacity of all taxable property (including the proposed district) in the City. Further, this 15.0% shall be considered allocated between the City's component governmental units as follows:

City	1.25%
Port Authority	12.50%
HRA	<u>1.25</u> %
Total	15.00%

Any proposed alteration of this allocation can only be changed by a 5/7 vote of the full City Council.

- 4. The City will not consider tax increment financing requests for retail, service, industrial, hotel or office development projects that lie outside City approved redevelopment or economic development districts.
- 5. Types of tax increment financing:
 - (a) Tax increment financing will not, unless approved by a 5/7 vote of the full City Council, be guaranteed or backed by the full faith, credit, and taxing power of the City, but instead will be payable solely from the related tax increment revenue.
 - (b) General obligation backed, or tax levy supplemented, tax increment financing is to be used only in those cases where it is found, by a 5/7 vote of the full City Council, that:
 - (i) Such G.O. backed financing will not, in the opinion of the Council, place an undue burden on:
 - Tax rates
 - Relative debt load (as expressed in terms of per capita debt, or as a percentage of debt to Assessor's Market Value), and

- (ii) No other, better, financing alternative exists, and
- (iii) There is a very significant rate of return relative to the risk taken or if it is found that there are overriding socioeconomic considerations which are significant to the City overall, as determined by the City Council.
- 6. As required by State law, each and any tax increment financing (TIF) proposal will be reviewed with Hennepin County and the Bloomington School District (ISD #271), or any other affected school district, prior to implementation or change. Response from these agencies received within 30 days of notification, if any, shall be forwarded to the City Council prior to approval of the plan. The City will take into consideration any official county request to fund county road costs resulting from the tax increment plan. If funds for the project are not sufficient to cover such expenditures, the TIF plan would not proceed.
- 7. The City, the HRA or the Port Authority, as appropriate, will charge a developer an application fee in accordance with the City's Fees and Charges Schedule as approved annually by the City Council to recover full costs related to Staff review time and expenses relative to analysis of any proposed plan.

THE **SUMMARY REPORTS** BLOOMINGTON \mathbb{H} 1 뀨 H H A

A

A

A

H

H

 \mathbf{H}

B

City of Bloomington, MN 5-Year CIP 2017 thru 2021

PROJECTS BY CATEGORY AND DEPARTMENT

Department Category	2017	2018	2019	2020	2021	Total	Future
Alternative Transportation							
Bridges			350,000			350,000	
Existing 84th Street Ped. Bridge Rehab							
Category Sub-Total			350,000			350,000	
Intersection Imp.							
Normandale & 84th St. Ped. Improvements		156,000				156,000	
Category Sub-Total		156,000				156,000	
<u>Sidewalk/Bikeway</u>							
East Bloomington Freeway Sidewalk (106th - 99th)			660,000			660,000	
			660,000			660,000	
Category Sub-Total			000,000			000,000	
<u>Trails</u>							
Nokomis - MN River Regional Trail (86-OSR)		118,000				118,000	
Nokomis - MN River Trail (OSR-Bridge)	1,200,000	320,000				1,520,000	
Old Cedar Ave Trailhead	2,820,000					2,820,000	
East Bush Lake Rd. Multi-Modal Connection					1,000,000	1,000,000	
Category Sub-Total	4,020,000	438,000			1,000,000	5,458,000	
Department Total:	4,020,000	594,000	1,010,000		1,000,000	6,624,000	
City Facilities							
<u>Facilities</u>							
Community Center			70,896,546			70,896,546	
BCA Flyloft Art Renovation				122,000		122,000	
BCA - Black Box and Lobby Seating	50,000					50,000	
BCA - Replace Electronic Reader Board Sign	50,000					50,000	
BCA - Schneider Theater Seating Renovation			133,000			133,000	
BCA - Schneider Theater A/V and Lighting Upgrade		65,000				65,000	
BCA - Patio Accessibliity Enhancements				50,000		50,000	
Fire Station 2		5,400,000				5,400,000	
Fire Station 4				5,400,000		5,400,000	
New Equipment Maintenance Garage				12,000,000		12,000,000	
BCA - Miscellaneous Improvements/Equip.							
Cemetery Columbaria							
Information Systems Remodel	73,000					73,000	
Police Detention and Civic Plaza	250,000	E 405 000	74 000 540	47 570 000		250,000	
Category Sub-Total	423,000	5,465,000	71,029,546	17,572,000		94,489,546	
Recreation Facilities		000 000				000.000	
Dwan Clubhouse Restroom Remodel		200,000				200,000	

Department Category	2017	2018	2019	2020	2021	Total	Future
BCA - Soft Goods				122,000		122,000	
Category Sub-Total		200,000		122,000		322,000	
Department Total:	423,000	5,665,000	71,029,546	17,694,000		94,811,546	
Department Total:	0,000	-,,	,•_•,• ••	,		• ,,• , • ,• .•	
Park Development							
<u>All Parks</u>							
Natural Resource Restorations	50,000	55,000	65,000	65,000	65,000	300,000	975,00
Bleachers Replacement	75,000					75,000	1,016,40
Category Sub-Total	125,000	55,000	65,000	65,000	65,000	375,000	1,991,40
Bush Lake							
W. Bush Lake Parking Lot Reconstruction & Lighting		638,000				638,000	
Category Sub-Total		638,000				638,000	
Community Parks							
Moir Picnic Shelter Roof Replacement			100,000			100,000	
Electronic Reader Board Sign			100,000			100,000	50,00
Running Park Building Replacement		990,000				990,000	
Category Sub-Total		990,000	200,000			1,190,000	50,00
Dred Scott							
Dred Scott Athletic Field Fencing			391,000			391,000	
Dred Scott Concessions/Rest Rms Bldg. Replac.				850,000		850,000	
Category Sub-Total			391,000	850,000		1,241,000	
Other							
Bloomington Center for the Arts Storage		561,000				561,000	
Category Sub-Total		561,000				561,000	
Playground Replacement							
Brye Playground Replacement	90,230					90,230	
Rhode Island Playground Replacement	90,230					90,230	
Bush Lake Beach Playground Replacement	61,595					61,595	
Columbus Playground Replacement	90,230					90,230	
Dred Scott Playground Replacement	102,194					102,194	
Kelly Playground Replacement	146,220					146,220	
McAndrews Plagyround Replacement	84,640					84,640	
Effa Playground Replacement	90,230					90,230	
Running Playgrounds Replacement	133,034					133,034	
Valley View Playfield Playground Replacement	243,005					243,005	
Vanderbie Playground Replacement	102,194					102,194	
Countryside Playground Replacement					110,000	110,000	
River Ridge Playground Replacement					100,000	100,000	
Tarnhill Playground Replacement					100,000	100,000	
Sunrise Playground Replacement					130,000	130,000	
West Bush Lake #1 Playground Replacement					90,000	90,000	
Northcrest Playground	104,310					104,310	
Category Sub-Total	1,338,112				530,000	1,868,112	
Playgrounds and Playlots							
Tennis/Bball/Pickleball Recons,Recoating & Fencing	141,170	100,000			160,000	401,170	3,653,17
Neighborhood Enhancement Park Improvements	300,000					300,000	

Department Category	2017	2018	2019	2020	2021	Total	Future
Westwood Pickleball Courts Expansion	195,503					195,503	
City/School Joint Projects	150,000	150,000		150,000	150,000	600,000	2,450,000
Miscellaneous Park Improvements & Equipment	50,000	50,000	65,000	65,000	65,000	295,000	1,500,000
Category Sub-Total	836,673	300,000	65,000	215,000	375,000	1,791,673	7,603,175
Recreation Facilities							
BIG Miscellaneous Improvements & Equipment	50,000	60,000	50,000		60,000	220,000	975,000
BIG Rink #1 Seating			60,000			60,000	
BIG Electric Zamboni & Battery Replacement	118,000			135,000	135,000	388,000	450,000
BIG Paint Rink #1 Ceiling		80,000				80,000	
BIG Concrete Replacement Rink #1		50,000				50,000	
BIG #3 Cooling Tower			60,000			60,000	
BIG Rink #1 Cooling Tower				60,000		60,000	
Category Sub-Total	168,000	190,000	170,000	195,000	195,000	918,000	1,425,000
Regional Parks							
Parking Lot Lighting Improvements	163,774	50,000				213,774	2,516,488
Normandale Lake Maintenance Bldg. Reconsctruction				560,000		560,000	
Category Sub-Total	163,774	50,000		560,000		773,774	2,516,488
Trails							
MN River DNR State Trail Connections/Improv.				185,000		185,000	1,453,815
Category Sub-Total				185,000		185,000	1,453,815
<u>Valley View</u>							
Valley View Softball Field #2 Improvements		56,275				56,275	
Category Sub-Total		56,275				56,275	
Department Total:	2,631,559	2,840,275	891,000	2,070,000	1,165,000	9,597,834	15,039,878
ewer, Water and Stormwater							
<u>Sewer</u> Trk San. Sewer Replc. 18th Ave & Bloomington Ave	4,500,000					4,500,000	
Lindstrom Ave Lift Station Rehab	120,000			1 400 000		120,000	
84th San. Sewer between EBLR & Normandale Condos				1,400,000	1 900 000	1,400,000	
84th San. Sewer b/t Norman Center Dr & Stanley Rd	FF0 000	4 450 000	000 000	000 000	1,800,000	1,800,000	
Sewer Main Asset Renewal/Replacement	550,000 5,170,000	1,450,000	800,000 800,000	800,000	1,800,000	3,600,000	
Category Sub-Total	0,110,000	1,400,000	000,000	2,200,000	1,000,000	11,420,000	
<u>Stormwater</u> Storm Sewer Maintenance Project	572,000	850,000	606,000	625,000	643,000	3,296,000	
•	572,000 12,970,000	650,000	000,000	025,000	643,000		
NE Penn Drainage Storm Sewer Imp.		200.000	200,000	200.000	200.000	12,970,000	
NPDES/TMDL Projects	300,000	300,000	300,000	300,000	300,000	1,500,000	
Old Cedar Ave. Storm Reconstruction	425,000					425,000	2 500 000
Oxboro Lake Restoration							2,500,000
Flood Control Study/Implementation Project	EC1 000		E06 000	612 000	632,000	2 402 000	1,000,000
CSWMP/WPMP Improvements	561,000 14,828,000	1,150,000	596,000 1,502,000	613,000 1,538,000	632,000 1,575,000	2,402,000	3,500,000
Category Sub-Total	1,,020,000	1,100,000	1,002,000	1,000,000	1,010,000	20,000,000	5,000,000
<u>Water</u>	00.000	~~ ~~~	170 000		75 000	705 000	
Well Dehebilitetien	90,000	60,000	470,000	70,000	75,000	765,000	
					000 000	2 000 000	
Well Rehabilitation Watermain Asset Renewal/Replacement Water System Fac. Twr/Reservoir Restoration	855,000 1,400,000	735,000	800,000	800,000 1,500,000	800,000	3,990,000 2,900,000	

Department Category	2017	2018	2019	2020	2021	Total	Future
Old Cedar Water Main Extension	160,000					160,000	
82nd St. Watermain - NLD		600,000				600,000	
Luxumbourg Watermain Connection				85,000		85,000	
Meter Change Program					1,000,000	1,000,000	3,000,000
Category Sub-Total	2,505,000	1,395,000	1,270,000	2,455,000	1,875,000	9,500,000	3,000,000
Department Total:	22,503,000	3,995,000	3,572,000	6,193,000	5,250,000	41,513,000	6,500,000
South Loop/Port Authority							
Creative Placemaking							
South Loop - Creative Placemaking	300,000	300,000	300,000	300,000	300,000	1,500,000	
Category Sub-Total	300,000	300,000	300,000	300,000	300,000	1,500,000	
Facilities							
Fire Station 3 Rebuild and/or Relocation	2,000,000	8,000,000	2,000,000			12,000,000	
Category Sub-Total	2,000,000	8,000,000	2,000,000			12,000,000	
Roads and Streets							
Alpha 5 Demolition		400,000				400,000	
17-701 Interstate Diesel Demolition		100,000	900,000			1,000,000	
82nd Street (28th Ave. to 30th Ave)							2,250,000
24th Avenue Corridor				4,750,000		4,750,000	
I-494/24th Avenue (dual right turn)				500,000		500,000	
Killebrew Drive/EOSR Improvements	115,000	635,000				750,000	
Additional Intersection Signal Improvements			75,600	75,600		151,200	
Lindau Lane at IKEA Way and 22nd Avenue							151,200
American Blvd at International Dr & Metro Dr East					1,350,000	1,350,000	
Category Sub-Total	115,000	1,135,000	975,600	5,325,600	1,350,000	8,901,200	2,401,200
South Loop General Imp.							
24th Ave. Transit Station (MOA Station)	500,000	5,000,000	500,000			6,000,000	
South Loop District Monument Signage	200,000	200,000	300,000			700,000	
Category Sub-Total	700,000	5,200,000	800,000			6,700,000	
<u>Traffic Signals</u>							
33rd Ave. at EOSR Signal							450,000
30th Ave at EOSR Signal							395,000
I-494/34th Avenue (DDI)							907,200
East Old Shakopee Road/28th Avenue American Boulevard/30th Avenue (Signal)							1,000,000 453,600
							3,205,800
Category Sub-Total							0,200,000
<u>Trails</u> Trail Heads and Connections		275,000				275,000	
South Loop Pedestrian Wayfinding	75,000	210,000				275,000 75,000	
	75,000	275,000				350,000	
Category Sub-Total	3,190,000	14,910,000	4,075,600	5,625,600	1,650,000	29,451,200	5,607,000
Department Total:		,5 10,000	.,.,.,	5,520,000	.,,	_0,701,200	3,001,000
Surface Transportation							
Bridges							
Bridge Maintenance - Auto Club Rd.		400,000				400,000	

Department Category	2017	2018	2019	2020	2021	Total	Future
35W Bridge Over Minnesota River				1,000,000		1,000,000	
Category Sub-Total		400,000		1,000,000		1,400,000	
Railroad							
Progressive Railroad, Intersection Improvements							
Category Sub-Total							
Roads and Streets							
Interchange Impt. I494 & I35W (NB35W - WB494)			1,000,000			1,000,000	
West Bound Access to I-494 at East Bush Lk Rd.	23,000,000					23,000,000	
Knox Ave and American Blvd. Transit Improv.	250,000					250,000	
Signal Retiming, Coord & System Mgt	1,220,000					1,220,000	
Signal & Traffic Mgt. Improvements	500,000	250,000	100,000			850,000	
Overlay of City Streets	3,059,635	3,151,424	4,173,386	4,298,588	4,919,495	19,602,528	
Subdivision Streets (undesignated)	100,000	100,000	100,000	100,000	100,000	500,000	
PMP-Street Reconstruction	7,905,825	8,208,617	8,526,549	8,860,375	9,210,895	42,712,261	
Normandale-86th to 94th	10,675,000	300,000				10,975,000	
Category Sub-Total	46,710,460	12,010,041	13,899,935	13,258,963	14,230,390	100,109,789	
<u>Sidewalk/Bikeway</u>							
PMP ROW Trails Program	550,000	100,000	3,606,000	941,000	1,351,000	6,548,000	
Intersection Improv. at Olson and W 102nd St.							524,406
Category Sub-Total	550,000	100,000	3,606,000	941,000	1,351,000	6,548,000	524,406
Department Total:	47,260,460	12,510,041	17,505,935	15,199,963	15,581,390	108,057,789	524,406
GRAND TOTAL	80,028,019	40,514,316	98,084,081	46,782,563	24,646,390	290,055,369	27,671,284

City of Bloomington, MN 5-Year CIP 2017 thru 2021

PROJECTS BY YEAR & PRIORITY

Project Name	Department	Project #	Priority	Project Cost
2017				
Priority 1				
Nokomis - MN River Trail (OSR-Bridge)	Alternative Transportation	AT-16-005	1	1,200,000
Old Cedar Ave Trailhead	Alternative Transportation	AT-16-006	1	2,820,000
BCA - Black Box and Lobby Seating	City Facilities	CF-14-001	1	50,000
BCA - Replace Electronic Reader Board Sign	City Facilities	CF-14-002	1	50,000
Information Systems Remodel	City Facilities	CF-16-021	1	73,000
Police Detention and Civic Plaza	City Facilities	CF-16-022	1	250,000
Brye Playground Replacement	Park Development	PD-03-022	1	90,230
Natural Resource Restorations	Park Development	PD-05-003	1	50,000
Tennis/Bball/Pickleball Recons,Recoating & Fencing	Park Development	PD-06-001	1	141,170
Rhode Island Playground Replacement	Park Development	PD-07-093	1	90,230
Bleachers Replacement	Park Development	PD-09-002	1	75,000
Parking Lot Lighting Improvements	Park Development	PD-13-008	1	163,774
Bush Lake Beach Playground Replacement	Park Development	PD-15-001	1	61,595
Columbus Playground Replacement	Park Development	PD-15-003	1	90,230
Dred Scott Playground Replacement	Park Development	PD-15-005	1	102,194
Kelly Playground Replacement	Park Development	PD-15-006	1	146,220
McAndrews Plagyround Replacement	Park Development	PD-15-007	1	84,640
Effa Playground Replacement	Park Development	PD-15-009	1	90,230
Running Playgrounds Replacement	Park Development	PD-15-010	1	133,034
Valley View Playfield Playground Replacement	Park Development	PD-15-011	1	243,005
Vanderbie Playground Replacement	Park Development	PD-15-013	1	102,194
Neighborhood Enhancement Park Improvements	Park Development	PD-16-004	1	300,000
BIG Miscellaneous Improvements & Equipment	Park Development	PD-17-001	1	50,000
BIG Electric Zamboni & Battery Replacement	Park Development	PD-17-008	1	118,000
City/School Joint Projects	Park Development	PD-99-062	1	150,000
Northcrest Playground	Park Development	PD-99-064	1	104,310
Miscellaneous Park Improvements & Equipment	Park Development	PKMPIE	1	50,000
Well Rehabilitation	Sewer, Water and Stormwater	SW-01-011	1	90,000
Storm Sewer Maintenance Project	Sewer, Water and Stormwater	SW-06-002	1	572,000
Watermain Asset Renewal/Replacement	Sewer, Water and Stormwater	SW-07-001	1	855,000
NE Penn Drainage Storm Sewer Imp.	Sewer, Water and Stormwater	SW-07-011	1	12,970,000
NPDES/TMDL Projects	Sewer, Water and Stormwater	SW-09-001	1	300,000
Old Cedar Ave. Storm Reconstruction	Sewer, Water and Stormwater	SW-09-002	1	425,000
Water System Fac. Twr/Reservoir Restoration	Sewer, Water and Stormwater	SW-10-001	1	1,400,000
Trk San. Sewer Replc. 18th Ave & Bloomington Ave	Sewer, Water and Stormwater	SW-14-001	1	4,500,000
Lindstrom Ave Lift Station Rehab	Sewer, Water and Stormwater	SW-16-001	1	120,000
Old Cedar Water Main Extension	Sewer, Water and Stormwater	SW-16-002	1	160,000
CSWMP/WPMP Improvements	Sewer, Water and Stormwater	SW-99-003	1	561,000
Sewer Main Asset Renewal/Replacement	Sewer, Water and Stormwater	SW-99-014	1	550,000
24th Ave. Transit Station (MOA Station)	South Loop/Port Authority	SL-07-002	1	500,000
South Loop - Creative Placemaking	South Loop/Port Authority	SL-07-002 SL-15-002	1	300,000
Fire Station 3 Rebuild and/or Relocation	South Loop/Port Authority	SL-15-002 SL-15-006	1	2,000,000
			1	
South Loop Pedestrian Wayfinding	South Loop/Port Authority	SL-16-002	I	75,000

Project Name	Department	Project #	Priority	Project Cost
Killebrew Drive/EOSR Improvements	South Loop/Port Authority	SL-16-008	1	115,000
West Bound Access to I-494 at East Bush Lk Rd.	Surface Transportation	ST-03-008	1	23,000,000
Signal Retiming, Coord & System Mgt	Surface Transportation	ST-11-003	1	1,220,000
PMP ROW Trails Program	Surface Transportation	ST-16-003	1	550,000
Overlay of City Streets	Surface Transportation	ST-99-003	1	3,059,635
PMP-Street Reconstruction	Surface Transportation	ST-99-010	1	7,905,825
Normandale-86th to 94th	Surface Transportation	ST-99-015	1	10,675,000
			Total for: Priority 1	78,782,516
Priority 2				
Westwood Pickleball Courts Expansion	Park Development	PD-99-008	2	195,503
Knox Ave and American Blvd. Transit Improv.	Surface Transportation	ST-07-009	2	250,000
Signal & Traffic Mgt. Improvements	Surface Transportation	ST-13-001	2	500,000
Subdivision Streets (undesignated)	Surface Transportation	ST-99-009	2	100,000
			Total for: Priority 2	1,045,503
Priority 3				
South Loop District Monument Signage	South Loop/Port Authority	SL-10-004	3	200,000
			Total for: Priority 3	200,000
	Total for 2017			80,028,019
2018				
Priority 1				
Nokomis - MN River Regional Trail (86-OSR)	Alternative Transportation	At-14-001	1	118,000
Nokomis - MN River Trail (OSR-Bridge)	Alternative Transportation	AT-16-005	1	320,000
BCA - Schneider Theater A/V and Lighting Upgrade	City Facilities	CF-14-004	1	65,000
Fire Station 2	City Facilities	CF-16-001	1	5,400,000
Dwan Clubhouse Restroom Remodel	City Facilities	CF-16-013	1	200,000
W. Bush Lake Parking Lot Reconstruction & Lighting	Park Development	PD-03-026	1	638,000
Natural Resource Restorations	Park Development	PD-05-003	1	55,000
Tennis/Bball/Pickleball Recons,Recoating & Fencing	Park Development	PD-06-001	1	100,000
Valley View Softball Field #2 Improvements	Park Development	PD-07-010	1	56,275
Parking Lot Lighting Improvements	Park Development	PD-13-008	1	50,000
Running Park Building Replacement	Park Development	PD-15-008	1	990,000
BIG Miscellaneous Improvements & Equipment	Park Development	PD-17-001	1	60,000
BIG Paint Rink #1 Ceiling	Park Development	PD-17-009	1	80,000
BIG Concrete Replacement Rink #1	Park Development	PD-17-010	1	50,000
City/School Joint Projects	Park Development	PD-99-062	1	150,000
Miscellaneous Park Improvements & Equipment	Park Development	PKMPIE	1	50,000
Well Rehabilitation	Sewer, Water and Stormwater	SW-01-011	1	60,000
Storm Sewer Maintenance Project	Sewer, Water and Stormwater	SW-06-002	1	850,000
Watermain Asset Renewal/Replacement	Sewer, Water and Stormwater	SW-07-001	1	735,000
NPDES/TMDL Projects	Sewer, Water and Stormwater	SW-09-001	1	300,000
			1	
CSWMP/WPMP Improvements	Sewer, Water and Stormwater	SW-99-003	1	0
Sewer Main Asset Renewal/Replacement	Sewer, Water and Stormwater	SW-99-014	1	1,450,000
24th Ave. Transit Station (MOA Station)	South Loop/Port Authority	SL-07-002	1	5,000,000
Alpha 5 Demolition	South Loop/Port Authority	SL-14-002	1	400,000
South Loop - Creative Placemaking	South Loop/Port Authority	SL-15-002	1	300,000
17-701 Interstate Diesel Demolition	South Loop/Port Authority	SL-15-004	1	100,000
Fire Station 3 Rebuild and/or Relocation	South Loop/Port Authority	SL-15-006	1	8,000,000
Killebrew Drive/EOSR Improvements	South Loop/Port Authority	SL-16-008	1	635,000
PMP ROW Trails Program	Surface Transportation	ST-16-003	1	100,000
Overlay of City Streets	Surface Transportation	ST-99-003	1	3,151,424
PMP-Street Reconstruction	Surface Transportation	ST-99-010	1	8,208,617

Project Name	Department	Project #	Priority	Project Cost
Normandale-86th to 94th	Surface Transportation	ST-99-015	1	300,000
			Total for: Priority 1	37,972,316
Priority 2				
Bloomington Center for the Arts Storage	Park Development	PD-07-016	2	561,000
82nd St. Watermain - NLD	Sewer, Water and Stormwater	SW-16-010	2	600,000
Trail Heads and Connections	South Loop/Port Authority	SL-07-003	2	275,000
Bridge Maintenance - Auto Club Rd.	Surface Transportation	ST-07-004	2	400,000
Signal & Traffic Mgt. Improvements	Surface Transportation	ST-13-001	2	250,000
Subdivision Streets (undesignated)	Surface Transportation	ST-99-009	2	100,000
			Total for: Priority 2	2,186,000
Priority 3				
Normandale & 84th St. Ped. Improvements	Alternative Transportation	AT-16-007	3	156,000
South Loop District Monument Signage	South Loop/Port Authority	SL-10-004	3	200,000
			Total for: Priority 3	356,000
	Total for 2018			40,514,316
2019				
Priority 1				
Existing 84th Street Ped. Bridge Rehab	Alternative Transportation	AT-16-008	1	350,000
BCA - Schneider Theater Seating Renovation	City Facilities	CF-14-003	1	133,000
Natural Resource Restorations	Park Development	PD-05-003	1	65,000
Moir Picnic Shelter Roof Replacement	Park Development	PD-07-068	1	100,000
Dred Scott Athletic Field Fencing	Park Development	PD-13-003	1	391,000
BIG Miscellaneous Improvements & Equipment	Park Development	PD-17-001	1	50,000
BIG Rink #1 Seating	Park Development	PD-17-003	1	60,000
BIG #3 Cooling Tower	Park Development	PD-17-011	1	60,000
Miscellaneous Park Improvements & Equipment	Park Development	PKMPIE	1	65,000
Well Rehabilitation	Sewer, Water and Stormwater	SW-01-011	1	470,000
Storm Sewer Maintenance Project	Sewer, Water and Stormwater	SW-06-002	1	606,000
Watermain Asset Renewal/Replacement	Sewer, Water and Stormwater	SW-07-001	1	800,000
NPDES/TMDL Projects	Sewer, Water and Stormwater	SW-09-001	1	300,000
CSWMP/WPMP Improvements	Sewer, Water and Stormwater	SW-99-003	1	596,000
Sewer Main Asset Renewal/Replacement	Sewer, Water and Stormwater	SW-99-014	1	800,000
24th Ave. Transit Station (MOA Station)	South Loop/Port Authority	SL-07-002	1	500,000
South Loop - Creative Placemaking	South Loop/Port Authority	SL-15-002	1	300,000
17-701 Interstate Diesel Demolition	South Loop/Port Authority	SL-15-004	1	900,000
Fire Station 3 Rebuild and/or Relocation	South Loop/Port Authority	SL-15-006	1	2,000,000
Additional Intersection Signal Improvements	South Loop/Port Authority	SL-16-009	1	75,600
PMP ROW Trails Program	Surface Transportation	ST-16-003	1	3,606,000
Overlay of City Streets	Surface Transportation	ST-99-003	1	4,173,386
PMP-Street Reconstruction	Surface Transportation	ST-99-010	1	8,526,549
			Total for: Priority 1	24,927,535
Priority 2				
Community Center	City Facilities	CF-07-001	2	70,896,546
Electronic Reader Board Sign	Park Development	PD-13-002	2	100,000
Signal & Traffic Mgt. Improvements	Surface Transportation	ST-13-001	2	100,000
Subdivision Streets (undesignated)	Surface Transportation	ST-99-009	2	100,000
			Total for: Priority 2	71,196,546
Priority 3				. , .
East Bloomington Freeway Sidewalk (106th - 99th)	Alternative Transportation	AT-15-001	3	660,000

Project Name	Department	Project #	Priority	Project Cost
South Loop District Monument Signage	South Loop/Port Authority	SL-10-004	3	300,000
Interchange Impt. I494 & I35W (NB35W - WB494)	Surface Transportation	ST-03-003	3	1,000,000
			Total for: Priority 3	1,960,000
	Total for 2019			98,084,081
2020				
Priority 1				
BCA Flyloft Art Renovation	City Facilities	CF-09-004	1	122,000
Fire Station 4	City Facilities	CF-16-002	1	5,400,000
BCA - Soft Goods	City Facilities	CF-17-001	1	122,000
Natural Resource Restorations	Park Development	PD-05-003	1	65,000
Dred Scott Concessions/Rest Rms Bldg. Replac.	Park Development	PD-13-005	1	850,000
BIG Electric Zamboni & Battery Replacement	Park Development	PD-17-008	1	135,000
BIG Rink #1 Cooling Tower	Park Development	PD-17-012	1	60,000
Normandale Lake Maintenance Bldg. Reconsctruction	Park Development	PD-99-001	1	560,000
City/School Joint Projects	Park Development	PD-99-062	1	150,000
Miscellaneous Park Improvements & Equipment	Park Development	PKMPIE	1	65,000
Well Rehabilitation	Sewer, Water and Stormwater	SW-01-011	1	70,000
Storm Sewer Maintenance Project	Sewer, Water and Stormwater	SW-06-002	1	625,000
Watermain Asset Renewal/Replacement	Sewer, Water and Stormwater	SW-07-001	1	800,000
NPDES/TMDL Projects	Sewer, Water and Stormwater	SW-09-001	1	300,000
Water System Fac. Twr/Reservoir Restoration	Sewer, Water and Stormwater	SW-10-001	1	1,500,000
CSWMP/WPMP Improvements	Sewer, Water and Stormwater	SW-99-003	1	613,000
Sewer Main Asset Renewal/Replacement	Sewer, Water and Stormwater	SW-99-014	1	800,000
South Loop - Creative Placemaking	South Loop/Port Authority	SL-15-002	1	300,000
24th Avenue Corridor	South Loop/Port Authority	SL-16-005	1	4,750,000
I-494/24th Avenue (dual right turn)	South Loop/Port Authority	SL-16-006	1	500,000
Additional Intersection Signal Improvements	South Loop/Port Authority Surface Transportation	SL-16-009	1	75,600
PMP ROW Trails Program	1	ST-16-003	1	941,000
Overlay of City Streets PMP-Street Reconstruction	Surface Transportation Surface Transportation	ST-99-003 ST-99-010	1	4,298,588
PMP-Street Reconstruction	Surface Transportation	51-99-010		8,860,375
			Total for: Priority 1	31,962,563
Priority 2 BCA - Patio Accessibliity Enhancements	City Facilities	CF-15-001	2	50,000
MN River DNR State Trail Connections/Improv.	Park Development	PD-15-012	2	185,000
Luxumbourg Watermain Connection	Sewer, Water and Stormwater	SW-16-011	2	85,000
84th San. Sewer between EBLR & Normandale Condos	Sewer, Water and Stormwater	SW-16-012	2	1,400,000
Subdivision Streets (undesignated)	Surface Transportation	ST-99-009	2	100,000
			Total for: Priority 2	1,820,000
Priority 3				
New Equipment Maintenance Garage	City Facilities	CF-16-005	3	12,000,000
35W Bridge Over Minnesota River	Surface Transportation	ST-14-001	3	1,000,000
			Total for: Priority 3	13,000,000
	Total for 2020			46,782,563
2021				
Priority 1				
Natural Resource Restorations	Park Development	PD-05-003	1	65,000
Tennis/Bball/Pickleball Recons,Recoating & Fencing	Park Development	PD-06-001	1	160,000
BIG Miscellaneous Improvements & Equipment	Park Development	PD-17-001	1	60,000

Project Name	Department	Project #	Priority	Project Cost
BIG Electric Zamboni & Battery Replacement	Park Development	PD-17-008	1	135,000
Countryside Playground Replacement	Park Development	PD-17-013	1	110,000
River Ridge Playground Replacement	Park Development	PD-17-014	1	100,000
Tarnhill Playground Replacement	Park Development	PD-17-015	1	100,000
Sunrise Playground Replacement	Park Development	PD-17-016	1	130,000
West Bush Lake #1 Playground Replacement	Park Development	PD-17-017	1	90,000
City/School Joint Projects	Park Development	PD-99-062	1	150,000
Miscellaneous Park Improvements & Equipment	Park Development	PKMPIE	1	65,000
Well Rehabilitation	Sewer, Water and Stormwater	SW-01-011	1	75,000
Storm Sewer Maintenance Project	Sewer, Water and Stormwater	SW-06-002	1	643,000
Watermain Asset Renewal/Replacement	Sewer, Water and Stormwater	SW-07-001	1	800,000
NPDES/TMDL Projects	Sewer, Water and Stormwater	SW-09-001	1	300,000
CSWMP/WPMP Improvements	Sewer, Water and Stormwater	SW-99-003	1	632,000
Meter Change Program	Sewer, Water and Stormwater	SW-99-011	1	1,000,000
South Loop - Creative Placemaking	South Loop/Port Authority	SL-15-002	1	300,000
PMP ROW Trails Program	Surface Transportation	ST-16-003	1	1,351,000
Overlay of City Streets	Surface Transportation	ST-99-003	1	4,919,495
PMP-Street Reconstruction	Surface Transportation	ST-99-010	1	9,210,895
			Total for: Priority 1	20,396,390
Priority 2				
84th San. Sewer b/t Norman Center Dr & Stanley Rd	Sewer, Water and Stormwater	SW-16-013	2	1,800,000
American Blvd at International Dr & Metro Dr East	South Loop/Port Authority	SL-16-011	2	1,350,000
Subdivision Streets (undesignated)	Surface Transportation	ST-99-009	2	100,000
			Total for: Priority 2	3,250,000
Priority 3				
East Bush Lake Rd. Multi-Modal Connection	Alternative Transportation	AT-16-009	3	1,000,000
			Total for: Priority 3	1,000,000
	Total for 2021			24,646,390
GRAND TOTAL				290,055,369

City of Bloomington, MN 5-Year CIP 2017 thru 2021

FUNDING SOURCE SUMMARY

Source	2017	2018	2019	2020	2021	Total
4110 Infrastructure Replacement	3,059,635	3,151,424	4,173,386	4,298,588	4,919,495	19,602,528
4130 State Aid- Local	720,000	509,000	100,000	1,000,000		2,329,000
4130 State Aid-Local	905,000	250,000	1,000,000			2,155,000
4200 Capital & Strategic Priorities	412,000					412,000
4300 South Loop Development	9,328,000	14,980,000	4,075,600	5,625,600	1,650,000	35,659,200
4400 Park Development	563,559	370,275	65,000	390,000	205,000	1,593,834
6400 Golf Courses		200,000				200,000
6450 Ice Garden	168,000	190,000	170,000	195,000	195,000	918,000
6500 Art Center	100,000	626,000	133,000	294,000		1,153,000
6550 Aquatics	60,000					60,000
7600 Information Systems	161,000					161,000
7700 Facilites & Park Maintenance	162,000					162,000
Bonds Enterprise GO	12,400,000					12,400,000
Charter Bonds	1,465,000	1,065,000	656,000	850,000	690,000	4,726,000
CIP Bonds		5,400,000		17,400,000		22,800,000
City Participation	250,000					250,000
Federal Grant			2,804,000			2,804,000
Federal Grants & Funds	14,740,000	250,000	525,826	560,000		16,075,826
Franchise Fee	550,000	100,000	802,000	941,000	1,351,000	3,744,000
Hennepin County	10,000,000					10,000,000
Local Funds			26,030,720			26,030,720
Local Government Funds & Grants	75,000	75,000		75,000	75,000	300,000
PIR Bonds & Assessments	6,155,825	6,458,617	6,776,549	7,110,375	7,460,895	33,962,261
State & Met Council Grants & Funds		638,000				638,000
State (TED) Grant	8,000,000					8,000,000
State Gas Tax	2,300,000	250,000				2,550,000
Storm Sewer Utility	1,970,000					1,970,000
Tax Abatement		756,000	350,000	1,485,000	2,800,000	5,391,000
Unspecified Bonds			45,000,000			45,000,000
Utilities	6,483,000	5,245,000	5,422,000	6,558,000	5,300,000	29,008,000
GRAND TOTAL	80,028,019	40,514,316	98,084,081	46,782,563	24,646,390	290,055,369

City of Bloomington, MN 5-Year CIP

2017 thru 2021

PROJECTS BY DEPARTMENT

Department	Project#	Priority	2017	2018	2019	2020	2021	Total
Alternative Transportation	1							
Nokomis - MN River Regional Trail (86-OSR)	At-14-001	1		118,000				118,000
East Bloomington Freeway Sidewalk (106th - 99th)	AT-15-001	3		-,	660,000			660,000
Nokomis - MN River Trail (OSR-Bridge)	AT-16-005	1	1,200,000	320,000				1,520,000
Old Cedar Ave Trailhead	AT-16-006	1	2,820,000	,				2,820,000
Normandale & 84th St. Ped. Improvements	AT-16-007	3		156,000				156,000
Existing 84th Street Ped. Bridge Rehab	AT-16-008	1			350,000			350,000
East Bush Lake Rd. Multi-Modal Connection	AT-16-009	3					1,000,000	1,000,000
Alternative Transportation Total	l	_	4,020,000	594,000	1,010,000		1,000,000	6,624,000
City Facilities								
Community Center	CF-07-001	2			70,896,546			70,896,546
BCA Flyloft Art Renovation	CF-09-004	1				122,000		122,000
BCA - Black Box and Lobby Seating	CF-14-001	1	50,000					50,000
BCA - Replace Electronic Reader Board Sign	CF-14-002	1	50,000					50,000
BCA - Schneider Theater Seating Renovation	CF-14-003	1			133,000			133,000
BCA - Schneider Theater A/V and Lighting Upgrade	CF-14-004	1		65,000				65,000
BCA - Patio Accessibliity Enhancements	CF-15-001	2				50,000		50,000
Fire Station 2	CF-16-001	1		5,400,000				5,400,000
Fire Station 4	CF-16-002	1				5,400,000		5,400,000
New Equipment Maintenance Garage	CF-16-005	3				12,000,000		12,000,000
Dwan Clubhouse Restroom Remodel	CF-16-013	1		200,000				200,000
Information Systems Remodel	CF-16-021	1	73,000					73,000
Police Detention and Civic Plaza	CF-16-022	1	250,000					250,000
BCA - Soft Goods	CF-17-001	1				122,000		122,000
City Facilities Total	l		423,000	5,665,000	71,029,546	17,694,000		94,811,546
Park Development								
Brye Playground Replacement	PD-03-022	1	90,230					90,230
W. Bush Lake Parking Lot Reconstruction & Lighting	PD-03-026	1		638,000				638,000
Natural Resource Restorations	PD-05-003	1	50,000	55,000	65,000	65,000	65,000	300,000
Tennis/Bball/Pickleball Recons,Recoating & Fencing	PD-06-001	1	141,170	100,000			160,000	401,170
Valley View Softball Field #2 Improvements	PD-07-010	1		56,275				56,275
Bloomington Center for the Arts Storage	PD-07-016	2		561,000				561,000
Moir Picnic Shelter Roof Replacement	PD-07-068	1			100,000			100,000
Rhode Island Playground Replacement	PD-07-093	1	90,230					90,230
Bleachers Replacement	PD-09-002	1	75,000					75,000
Electronic Reader Board Sign	PD-13-002	2			100,000			100,000
Dred Scott Athletic Field Fencing	PD-13-003	1			391,000			391,000
Dred Scott Concessions/Rest Rms Bldg. Replac.	PD-13-005	1				850,000		850,000
Parking Lot Lighting Improvements	PD-13-008	1	163,774	50,000				213,774
Bush Lake Beach Playground Replacement	PD-15-001	1	61,595					61,595
Columbus Playground Replacement	PD-15-003	1	90,230					90,230
		4						102,194
Dred Scott Playground Replacement	PD-15-005	1	102,194					102,134

Department	Project#	Priority	2017	2018	2019	2020	2021	Total
McAndrews Plagyround Replacement	PD-15-007	1	84,640					84,640
Running Park Building Replacement	PD-15-008	1		990,000				990,000
Effa Playground Replacement	PD-15-009	1	90,230					90,230
Running Playgrounds Replacement	PD-15-010	1	133,034					133,034
Valley View Playfield Playground Replacement	PD-15-011	1	243,005					243,005
MN River DNR State Trail Connections/Improv.	PD-15-012	2				185,000		185,000
Vanderbie Playground Replacement	PD-15-013	1	102,194					102,194
Neighborhood Enhancement Park Improvements	PD-16-004	1	300,000					300,000
BIG Miscellaneous Improvements & Equipment	PD-17-001	1	50,000	60,000	50,000		60,000	220,000
BIG Rink #1 Seating	PD-17-003	1			60,000			60,000
BIG Electric Zamboni & Battery Replacement	PD-17-008	1	118,000			135,000	135,000	388,000
BIG Paint Rink #1 Ceiling	PD-17-009	1		80,000				80,000
BIG Concrete Replacement Rink #1	PD-17-010	1		50,000				50,000
BIG #3 Cooling Tower	PD-17-011	1			60,000			60,000
BIG Rink #1 Cooling Tower	PD-17-012	1				60,000		60,000
Countryside Playground Replacement	PD-17-013	1					110,000	110,000
River Ridge Playground Replacement	PD-17-014	1					100,000	100,000
Tarnhill Playground Replacement	PD-17-015	1					100,000	100,000
Sunrise Playground Replacement	PD-17-016	1					130,000	130,000
West Bush Lake #1 Playground Replacement	PD-17-017	1					90,000	90,000
Normandale Lake Maintenance Bldg. Reconsctruction	PD-99-001	1				560,000	,	560,000
Westwood Pickleball Courts Expansion	PD-99-008	2	195,503			000,000		195,503
City/School Joint Projects	PD-99-062	1	150,000	150,000		150,000	150,000	600,000
Northcrest Playground	PD-99-064	1	104,310	100,000		100,000	100,000	104,310
Miscellaneous Park Improvements & Equipment	PKMPIE	1	50,000	50,000	65,000	65,000	65,000	295,000
Park Development Total		-	2,631,559	2,840,275	891,000	2,070,000	1,165,000	9,597,834
		_						
Sewer, Water and Stormwater								
Well Rehabilitation	SW-01-011	1	90,000	60,000	470,000	70,000	75,000	765,000
Storm Sewer Maintenance Project	SW-06-002	1	572,000	850,000	606,000	625,000	643,000	3,296,000
Watermain Asset Renewal/Replacement	SW-07-001	1	855,000	735,000	800,000	800,000	800,000	3,990,000
NE Penn Drainage Storm Sewer Imp.	SW-07-011	1	12,970,000					12,970,000
NPDES/TMDL Projects	SW-09-001	1	300,000	300,000	300,000	300,000	300,000	1,500,000
Old Cedar Ave. Storm Reconstruction	SW-09-002	1	425,000					425,000
Water System Fac. Twr/Reservoir Restoration	SW-10-001	1	1,400,000			1,500,000		2,900,000
Trk San. Sewer Replc. 18th Ave & Bloomington Ave	SW-14-001	1	4,500,000					4,500,000
Lindstrom Ave Lift Station Rehab	SW-16-001	1	120,000					120,000
Old Cedar Water Main Extension	SW-16-002	1	160,000					160,000
82nd St. Watermain - NLD	SW-16-010	2		600,000				600,000
Luxumbourg Watermain Connection	SW-16-011	2				85,000		85,000
84th San. Sewer between EBLR & Normandale Condos	SW-16-012	2				1,400,000		1,400,000
84th San. Sewer b/t Norman Center Dr & Stanley Rd	SW-16-013	2					1,800,000	1,800,000
CSWMP/WPMP Improvements	SW-99-003	1	561,000	0	596,000	613,000	632,000	2,402,000
Meter Change Program	SW-99-011	1					1,000,000	1,000,000
Sewer Main Asset Renewal/Replacement	SW-99-014	1	550,000	1,450,000	800,000	800,000		3,600,000
Sewer, Water and Stormwater Total			22,503,000	3,995,000	3,572,000	6,193,000	5,250,000	41,513,000
South Loop/Port Authority	1							
24th Ave. Transit Station (MOA Station)	SL-07-002	1	500,000	5,000,000	500,000			6,000,000
Trail Heads and Connections	SL-07-003	2		275,000				275,000
South Loop District Monument Signage	SL-10-004	3	200,000	200,000	300,000			700,000
Alpha 5 Demolition	SL-14-002	1		400,000				400,000
South Loop - Creative Placemaking	SL-15-002	1	300,000	300,000	300,000	300,000	300,000	1,500,000
17-701 Interstate Diesel Demolition	SL-15-004	1	,	100,000	900,000	,		1,000,000
Fire Station 3 Rebuild and/or Relocation	SL-15-006	1	2,000,000	8,000,000	2,000,000			12,000,000

Department	Project#	Priority	2017	2018	2019	2020	2021	Total
South Loop Pedestrian Wayfinding	SL-16-002	1	75,000					75,000
24th Avenue Corridor	SL-16-005	1				4,750,000		4,750,000
I-494/24th Avenue (dual right turn)	SL-16-006	1				500,000		500,000
Killebrew Drive/EOSR Improvements	SL-16-008	1	115,000	635,000				750,000
Additional Intersection Signal Improvements	SL-16-009	1			75,600	75,600		151,200
American Blvd at International Dr & Metro Dr East	SL-16-011	2					1,350,000	1,350,000
South Loop/Port Authority Tota	1	_	3,190,000	14,910,000	4,075,600	5,625,600	1,650,000	29,451,200
Surface Transportation								
Interchange Impt. I494 & I35W (NB35W - WB494)	ST-03-003	3			1,000,000			1,000,000
West Bound Access to I-494 at East Bush Lk Rd.	ST-03-008	1	23,000,000					23,000,000
Bridge Maintenance - Auto Club Rd.	ST-07-004	2		400,000				400,000
Knox Ave and American Blvd. Transit Improv.	ST-07-009	2	250,000					250,000
Signal Retiming, Coord & System Mgt	ST-11-003	1	1,220,000					1,220,000
Signal & Traffic Mgt. Improvements	ST-13-001	2	500,000	250,000	100,000			850,000
35W Bridge Over Minnesota River	ST-14-001	3				1,000,000		1,000,000
PMP ROW Trails Program	ST-16-003	1	550,000	100,000	3,606,000	941,000	1,351,000	6,548,000
Overlay of City Streets	ST-99-003	1	3,059,635	3,151,424	4,173,386	4,298,588	4,919,495	19,602,528
Subdivision Streets (undesignated)	ST-99-009	2	100,000	100,000	100,000	100,000	100,000	500,000
PMP-Street Reconstruction	ST-99-010	1	7,905,825	8,208,617	8,526,549	8,860,375	9,210,895	42,712,261
Normandale-86th to 94th	ST-99-015	1	10,675,000	300,000				10,975,000
Surface Transportation Tota	1	_	47,260,460	12,510,041	17,505,935	15,199,963	15,581,390	108,057,789
GRAND TOTAL			80,028,019	40,514,316	98,084,081	46,782,563	24,646,390	290,055,369

City of Bloomington, MN 5-Year CIP

2017 thru 2021

PROJECTS BY FUNDING SOURCE

Source	Project#	Priority	2017	2018	2019	2020	2021	Total
4110 Infrastructure Replacement								
Overlay of City Streets	ST-99-003	1	3,059,635	3,151,424	4,173,386	4,298,588	4,919,495	19,602,528
4110 Infrastructure Replacement Tota	1		3,059,635	3,151,424	4,173,386	4,298,588	4,919,495	19,602,528
4130 State Aid- Local								
Nokomis - MN River Regional Trail (86-OSR)	At-14-001	1		59,000				59,000
Bridge Maintenance - Auto Club Rd.	ST-07-004	2		200,000				200,000
Signal Retiming, Coord & System Mgt	ST-11-003	1	220,000					220,000
Signal & Traffic Mgt. Improvements	ST-13-001	2	500,000	250,000	100,000			850,000
35W Bridge Over Minnesota River	ST-14-001	3				1,000,000		1,000,000
4130 State Aid- Local Total	1		720,000	509,000	100,000	1,000,000		2,329,000
4130 State Aid-Local								
Interchange Impt. 1494 & 135W (NB35W - WB494)	ST-03-003	3			1,000,000			1,000,000
Normandale-86th to 94th	ST-99-015		905,000	250,000	.,,.			1,155,000
4130 State Aid-Local Tota	1		905,000	250,000	1,000,000			2,155,000
4200 Capital & Strategic Priorities								
Old Cedar Ave Trailhead	AT-16-006	5 1	112,000					112,000
Neighborhood Enhancement Park Improvements	PD-16-004	4 1	300,000					300,000
4200 Capital & Strategic Priorities Tota	1		412,000					412,000
4300 South Loop Development								
Nokomis - MN River Trail (OSR-Bridge)	AT-16-005	5 1	500,000	70,000				570,000
Old Cedar Ave Trailhead	AT-16-006	1	2,138,000					2,138,000
24th Ave. Transit Station (MOA Station)	SL-07-002	1		5,000,000	500,000			5,500,000
24th Ave. Transit Station (MOA Station)	SL-07-002	1	500,000					500,000
Trail Heads and Connections	SL-07-003	2		275,000				275,000
South Loop District Monument Signage	SL-10-004	3	200,000	200,000	300,000			700,000
Alpha 5 Demolition	SL-14-002	1		400,000				400,000
South Loop - Creative Placemaking	SL-15-002	1	300,000	300,000	300,000	300,000	300,000	1,500,000
17-701 Interstate Diesel Demolition	SL-15-004	1		100,000	900,000			1,000,000
Fire Station 3 Rebuild and/or Relocation	SL-15-006	1	2,000,000	8,000,000	2,000,000			12,000,000
South Loop Pedestrian Wayfinding	SL-16-002	1	75,000					75,000
24th Avenue Corridor	SL-16-005	1				4,750,000		4,750,000
I-494/24th Avenue (dual right turn)	SL-16-006	1				500,000		500,000
Killebrew Drive/EOSR Improvements	SL-16-008	1	115,000	635,000				750,000
Additional Intersection Signal Improvements	SL-16-009	1			75,600	75,600		151,200
American Blvd at International Dr & Metro Dr East	SL-16-011	2					1,350,000	1,350,000

Source	Project# Prio	rity	2017	2018	2019	2020	2021	Total
Trk San. Sewer Replc. 18th Ave & Bloomington Ave	SW-14-001	1	3,500,000					3,500,000
4300 South Loop Development Tota	1		9,328,000	14,980,000	4,075,600	5,625,600	1,650,000	35,659,200
4400 Park Development								
Nokomis - MN River Regional Trail (86-OSR)	At-14-001	1		59,000				59,000
Natural Resource Restorations	PD-05-003	1	50,000	55,000			65,000	170,000
Natural Resource Restorations	PD-05-003	1				65,000		65,000
Tennis/Bball/Pickleball Recons,Recoating & Fencing	PD-06-001	1		100,000				100,000
Valley View Softball Field #2 Improvements	PD-07-010	1		56,275				56,275
Bleachers Replacement	PD-09-002	1	75,000					75,000
Parking Lot Lighting Improvements	PD-13-008	1		50,000				50,000
Bush Lake Beach Playground Replacement	PD-15-001	1	1,595					1,595
Columbus Playground Replacement	PD-15-003	1	90,230					90,230
Effa Playground Replacement	PD-15-009	1	90,230					90,230
MN River DNR State Trail Connections/Improv.	PD-15-012	2				185,000		185,000
Vanderbie Playground Replacement	PD-15-013	1	102,194					102,194
City/School Joint Projects	PD-99-062	1				75,000	75,000	150,000
Northcrest Playground	PD-99-064	1	104,310					104,310
Miscellaneous Park Improvements & Equipment	PKMPIE	1	50,000	50,000	65,000	65,000	65,000	295,000
4400 Park Development Tota	1	-	563,559	370,275	65,000	390,000	205,000	1,593,834
6400 Golf Courses								
Dwan Clubhouse Restroom Remodel	CF-16-013	1		200,000				200,000
6400 Golf Courses Tota	1	-		200,000				200,000
		-						
6450 Ice Garden								
BIG Miscellaneous Improvements & Equipment	PD-17-001	1	50,000	60,000	50,000		60,000	220,000
BIG Rink #1 Seating	PD-17-003	1			60,000			60,000
BIG Electric Zamboni & Battery Replacement	PD-17-008	1	118,000			135,000	135,000	388,000
BIG Paint Rink #1 Ceiling	PD-17-009	1		80,000				80,000
BIG Concrete Replacement Rink #1	PD-17-010	1		50,000				50,000
BIG #3 Cooling Tower	PD-17-011	1			60,000			60,000
BIG Rink #1 Cooling Tower	PD-17-012	1				60,000		60,000
6450 Ice Garden Tota	1	-	168,000	190,000	170,000	195,000	195,000	918,000
6500 Art Center								
BCA Flyloft Art Renovation	CF-09-004	1				122,000		122,000
BCA - Black Box and Lobby Seating	CF-14-001	1	50,000			,000		50,000
BCA - Replace Electronic Reader Board Sign	CF-14-002	1	50,000					50,000
BCA - Schneider Theater Seating Renovation	CF-14-003	1	,		133,000			133,000
BCA - Schneider Theater A/V and Lighting Upgrade	CF-14-004	1		65,000	,•••			65,000
BCA - Patio Accessibliity Enhancements	CF-15-001	2				50,000		50,000
BCA - Soft Goods	CF-17-001	1				122,000		122,000
Bloomington Center for the Arts Storage	PD-07-016	2		561,000		,		561,000
6500 Art Center Tota	1		100,000	626,000	133,000	294,000		1,153,000
6550 Aquatics								
		4	co ooo					00.000
Bush Lake Beach Playground Replacement	PD-15-001	1	60,000					60,000

Source	Project# Pri	iority	2017	2018	2019	2020	2021	Total
6550 Aquatics Tota	l		60,000					60,000
7600 Information Systems								
Information Systems Remodel	CF-16-021	1	61,000					61,000
Police Detention and Civic Plaza	CF-16-021	1	100,000					100,000
7600 Information Systems Total			161,000					161,000
7000 mornation systems rota	L							
7700 Facilites & Park Maintenance								
Information Systems Remodel	CF-16-021	1	12,000					12,000
Police Detention and Civic Plaza	CF-16-022	1	150,000					150,000
7700 Facilites & Park Maintenance Tota	l		162,000					162,000
Bonds Enterprise GO								
		4	44,000,000					44 000 000
NE Penn Drainage Storm Sewer Imp. Water System Fac. Twr/Reservoir Restoration	SW-07-011 SW-10-001	1	11,000,000 1,400,000					11,000,000 1,400,000
Bonds Enterprise GO Tota			12,400,000					12,400,000
bonus Enterprise GO Tota	L		12,400,000					12,400,000
Charter Bonds								
Brye Playground Replacement	PD-03-022	1	90,230					90,230
Natural Resource Restorations	PD-05-003	1			65,000			65,000
Tennis/Bball/Pickleball Recons,Recoating & Fencing	PD-06-001	1	141,170				160,000	301,170
Moir Picnic Shelter Roof Replacement	PD-07-068	1			100,000			100,000
Rhode Island Playground Replacement	PD-07-093	1	90,230					90,230
Electronic Reader Board Sign	PD-13-002	2			100,000			100,000
Dred Scott Athletic Field Fencing	PD-13-003	1			391,000			391,000
Dred Scott Concessions/Rest Rms Bldg. Replac.	PD-13-005	1				850,000		850,000
Parking Lot Lighting Improvements	PD-13-008	1	163,774					163,774
Dred Scott Playground Replacement	PD-15-005	1	102,194					102,194
Kelly Playground Replacement	PD-15-006	1	146,220					146,220
McAndrews Plagyround Replacement	PD-15-007	1	84,640					84,640
Running Park Building Replacement	PD-15-008	1		990,000				990,000
Running Playgrounds Replacement	PD-15-010	1	133,034					133,034
Valley View Playfield Playground Replacement	PD-15-011	1	243,005					243,005
Countryside Playground Replacement	PD-17-013	1					110,000	110,000
River Ridge Playground Replacement	PD-17-014	1					100,000	100,000
Tarnhill Playground Replacement	PD-17-015	1					100,000	100,000
Sunrise Playground Replacement	PD-17-016	1					130,000	130,000
West Bush Lake #1 Playground Replacement	PD-17-017	1	105 500				90,000	90,000
Westwood Pickleball Courts Expansion City/School Joint Projects	PD-99-008 PD-99-062	2 1	195,503 75,000	75,000				195,503 150,000
Charter Bonds Tota			1,465,000	1,065,000	656,000	850,000	690,000	4,726,000
CIP Bonds	_							
	CF-16-001	1		5 400 000				5 400 000
Fire Station 2 Fire Station 4	CF-16-001 CF-16-002	1		5,400,000		5,400,000		5,400,000 5,400,000
New Equipment Maintenance Garage	CF-16-002 CF-16-005	3				5,400,000 12,000,000		5,400,000 12,000,000
New Equipment maintenance Garage	01-10-000	3				12,000,000		12,000,00

Source	Project#	Priority	2017	2018	2019	2020	2021	Total
CIP Bonds Tota	I			5,400,000		17,400,000		22,800,000
City Participation								
Knox Ave and American Blvd. Transit Improv.	ST-07-00	9 2	250,000					250,000
City Participation Tota	I		250,000					250,000
Federal Grant								
PMP ROW Trails Program	ST-16-00	3 1			2,804,000			2,804,000
Federal Grant Tota	I				2,804,000			2,804,000
Federal Grants & Funds								
East Bloomington Freeway Sidewalk (106th - 99th) Nokomis - MN River Trail (OSR-Bridge) Old Cedar Ave Trailhead Normandale Lake Maintenance Bldg. Reconsctruction Nest Bound Access to I-494 at East Bush Lk Rd. Signal Retiming, Coord & System Mgt Normandale-86th to 94th	AT-15-00 AT-16-00 AT-16-00 PD-99-00 ST-03-00 ST-11-00 ST-99-01	5 1 6 1 1 1 8 1 3 1	700,000 570,000 7,000,000 800,000 5,670,000	250,000	525,826	560,000		525,826 950,000 570,000 560,000 7,000,000 800,000 5,670,000
Federal Grants & Funds Tota	l		14,740,000	250,000	525,826	560,000		16,075,826
Franchise Fee								
PMP ROW Trails Program	ST-16-00	3 1	550,000	100,000	802,000	941,000	1,351,000	3,744,000
Franchise Fee Tota	I		550,000	100,000	802,000	941,000	1,351,000	3,744,000
Hennepin County								
Nest Bound Access to I-494 at East Bush Lk Rd. Normandale-86th to 94th	ST-03-00 ST-99-01		8,000,000 2,000,000					8,000,000 2,000,000
Hennepin County Tota	I		10,000,000					10,000,000
Local Funds								
East Bloomington Freeway Sidewalk (106th - 99th) Community Center	AT-15-00 CF-07-00				134,174 25,896,546			134,174 25,896,546
Local Funds Tota	l				26,030,720			26,030,720
Local Government Funds & Grants								
City/School Joint Projects	PD-99-06	2 1	75,000	75,000		75,000	75,000	300,000
Local Government Funds & Grants Tota	I		75,000	75,000		75,000	75,000	300,000
PIR Bonds & Assessments								
Subdivision Streets (undesignated) PMP-Street Reconstruction	ST-99-00 ST-99-01		100,000 6,055,825	100,000 6,358,617	100,000 6,676,549	100,000 7,010,375	100,000 7,360,895	500,000 33,462,261
PIR Bonds & Assessments Total	l		6,155,825	6,458,617	6,776,549	7,110,375	7,460,895	33,962,261

Source	Project#	Priority	2017	2018	2019	2020	2021	Total
State & Met Council Grants & Funds	5							
W. Bush Lake Parking Lot Reconstruction & Lighting	PD-03-026	6 1		638,000				638,000
State & Met Council Grants & Funds Tota				638,000				638,000
State (TED) Grant								
West Bound Access to I-494 at East Bush Lk Rd.	ST-03-008	1	8,000,000					8,000,000
State (TED) Grant Total	l		8,000,000					8,000,000
State Gas Tax								
Bridge Maintenance - Auto Club Rd.	ST-07-004	2		200,000				200,000
Signal Retiming, Coord & System Mgt	ST-11-003	1	200,000					200,000
Normandale-86th to 94th	ST-99-015	i 1	2,100,000	50,000				2,150,000
State Gas Tax Total	l		2,300,000	250,000				2,550,000
Storm Sewer Utility								
NE Penn Drainage Storm Sewer Imp.	SW-07-01	1 1	1,970,000					1,970,000
Storm Sewer Utility Tota	l		1,970,000					1,970,000
Tax Abatement								
Normandale & 84th St. Ped. Improvements	AT-16-007	, 3		156,000				156,000
Existing 84th Street Ped. Bridge Rehab	AT-16-008	1			350,000			350,000
East Bush Lake Rd. Multi-Modal Connection	AT-16-009	3					1,000,000	1,000,000
82nd St. Watermain - NLD	SW-16-01			600,000				600,000
Luxumbourg Watermain Connection	SW-16-01					85,000		85,000
84th San. Sewer between EBLR & Normandale Condo						1,400,000	1 000 000	1,400,000
84th San. Sewer b/t Norman Center Dr & Stanley Rd Tax Abatement Tota	SW-16-01:	3 2		756,000	350,000	1,485,000	1,800,000 2,800,000	1,800,000 5,391,000
Tax Adatement Tota	L			100,000		1,403,000	2,000,000	5,551,000
Unspecified Bonds								
Community Center	CF-07-001	2			45,000,000			45,000,000
Unspecified Bonds Tota	l				45,000,000			45,000,000
Utilities								
PMP-Street Reconstruction	ST-99-010	9 1	1,850,000	1,850,000	1,850,000	1,850,000	1,850,000	9,250,000
Well Rehabilitation	SW-01-01	1 1	90,000	60,000	470,000	70,000	75,000	765,000
Storm Sewer Maintenance Project	SW-06-002	2 1	572,000	850,000	606,000	625,000	643,000	3,296,000
Watermain Asset Renewal/Replacement	SW-07-00	1 1	855,000	735,000	800,000	800,000	800,000	3,990,000
NPDES/TMDL Projects	SW-09-00		300,000	300,000	300,000	300,000	300,000	1,500,000
Old Cedar Ave. Storm Reconstruction	SW-09-002		425,000					425,000
Water System Fac. Twr/Reservoir Restoration	SW-10-00					1,500,000		1,500,000
Trk San. Sewer Replc. 18th Ave & Bloomington Ave	SW-14-00		1,000,000					1,000,000
Lindstrom Ave Lift Station Rehab	SW-16-00		120,000					120,000
Old Cedar Water Main Extension	SW-16-002		160,000	•	500.000	040.000		160,000
CSWMP/WPMP Improvements	SW-99-003		561,000	0	596,000	613,000	632,000	2,402,000
Meter Change Program	SW-99-01	1 1					1,000,000	1,000,000

Source	Project# Prior	rity	2017	2018	2019	2020	2021	Total
Sewer Main Asset Renewal/Replacement	SW-99-014	1	550,000	1,450,000	800,000	800,000		3,600,000
Utilities Tot	al		6,483,000	5,245,000	5,422,000	6,558,000	5,300,000	29,008,000
GRAND TOTA	L		80,028,019	40,514,316	98,084,081	46,782,563	24,646,390	290,055,369

City of Bloomington, MN 5-Year CIP

FUTURE PROJECTS

(2022 and beyond)

Project Name	Department	Project #	Priority	Project Cost
Alternative Transportation				
86th Street On-Road Bicycle Route	Alternative Transportation	AT-11-002	3	1,754,000
84th Street Pedestrian Bridge Replacement	Alternative Transportation	AT-12-004	1	2,600,000
Xerxes Avenue Corridor Bikeway	Alternative Transportation	AT-15-003	3	400,000
35W Parallel Route Bikeway	Alternative Transportation	AT-15-004	3	700,000
Portland Avenue Corridor Bikeway	Alternative Transportation	AT-15-005	3	500,000
Hyland Trail Connection to Nine Mile Creek Trail	Alternative Transportation	AT-15-006	3	350,000
West Bush Lake Trail	Alternative Transportation	AT-15-007	3	350,000
American Boulevard Corridor	Alternative Transportation	AT-16-002	3	3,400,000
Old Shakopee Road Corridor	Alternative Transportation	AT-16-003	3	4,522,000
West Bush Lake Road Trail (SW Gap)	Alternative Transportation	AT-16-004	3	400,000
East Bush Lake/Bush Lake Beach Bridge	Alternative Transportation	BR-17-001	3	2,000,000
Normandale Blvd/84th Street Bridge	Alternative Transportation	BR-99-013	3	5,150,000
East Soo Line Railway Trail/CP Rail Corridor	Alternative Transportation	SB-99-015	3	3,429,160
West Soo Line Railway Trail	Alternative Transportation	SB-99-016	3	2,595,040
TOTAL				28,150,200
City Facilities				
3CFA - Amphitheater canopy & exterior amenities	City Facilities	CF-14-005	3	125,000
Civic Plaza - Fireplace and Waterfall	City Facilities	CF-14-006	3	100,000
Fire Station 5	City Facilities	CF-16-003	1	5,400,000
Fire Station 6	City Facilities	CF-16-004	2	5,400,000
Dwan Clubhouse Replacement	City Facilities	CF-16-014	1	1,750,000
TOTAL				12,775,000
Park Acquisition				
Park Land Acquisition - MN River Valley	Park Acquisition	PA-07-001	3	605,359
Park Land Acquisition - Playgrounds & Playlots	Park Acquisition	PA-07-007	3	1,799,290
Park Land Acquisition - South Loop Park	Park Acquisition	PA-11-001	3	1,241,910
Park Land Acquisition - Moir Park	Park Acquisition	PA-99-003	3	800,810
Park Land Acquisition - Pond Dakota Park	Park Acquisition	PA-99-004	3	325,550
Park Land Acquisition - National Guard Armory	Park Acquisition	PA-99-005	3	240,080
Park Land Acquisition-Tretbaugh & Marsh Lake Parks	Park Acquisition	PA-99-006	3	325,550
Park Land Acquisition - Wright's Lake Park	Park Acquisition	PA-99-007	3	665,240
Park Land Acq Hyland-Bush-Anderson Lks. Pk Res.	Park Acquisition	PA-99-008	2	8,770,179
Park Land Acquisition - Lower Penn Lake Park	Park Acquisition	PA-99-009	- 3	747,450
Park Land Acquisition-Girl's Softball Complex	Park Acquisition	PA-99-010	3	1,994,020
TOTAL				17,515,438
Park Development				
Harrison Playgrd Replace./ Sec. Lighting/Pic.Shel.	Park Development	PD-00-002	2	598,400
Reynolds Improvements	Park Development	PD-00-016	2	372,786
Marsh Lake Trail	Park Development	PD-00-019	2	462,500

Project Name	Department	Project #	Priority	Project Cost
Bush Lake Picnic Shelter	Park Development	PD-00-020	3	144,100
Park Reserve Trail Reconstruction	Park Development	PD-00-022	1	6,120,865
Normandale Trail Lighting	Park Development	PD-00-025	3	496,400
Smith Park Improvements	Park Development	PD-02-003	2	1,242,360
Highwood Drive Park Development	Park Development	PD-02-005	3	200,000
James Avenue Playground	Park Development	PD-02-006	2	94,117
Nesbitt Site Development	Park Development	PD-02-009	3	285,000
Normandale Bandshell Improvements	Park Development	PD-02-010	2	205,000
Dred Scott Water Play Area	Park Development	PD-02-012	3	354,750
Normandale Lk-Former Sharratt Property Development	Park Development	PD-02-014	2	122,100
BFAC Playground	Park Development	PD-03-009	2	110,000
Dred Scott Skate Park	Park Development	PD-03-011	3	188,100
Natural Resource Restorations	Park Development	PD-05-003	1	1,329,000
YMCA/Tri-City Skate Park Service Building	Park Development	PD-05-008	3	65,000
Tennis/Bball/Pickleball Recons,Recoating & Fencing	Park Development	PD-06-001	1	4,204,345
Park Shelter Building Replacements	Park Development	PD-06-002	1	12,150,000
Brookside Permeable Parking Lot & Trail Impvs.	Park Development	PD-06-004	3	255,198
Refrig. Outdoor Hockey Rinks	Park Development	PD-07-005	3	3,471,326
Bryant Improvements	Park Development	PD-07-007	3	305,470
BFAC Concessions Area Exp.	Park Development	PD-07-011	2	88,000
BFAC Splash Play Area	Park Development	PD-07-012	2	344,500
Heritage Hills Lacrosse Field	Park Development	PD-07-014	3	775,000
River Ridge Soccer Field Improvements	Park Development	PD-07-015	3	54,500
Forest Glen Trail Improvements	Park Development	PD-07-017	3	124,600
Parker's Picnic Grounds Improvements	Park Development	PD-07-020	3	626,523
Valley View School Baseball Field	Park Development	PD-07-021	3	530,000
Valley View School Lower Softball Field Imp.	Park Development	PD-07-022	3	265,000
Valley View School Upper Softball Field Imp.	Park Development	PD-07-023	3	425,000
Park Trail Improvements	Park Development	PD-07-024	1	4,665,789
BFAC In-Pool Lighting	Park Development	PD-07-025	2	143,000
Central & Moir Trail and Bridge Reconstruction	Park Development	PD-07-029	1	1,796,399
Central Trailhead and Parking Lot	Park Development	PD-07-030	3	187,000
Playground Replacements	Park Development	PD-07-032	1	3,840,750
Dred Scott Picnic Shelter	Park Development	PD-07-034	2	175,000
Hampshire Hills Picnic Shelter	Park Development	PD-07-039	2	60,000
Heritage Hills Skate Park	Park Development	PD-07-040	3	188,100
Jefferson High School Field Improvements	Park Development	PD-07-043	3	325,000
Kennedy High School Field Improvements	Park Development	PD-07-044	3	257,500
Lincoln Stadium Dome	Park Development	PD-07-045	3	2,121,800
Mound Springs Redevelopment	Park Development	PD-07-043 PD-07-048	3	78,800
Normandale Lake Playground	Park Development	PD-07-052	2	94,600
Northcrest Park Improvements	Park Development	PD-07-052 PD-07-053	2	267,340
Oak Grove Improvements	Park Development	PD-07-053 PD-07-054	3	157,308
Olson Middle School Field Improvements	•	PD-07-055	3	
•	Park Development			200,000
Pond-Dakota Replica Log House	Park Development	PD-07-056 PD-07-063	3	350,000
St. Bonaventure Softball Field Renovation	Park Development		3	1,591,350
Dred Scott Baseball Field #1 Press Box	Park Development	PD-07-065	3	250,000
Jefferson High School Baseball Field Imp.	Park Development	PD-07-067	3	257,500
Tretbaugh Park Improvements	Park Development	PD-07-069	3	247,106
Bleachers Replacement	Park Development	PD-09-002	1	1,091,400
Valley View Ballfield Improvements	Park Development	PD-09-003	1	58,000
Running Park Improvements	Park Development	PD-10-005	3	128,750
Goldman Property Trail Improvements	Park Development	PD-10-007	3	259,504
Park Reserve Stairways Reconstruction	Park Development	PD-10-010	1	51,500
Picnic Tables, Benches & Site Furnishings	Park Development	PD-10-011	1	225,000
Southglen Field Improvements	Park Development	PD-10-013	2	67,000


Project Name	Department	Project #	Priority	Project Cost
West Bush Lake Prairie Restoration	Park Development	PD-10-015	3	50,000
Columbus Picnic Shelter	Park Development	PD-10-016	2	60,000
Park Reserve New Trail Construction	Park Development	PD-10-017	2	1,229,864
Park Reserve Bridge Replacements	Park Development	PD-10-018	1	750,000
Oxboro Improvements	Park Development	PD-10-019	2	60,242
Electronic Reader Board Signs	Park Development	PD-11-006	2	50,000
BFAC 2nd Water Slide	Park Development	PD-12-001	2	531,300
BFAC Equipment	Park Development	PD-12-002	2	125,000
Portable Ballfield Outfield Fencing	Park Development	PD-12-005	2	54,000
Dred Scott Athletic Field Lighting	Park Development	PD-13-004	1	2,465,507
Parking Lot and Driveway Reconstruction	Park Development	PD-13-007	1	7,270,178
Parking Lot Lighting Improvements	Park Development	PD-13-008	1	2,830,262
Mobile Electronic Display Board	Park Development	PD-13-010	3	51,500
Parking Lot Lighting Improvements	Park Development	PD-13-011	1	2,516,488
Valley View Picnic Shelter	Park Development	PD-13-013	3	105,875
Bicycle Pump Track	Park Development	PD-14-001	3	103,000
Bill Warren Trail	Park Development	PD-14-002	3	248,400
BBQ Grills Replacement	Park Development	PD-16-001	1	54,000
BFAC Reconstruction	Park Development	PD-16-002	1	12,000,000
Brookside Soccer Field Improv.	Park Development	PD-16-003	3	80,000
Cedarcrest Water Play Area Replacement	Park Development	PD-16-005	1	300,000
Central & Moir Scenic Overlook	Park Development	PD-16-006	3	70,000
Central & Moir Stairs Reconstruction	Park Development	PD-16-007	1	150,000
Chemical Toliet Enclosures	Park Development	PD-16-008	3	50,000
Fishing Pier Replacement	Park Development	PD-16-009	1	120,000
Girls Softball Complex Devleopment	Park Development	PD-16-010	3	2,860,000
Hrbket Fields Netting System	Park Development	PD-16-011	1	90,500
Moir Disc Golf Replacement/Expansion	Park Development	PD-16-012	1	100,000
Park Reserve Group Camp Lodge	Park Development	PD-16-013	3	2,000,000
Valley View Skate Park Replacement	Park Development	PD-16-014	1	172,500
Valley View Softball Fields Lighting	Park Development	PD-16-015	1	300,000
Normandale Trail Lighting Chalet to Bandshell	Park Development	PD-16-016	1	147,400
BIG Miscellaneous Improvements & Equipment	Park Development	PD-17-001	1	1,195,000
Ice Garden Rink #2 Viewing Area	Park Development	PD-17-002	1	190,000
Ice Garden Rink #3 Entrance Canopy	Park Development	PD-17-004	1	170,000
Ice Garden Rink #3 Roof Replacement	Park Development	PD-17-005	1	410,000
Ice Garden Rink #1 Snack Bar Remodel	Park Development	PD-17-006	2	50,000
Ice Garden Locker Room Improvements	Park Development	PD-17-007	1	2,226,400
84th Street Ped Bridge Retaining Walls Replacement	Park Development	PD-17-018	1	350,000
Ice Garden Indoor Turf	Park Development	PD-17-019	3	90,000
Ice Garden Matting West Lobby Areas	Park Development	PD-17-020	1	220,000
Ice Garden Furnace Cube Replacements Rink #2	Park Development	PD-17-021	1	60,000
Ice Garden Rink #1&2 Dressing Room Furnaces	Park Development	PD-17-022	1	60,000
Ice Garden Rink #3 Floor Replacement	Park Development	PD-17-023	1	850,000
Ice Garden Refrigeration System Upgrades	Park Development	PD-17-024	1	600,000
Ice Garden 4th Rink Addition	Park Development	PD-17-025	3	5,700,000
Ice Garden Emergency Generator	Park Development	PD-17-027	1	50,000
Ice Garden Ice Insulation/Covering	Park Development	PD-17-028	3	60,000
Veterans Memorial	Park Development	PD-17-029	2	210,000
Shoreline Restoration	Park Development	PD-99-003	2	150,000
Wallo Site Development	Park Development	PD-99-004	3	185,000
Nesta Hills Park Development	Park Development	PD-99-007	3	775,000
Mellott/Seal Interpretative/Nature Obser. Area Mem	Park Development	PD-99-009	3	250,000
Girard Lake Parking Lot & Trail	Park Development	PD-99-011	2	175,000
Marsh Lake Scenic Overlook	Park Development	PD-99-013	3	51,500
Marsh Lake Archery Range Improvements	Park Development	PD-99-014	3	309,763

Project Name	Department	Project #	Priority	Project Cost
Pond-Dakota Barn/Interpretive Center	Park Development	PD-99-016	2	908,000
South Loop Park	Park Development	PD-99-019	2	1,181,006
Moir Trails & Landscaping	Park Development	PD-99-020	2	108,812
Dred Scott Facility Awnings	Park Development	PD-99-021	2	80,000
Dred Scott Volleyball Court Lighting	Park Development	PD-99-023	2	82,500
Kelly Plyfld. Concession/Rest Rms/Press Box Bldg.	Park Development	PD-99-024	3	700,000
Marsh Lake Soccer Stadium/Field Improvements	Park Development	PD-99-028	3	1,575,000
Valley View Parking Lot Lighting and Fencing	Park Development	PD-99-029	1	2,435,460
Brookside Hockey Rink Pave & Bd. Replacement	Park Development	PD-99-036	1	141,000
Countryside - Parking Lot Expansion	Park Development	PD-99-039	3	137,500
Poplar Bridge Rink Paving and Boards	Park Development	PD-99-050	1	141,000
Wright's Lake Baseball Field Improvements	Park Development	PD-99-059	2	111,250
City/School Joint Projects	Park Development	PD-99-062	1	3,190,000
Accessibility Improvements - Various Parks	Park Development	PD-99-063	1	1,500,000
Armory Gymnasium Addition	Park Development	PD-99-067	3	1,925,000
Countryside Permanent Shelter Building	Park Development	PKCP02	3	630,000
		PKHP01	2	366,948
Haeg Playground and Trail and Field Reconst.	Park Development	PKMPIE	2	1,845,000
Miscellaneous Park Improvements & Equipment	Park Development	PKMPIE	Ι	1,845,000
TOTAL				123,587,591
Sewer, Water and Stormwater				
Mechanical Dewatering WTP	Sewer, Water and Stormwater	SW-02-011	2	4,500,000
Non-Deg BMP Implementation	Sewer, Water and Stormwater	SW-07-003	3	1,000,000
TMDL Study/Implementation Project	Sewer, Water and Stormwater	SW-07-004	3	1,800,000
Normandale Lake	Sewer, Water and Stormwater	SW-07-009	2	567,000
84th & Normandale Storm Sewer Replac.	Sewer, Water and Stormwater	SW-07-010	3	1,200,000
American Blvd. SOLO San. Swr. Capacity Improv.	Sewer, Water and Stormwater	SW-15-002	2	5,400,000
24th Ave SOLO San. Swr. Capacity Improvements	Sewer, Water and Stormwater	SW-15-004	2	3,250,000
28th Ave SOLO San. Swr. Capacity Improvements	Sewer, Water and Stormwater	SW-16-004	2	870,000
Poplar Bridge 16 Inch Distribution	Sewer, Water and Stormwater	SW-16-008	3	150,000
SOLO Watermain West	Sewer, Water and Stormwater	SW-16-009	3	1,000,000
TOTAL				19,737,000
South Loop/Port Authority				
East Old Shakopee Rd/Killebrew to 86th St	South Loop/Port Authority	SL-04-002	2	5,600,000
E Old Shakopee Rd., 24th Ave. to 30th Ave.	· ·	SL-04-002 SL-04-003	2	
	South Loop/Port Authority			5,000,000
East Old Shakopee Road, East 86th Street to Cedar	South Loop/Port Authority	SL-04-004	3	9,500,000
TH77/494 CD Access at Thunderbird Rd. 34th Ave. Pedestrian Bridge at 79th St.	South Loop/Port Authority South Loop/Port Authority	SL-06-012 SL-10-002	3 3	7,100,000 3,500,000
TOTAL				30,700,000
Surface Transportation		CT 00 001	<u>^</u>	
Nicollet and East Old Shakopee Road	Surface Transportation	ST-02-004	3	625,000
W. Old Shakopee Road-Johnson Ave. to Toledo Cir.	Surface Transportation	ST-02-008	3	1,250,000
Penn Avenue at W. 106th St.	Surface Transportation	ST-02-011	3	800,000
Reconstruct Portland & I494 Bridge	Surface Transportation	ST-03-001	3	500,000
82nd Street Reconstruction from Penn to Lyndale	Surface Transportation	ST-03-010	3	12,000,000
Portland Avenue & E. 90th Street	Surface Transportation	ST-06-001	3	2,600,000
E Bush Lake Rd/Oregon Realign.(102nd to Mt. Cr.)	Surface Transportation	ST-07-010	3	5,200,000
Penn Avenue (494 to W 84th St.)	Surface Transportation	ST-07-015	3	6,000,000
Stanley Avenue Extension	Surface Transportation	ST-09-002	3	1,105,000
Lyndale & American Blvd. NE Quad Imp.	Surface Transportation	ST-11-002	2	650,000

Project Name	Department	Project #	Priority	Project Cost
Nicollet Ave and 86th Street	Surface Transportation	ST-15-001	3	3,550,000
Penn Ave & American Blvd Left Turn Lane	Surface Transportation	ST-15-002	3	10,000,000
West 106th St. @ 35W (west side)	Surface Transportation	ST-99-007	3	400,000
West 78th - Nord to Computer	Surface Transportation	ST-99-022	3	5,000,000
American BlvdGreen Valley Dr. to Normandale Blvd	Surface Transportation	ST-99-025	3	2,500,000
Intersection Imp W 98th and Penn	Surface Transportation	ST-99-039	3	2,000,000
Old Cedar Ave at Old Shakopee Rd Intersections	Surface Transportation	ST-99-048	1	4,030,000
TOTAL				58,210,000

GRAND TOTAL

290,675,229



ALTERNATIVE TRANSPORTATION



ALTERNATIVE TRANSPORTATION

Alternative Transportation

Section Highlights

Alternative transportation encompasses three areas:

- Sidewalks/Bikeways
- Trails, and
- Unassigned projects

2017 -2021 Highlights	Total \$
City Managed Projects:	
Old Cedar Avenue Trailhead	\$ 2,820,000
• Nokomis – MN River Trail	1,520,000

External Projects Impacting Bloomington:

City of Bloomington, MN 5-Year CIP 2017 thru 2021

PROJECTS BY CATEGORY AND DEPARTMENT

Department Category	2017	2018	2019	2020	2021	Total	Future
Category	-				-		
Alternative Transportation							
<u>Bridges</u>							
Existing 84th Street Ped. Bridge Rehab			350,000			350,000	
Sub-Total			350,000			350,000	
Intersection Imp.							
Normandale & 84th St. Ped. Improvements		156,000				156,000	
Sub-Total		156,000				156,000	
<u>Sidewalk/Bikeway</u>							
East Bloomington Freeway Sidewalk (106th - 99th)			660,000			660,000	
Sub-Total			660,000			660,000	
<u>Trails</u>							
Nokomis - MN River Regional Trail (86-OSR)		118,000				118,000	
Nokomis - MN River Trail (OSR-Bridge)	1,200,000	320,000				1,520,000	
Old Cedar Ave Trailhead	2,820,000					2,820,000	
East Bush Lake Rd. Multi-Modal Connection					1,000,000	1,000,000	
Sub-Total	4,020,000	438,000			1,000,000	5,458,000	
Department Total:	4,020,000	594,000	1,010,000		1,000,000	6,624,000	
GRAND TOTAL	4,020,000	594,000	1,010,000		1,000,000	6,624,000	

5-Year CIP 2017 thru 2021 Department Alternative Transportation City of Bloomington, MN Contact Shelly Hanson, Randy Quale Type Community Amenities At-14-001 Project # Useful Life 30 years Nokomis - MN River Regional Trail (86-OSR) **Project Name** Category Trails Priority 1 Total Project Cost: \$118,000 Description Construction of .75 miles of an off-road bikeway facility along Old Cedar Ave from 86th Street to Old Shakopee Road. **Justification** This is part of a regional trail system that will connect to the Old Cedar Ave Bridge crossing the Minnesota River to the Intercity Trail north of 86th Street. It is part of the Alternative Transportation Plan and a federal transportation grant was awarded to Three Rivers Park District for

this project.

Expenditures	2017	2018	2019	2020	2021	Total
Construction		118,000				118,000
Total		118,000				118,000
Funding Sources	2017	2018	2019	2020	2021	Total
4130 State Aid- Local		59,000				59,000
4400 Park Development		59,000				59,000
Total		118.000				118,000

5-Year CIP

modifications, sidewalk widening and lighting under the 35W bridge.

2017 thru 2021

Department Alternative Transportation

City of B	oomington, MN	Contact	Shelly Hanson
	AT 15 001	Туре	Community Amenities
Project #	AT-15-001	Useful Life	25 years
Project Name	East Bloomington Freeway Sidewalk (106th - 99th)	Category	Sidewalk/Bikeway
		Priority	3
	Tot	al Project Cost:	\$660,000
Description			
	roject would construct a six-foot wide sidewalk along the west side of East Bloomingto rell as provide pedestrian improvements along W 106th Street, including pedestrian sig		

Justification
The proposed pedestrian project in this area is identified in the Alternative Transportation Plan and in the Safe Routes to School Plan. The
construction of these pedestrian facilities will fill a critical gap in the sidewalk network and increase safety for non-motorized travelers in the area,
including access to the Oak Grove School campus and the South Bloomington Transit Center and Lyndale area retail node. A funding application
has been submitted for federal surface transportation funds to support this project.

Expenditures	2017	2018	2019	2020	2021	Total
Construction			528,000			528,000
Design and Construction			132,000			132,000
Total			660,000			660,000
Funding Sources	2017	2018	2019	2020	2021	Total
Federal Grants & Funds			525,826			525,826
Federal Grants & Funds Local and Other Funds			525,826 134,174			525,826 134,174

5-Year CIP 2017 thru 2021 Department Alternative Transportation City of Bloomington, MN Contact Shelly Hanson Type Community Amenities AT-16-005 Project # Useful Life 20 years Nokomis - MN River Trail (OSR-Bridge) **Project Name** Category Trails Priority 1 Total Project Cost: \$1,520,000 Description Construction of new trail segments that will connect to Old Shakopee Road to the future DNR State Trail. Justification This trail will connect to the newly rehabiliated bridge #3145 over Long Meadow Lake. The project provides a non-motorized trail connection

This trail will connect to the newly rehabiliated bridge #3145 over Long Meadow Lake. The project provides a non-motorized trail connection between Hennepin and Dakota Counties Regional Trail System via the existing pedestrian/bike bridge at Trunk Highway 77/Cedar Ave Bridge. It will also connect to the next segment of Nokomis-Minnesota River Trail that will be constructed by Three Rivers Park District which will complete the route.

Expenditures	2017	2018	2019	2020	2021	Total
Construction	1,200,000	320,000				1,520,000
Total	1,200,000	320,000				1,520,000
Funding Sources	2017	2018	2019	2020	2021	Total
Funding Sources 4300 South Loop Development	2017 500,000	2018 70,000	2019	2020	2021	Total 570,000
0			2019	2020	2021	

5-Year CIP 2017 thru 2021 Department Alternative Transportation City of Bloomington, MN Contact Shelly Hanson Type Community Amenities AT-16-006 Project # Useful Life 20 years **Old Cedar Ave Trailhead Project Name** Category Trails Priority 1 Total Project Cost: \$2,820,000 Description Reconstruction of the existing US Fish and Wildlife Service parking lot. Construction of a park restroom facility and other trailhead signage and amenities.

Expenditures	2017	2018	2019	2020	2021	Total
Construction	2,820,000					2,820,00
Total	2,820,000					2,820,00
Free ding Common	2017	2018	2019	2020	2021	Total
r unding Sources	2017	2010	2019	2020	2021	Total
4200 Capital & Strategic	112,000	2018	2017	2020	2021	
Funding Sources 4200 Capital & Strategic Priorities 4300 South Loop Development		2018	2017	2020	2021	112,00
4200 Capital & Strategic Priorities	112,000	2016	2013	2020	2021	2,138,000 570,000

As the Nokomis-Minnesota Rucer Trail is completed it is expected that the number of visitors to the area will increase. Signage is necessary as

three different trails come together here. Providing additional amenities enhances the user experience.

Justification

5-Year CIP

2017 thru 2021

	Department	Alternative Transportation
City of Bloomington, MN	Contact	Shelly Hanson
	Туре	Community Amenities
Project # AT-16-007	Useful Life	20+ years
Project Name Normandale & 84th St. Ped. Improvements	Category	Intersection Imp.
	Priority	3
Description	Total Project Cost:	\$156,000
*Crossing Normandale, North Side of 84th		
*Crossing Normandale, South Side of 84th		
*RRFB at SB Normandale Free-Right Turn		
*Ped. Crossing & Streetscape Enhancements at 84th and Normandale		
Justification		

Expenditures		2017	2018	2019	2020	2021	Total
Construction			156,000				156,000
	Total		156,000				156,000
Funding Sources		2017	2018	2019	2020	2021	Total
Tax Abatement			156,000				156,000
	Total		156,000				156,000

5-Year CIP 2017 thru 2021 Department Alternative Transportation City of Bloomington, MN Contact Shelly Hanson Type Community Amenities AT-16-008 Project # Useful Life 20+ years **Existing 84th Street Ped. Bridge Rehab Project Name** Category Bridges Priority 1 Total Project Cost: \$350,000 Description The existing Pedestrian Bridge retaining walls are reaching their life expectancy and will need replacement soon. Justification 2017 2018 2019 2020 2021 Expenditures Total 350.000 Construction 350.000

0011011 0011011				000,000			000,000
Total				350,000		350,000	
Funding Sources		2017	2018	2019	2020	2021	Total
Tax Abatement				350,000			350,000
	Total			350,000			350,000

65

5-Year CIP

Description

Justification

2017 thru 2021

City of Bloomington, MN

Project #	AT-16-009	Type Useful Life
Project Name	East Bush Lake Rd. Multi-Modal Connection	Category

DepartmentAlternative TransportationContactShelly HansonTypeCommunity AmenitiesUseful Life20+ yearsCategoryTrailsPriority3

Total Project Cost: \$1,000,000

_	
The EBLR multi-modal trail connection	on runs from W. 84th Street to W. 78th St. in Edina. This will be a multi-agency project with Three Rivers
Park District, Edina and Hennepin Co	unty. The \$1,000,000 is for the Bloomington section.


Expenditures		2017	2018	2019	2020	2021	Total
Construction						1,000,000	1,000,00
	Total					1,000,000	1,000,00
Funding Sources		2017	2018	2019	2020	2021	Total
Tax Abatement						1,000,000	1,000,000
	Total					1,000,000	1,000,000

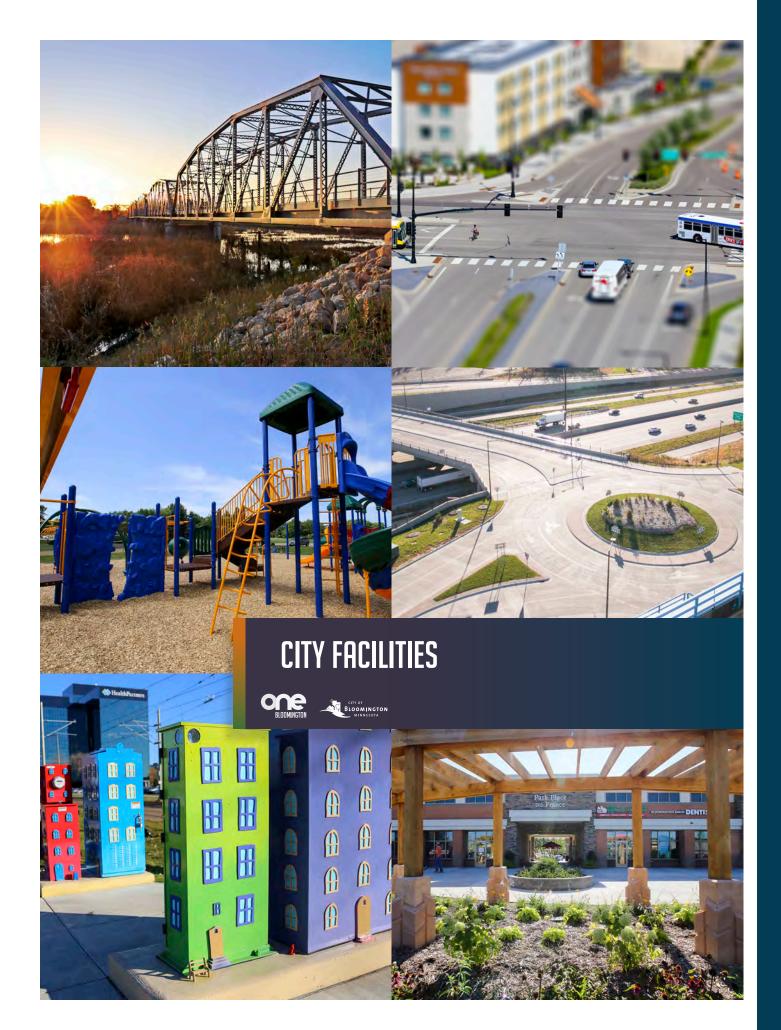
City of Bloomington, MN 5-Year CIP

FUTURE PROJECTS

(2022 and beyond)

Project Name	Department	Project #	Priority	Project Cost	
Alternative Transportation					
86th Street On-Road Bicycle Route	Alternative Transportation	AT-11-002	3	1,754,000	
84th Street Pedestrian Bridge Replacement	Alternative Transportation	AT-12-004	1	2,600,000	
Xerxes Avenue Corridor Bikeway	Alternative Transportation	AT-15-003	3	400,000	
35W Parallel Route Bikeway	Alternative Transportation	AT-15-004	3	700,000	
Portland Avenue Corridor Bikeway	Alternative Transportation	AT-15-005	3	500,000	
Hyland Trail Connection to Nine Mile Creek Trail	Alternative Transportation	AT-15-006	3	350,000	
West Bush Lake Trail	Alternative Transportation	AT-15-007	3	350,000	
American Boulevard Corridor	Alternative Transportation	AT-16-002	3	3,400,000	
Old Shakopee Road Corridor	Alternative Transportation	AT-16-003	3	4,522,000	
West Bush Lake Road Trail (SW Gap)	Alternative Transportation	AT-16-004	3	400,000	
East Bush Lake/Bush Lake Beach Bridge	Alternative Transportation	BR-17-001	3	2,000,000	
Normandale Blvd/84th Street Bridge	Alternative Transportation	BR-99-013	3	5,150,000	
East Soo Line Railway Trail/CP Rail Corridor	Alternative Transportation	SB-99-015	3	3,429,160	
West Soo Line Railway Trail	Alternative Transportation	SB-99-016	3	2,595,040	
TOTAL				28,150,200	





City Facilities

Section Highlights

City facilities encompasses two areas:

- Facilities, and
- Recreational Facilities

2017 -2021 Highlights Total \$ City Managed Projects: • • Community Center (2019) * \$ 70,896,546 • Fire Station 2 (2018) 5,400,000 • Fire Station 4 (2020) 5,400,000 • New Equipment Maintenance Garage (2020) 12,000,000

External Projects Impacting Bloomington:

• Hennepin County Court House

City of Bloomington, MN 5-Year CIP 2017 thru 2021

PROJECTS BY CATEGORY AND DEPARTMENT

Department Category	2017	2018	2019	2020	2021 Total	Future
City Facilities						
Facilities						
Community Center			70,896,546		70,896,546	
BCA Flyloft Art Renovation				122,000	122,000	
BCA - Black Box and Lobby Seating	50,000				50,000	
BCA - Replace Electronic Reader Board Sign	50,000				50,000	
BCA - Schneider Theater Seating Renovation			133,000		133,000	
BCA - Schneider Theater A/V and Lighting Upgrade		65,000			65,000	
BCA - Patio Accessibliity Enhancements				50,000	50,000	
Fire Station 2		5,400,000			5,400,000	
Fire Station 4				5,400,000	5,400,000	
Fire Station 5						5,400,000
Fire Station 6						5,400,000
New Equipment Maintenance Garage				12,000,000	12,000,000	
BCA - Miscellaneous Improvements/Equip.						
Cemetery Columbaria						
Information Systems Remodel	73,000				73,000	
Police Detention and Civic Plaza	250,000				250,000	
Category Sub-Total	423,000	5,465,000	71,029,546	17,572,000	94,489,546	10,800,000
Recreation Facilities						
Dwan Clubhouse Restroom Remodel		200,000			200,000	
BCA - Soft Goods				122,000	122,000	
Category Sub-Total		200,000		122,000	322,000	
Department Total:	423,000	5,665,000	71,029,546	17,694,000	94,811,546	10,800,000
GRAND TOTAL	423,000	5,665,000	71,029,546	17,694,000	94,811,546	10,800,000

2017 thru 2021

City of Bloomington, MN

Project #CF-07-001Project NameCommunity Center

DepartmentCity FacilitiesContactRandy QualeTypeCommunity AmenitiesUseful Life40+ YearsCategoryFacilitiesPriority2

Total Project Cost: \$70,896,546

Description

Construct a community center to replace Creekside Community Center. A community center needs assessment completed in 2015 found the following space needs could be served by a new community center: large multipurpose room, indoor playground, multi-use classrooms, running/walking track, gymnasium and fitness areas. In 2016, a community center task force recommended that in addition to these amenities, an indoor aquatics facility should also be included in a new community center.

Justification Creekside Community Center was originally built as an elementary school in 1960. The City purchased the building in 1974 and converted it into a community center. During a facility assessment in 2015, HGA Architects found issues with the building's critical infrastructure such as HVAC and electrical (original to the building), the ongoing costs for upkeep, operations and maintenance, and the lack of flexibility for remodeling. In 2016, a community center task force appointed by the City Council determined that the Creekside building is no longer a viable option and that making major improvements were not worth the return on investment. The task force recommended replacing the existing Creekside Community Center with a facility that would include gymnasium space, large and small multipurpose meeting rooms, indoor walking/running track, indoor playground and an indoor pool. The task force indicated that such a facility would meet three major needs in the community: 1) attracting and retaining all ages, families, diverse community members and current Creekside users; 2) providing a year-round facility with indoor and outdoor spaces; and 3) providing a community gathering space that creates a sense of community. The estimated cost of construction in 2019 includes the following: Facility construction - \$47,989,027; aquatics feature - \$12,907,519; land acquisition - \$10,000,000.

Expenditures	2017	2018	2019	2020	2021	Total
Construction			70,896,546			70,896,546
	Fotal		70,896,546			70,896,546
Funding Sources	2017	2018	2019	2020	2021	Total
Unspecified Bonds			45,000,000			45,000,000
Local and Other Funds			25,896,546			25,896,546
,	Fotal		70,896,546			70,896,546

5-Year C	P		20	017 thru 202	1 I	Denartment	City Facilities
City of B	loomington, M	N				-	Randy Quale
						Туре	Community Amenities
Project #	CF-09-004					Useful Life	15 years
Project Name	BCA Flyloft Art	Renovation				Category	Facilities
						Priority	1
Description					Total Pr	oject Cost:	\$122,000
Justification	1						
Replace equip	ment that is reaching its	useful life expectancy	Τ.				
]	Expenditures	2017	2018	2019	2020	2021	Total
	Construction				122,000		122,000

	Total				122,000		
Funding Sources		2017	2018	2019	2020	2021	Total
6500 Art Center					122,000		122,000
	Total				122,000		122,000

5-Year C	P		20	Departmen	City Facilities	
City of B	loomington, M	N				t Randy Quale
	CF-14-001 BCA - Black Box	and Lobby Seating		Useful Lif	 Community Amenities 15-20 years Facilities 1 	
Description					Total Project Cost:	\$50,000
-	Black Box theater chairs.					
Justification	1					
Existing Black	Box chairs are worn, ha	rd to clean and do no	t stack well.			
]	Expenditures	2017	2018	2019	2020 2021	Total
	Construction	50,000				50,000

	Total	50,000					50,000
Funding Sources		2017	2018	2019	2020	2021	Total
6500 Art Center		50,000					50,000
	Total	50,000					50,000

5-Year C	IP	2017 thru 2021	Donartmont	City Facilities
City of B	loomington, M	Ν	Contact	
Project # Project Name	CF-14-002 BCA - Replace Electronic Reader Board Sign		Type Useful Life Category Priority	Unassigned Facilities
Description		1	Total Project Cost:	\$50,000
· •	10% contigency.			
Justification	l			
Replace sign tl problematic.	hat is reaching its useful	life. Manufacturer of current sign has gone out of business	s, so obtaining service	and/or replacement parts is

Expenditures		2017	2018	2019	2020	2021	Total
Construction		50,000					50,000
	Total	50,000					50,000
Funding Sources		2017	2018	2019	2020	2021	Total
6500 Art Center		50,000					50,000
	Total	50,000					50,000

5-Year C	IP	2017 thru 2021	Doportmont	City Facilities
City of B	loomington, M	N T		Randy Quale
Project # Project Name	CF-14-003	Theater Seating Renovation	Type Useful Life Category Priority	Community Amenities Facilities
Description			Total Project Cost:	\$133,000
Replace/reuph	olster theater seating on	te they have reashed their useful life. (est. 366 seats x \$330 p	olus 10% contingen	cy.
Justification	L			
Continue to pre	ovide comfortable and s	afe seating for theater patrons.		

Expenditures		2017	2018	2019	2020	2021	Total
Construction				133,000			133,000
	Total			133,000			133,000
Funding Sources		2017	2018	2019	2020	2021	Total
6500 Art Center				133,000			133,000
	Total			133,000			133,000

5-Year C	IP	2017 thru 2021		
		N 7	Department	City Facilities
City of B	loomington, M	N	Contact	Randy Quale
Project #	CF-14-004		Туре	Community Amenities
		Theoton A/M and Lighting Unguede	Useful Life	
Project Name BCA - Schneider		• Theater A/V and Lighting Upgrade	Category	Facilities
			Priority	1
		Tota	ll Project Cost:	\$65,000
Description				
Justification	l			
Update outdate	ed equipment that is read	ching its useful life.		

Expenditures		2017	2018	2019	2020	2021	Total
Construction			65,000				65,000
	Total		65,000				65,000
Funding Sources		2017	2018	2019	2020	2021	Total
6500 Art Center			65,000				65,000
	Total		65,000				65,000

5-Year C	TP		2	017 thru 202	1	Deverteeret	City Facilities
City of B	Bloomington, M	N				•	City Facilities
City of D	nooniingion, M	LN .				Contact	Randy Quale
Project #	CF-15-001					Туре	Community Amenities
		ageibliiter Frehama				Useful Life	
Project Name	BCA - Patio Acc	essibility Enhance	ements			Category	Facilities
						Priority	2
Description		1			Total F	Project Cost:	\$50,000
Justification	n]					
Enhance facil	ities at Civic Plaza to be	tter serve facility users	5.				
	Expenditures	2017	2018	2019	2020	2021	Total
-	Construction				50,000		50,000

	Total				50,000		50,000
Funding Sources		2017	2018	2019	2020	2021	Total
6500 Art Center					50,000		50,000
	Total				50,000		50,000

5-Year CIP 2017 thru 2021 Department City Facilities City of Bloomington, MN Contact Jim Eiler Type Community Amenities **CF-16-001** Project # **Useful Life** 20+ years **Fire Station 2 Project Name** Category Facilities Priority 1 Total Project Cost: \$5,400,000 Description Fire Station 2 was built in 1968 and has three bays totaling 4,474 square feet. This station lacks training/classroom space, and requires kitchen and bathroom upgrades. An additional bay would be included in this project. This upgrade is necessary to meet ongoing and future needs of the fire department. Justification

The building is not meeting the needs of the fire department. There is inadequate meeting space and needs crucial facility updates. The roof, skylight domes, rooftop heating and cooling unit, water heater, restrooms, and flooring have all been identified by VFA Facility software as priority for the next two years.

Expenditures		2017	2018	2019	2020	2021	Total
Design and Construction			5,400,000				5,400,000
	Total		5,400,000				5,400,000
Funding Sources		2017	2018	2019	2020	2021	Total
CIP Bonds			5,400,000				5,400,000
	Total		5,400,000				5,400,000

5-Year CIP	2017 thru 2021	artment	City Facilities
City of Bloomington, M			Jim Eiler
Project #CF-16-002Project NameFire Station 4	c	Type eful Life Category Priority	Community Amenities 20+ years Facilities 1
	Total Project three bays totaling 4,429 square feet. This station lacks training/classro would be included in this project. This upgrade is necessary to meet ong	oom spa	ce, and requires kitchen and
department.			
Justification			
	of the fire department personnel. There is inadequate meeting space and nit, water heater, restrooms, and flooring have all been identified by VF.		

Expenditures		2017	2018	2019	2020	2021	Total
Design and Construction	n				5,400,000		5,400,000
	Total				5,400,000		5,400,000
Funding Sources		2017	2018	2019	2020	2021	Total
CIP Bonds					5,400,000		5,400,000

5-Year CIP 2017 thru 2021 Department City Facilities City of Bloomington, MN Contact Jim Eiler Type Community Amenities **CF-16-005** Project # **Useful Life** 35+ years **New Equipment Maintenance Garage Project Name** Category Facilities **Priority** 3 Total Project Cost: \$12,000,000 Description New equipment garage/maintenance garage is approximately 40,000 square feet. This new building may include the central warehouse, parts room, as well as lockers and restrooms. This cost does not include any land acquisition that may be required.

Justification	
The work load and larger size of vehicles has exceeded the capacity of the current garage. Due to space constraints technology and safety improvements are limited.	

Expenditures		2017	2018	2019	2020	2021	Total
Design and Construction	on				12,000,000		12,000,000
	Total				12,000,000		12,000,000
Funding Sources		2017	2018	2019	2020	2021	Total
CIP Bonds					12,000,000		12,000,000
	Total				12,000,000		12,000,000

2017 thru 2021

	_ 01; <i>m m</i> _ 0 _ 1	Department	City Facilities
City of Bloomington, MN		•	Diann Kirby
		Туре	Community Amenities
Project # CF-16-013	_	Useful Life	20 years
Project Name Dwan Clubhouse Restroom Remode	el	Category	Recreation Facilities
		Priority	1
Description	Tot	al Project Cost:	\$200,000
Description			

Project includes cosmetic upgrades to the Dwan clubhouse that would improve and modernize the men's and women's restrooms, upgrade interior furnishings and fixtures, add a larger pro shop and make exterior improvements such as painting. The bathroom renovation would include installing new toilets, vanities, sinks, fixtures and tile and reconfiguring both rooms to make them more functional and appealing to customers.

Justification During a review of the golf courses in 2016, the National Golf Foundation Consulting, Inc. recommended making basic repairs and cosmetic upgrades to the existing clubhouse in an effort to retain existing customers and attract new ones. The restrooms have had only modest improvements over the years since the Dwan clubhouse was remodeled in 1987. They are now outdated and in need of improvements. The restrooms are located in the pro shop area, immediately adjacent to the main counter, exacerbating crowding during busy check-in times. Eliminating the little-used showers in each restroom could allow for space to modernize or reconfigure the restrooms by maximizing unused space. The clubhouse remodeling project offers the opportunity to not only update the facilities but also to redesign both to make them more functional for patrons.

Expenditures	2017	2018	2019	2020	2021	Total
Design and Construction		200,000				200,000
	Total	200,000				200,000
Funding Sources	2017	2018	2019	2020	2021	Total
6400 Golf Courses		200,000				200,000

Justification

2017 thru 2021

	Department	City Facilities
City of Bloomington, MN	Contact	Jim Eiler
	Туре	High Quality Service Delivery
Project # CF-16-021	Useful Life	20+ years
Project Name Information Systems Remodel	Category	Facilities
	Priority	1
Description Add one additional cubicle in IS to provide space for contract employees who currently sit at a tabl challenges, this will require a complete reconfiguration of the IS space. PW estimates include: 12 n electrical (\$2,500). We would also like to add 15 sit/stand capabilities for all IS staff (\$7,500).		inter. Due to configuration

Expenditures	2017	2018	2019	2020	2021	Total
Design and Construction	73,000					73,000
Total	73,000					73,000
Funding Sources	2017	2018	2019	2020	2021	Total
Funding Sources 7700 Facilites & Park Maintenance	2017 12,000	2018	2019	2020	2021	Total 12,000
7700 Facilites & Park		2018	2019	2020	2021	

2017	thru	2021
------	------	------

		Department	City Facilities
City of B	loomington, MN	Contact	Jim Eiler
Project # Project Name	CF-16-022 Police Detention and Civic Plaza	Type Useful Life Category	Community Amenities Facilities
		Priority	1
Description		Total Project Cost:	\$250,000

The Police Department Detention/Sallyport and Civic Plaza camera systems are currently operating on a software and hardware platform that is outdated, failing, and unsupported. Recently, the detention area access controls, to include cellblock access and sallyport access to our facility, have been failing. The current system also opeates intercom and monitoring/video capabilities for people housed in our detention facility. Per I.S. and Public Works we are no longer able to secure parts to lengthen the life of this system. This project is being coordinated with all involved to include IS, PW and the Police Department to identify the full scope of this project. \$150,000 Facilities/\$100,000 IS

Justification	

Expenditures	2017	2018	2019	2020	2021	Total
Design and Construction	250,000					250,000
Total	250,000					250,000
Funding Sources	2017	2018	2019	2020	2021	Total
7600 Information Systems	100,000					100,000
7700 Facilites & Park Maintenance	150,000					150,000
Total	250,000					250,000

5-Year CIP		2017 thru 2021		C'E TUI
City of Bloomington, MN		NI	•	City Facilities
City of B	loomington, M	Contact	Randy Quale	
Project #	CF-17-001		Туре	Community Amenities
v			Useful Life	25+ years
Project Name	BCA - Soft Good	S	Category	Recreation Facilities
			Priority	1
		Tota	al Project Cost:	\$122,000
Description			°	. ,
Justification				
Exisiting curtai	ins and soft goods were	installed in 2003, they are worn with some reparied and some un	repairabel tears	

Expenditures		2017	2018	2019	2020	2021	Total
Design and Construction	on				122,000		122,000
	Total				122,000		122,000
Funding Sources		2017	2018	2019	2020	2021	Total
6500 Art Center					122,000		122,000
	Total				122,000		122,000

FUTURE PROJECTS

(2022 and beyond)

Project Name	Department	Project #	Priority	Project Cost
City Facilities				
BCFA - Amphitheater canopy & exterior amenities	City Facilities	CF-14-005	3	125,000
Civic Plaza - Fireplace and Waterfall	City Facilities	CF-14-006	3	100,000
Fire Station 5	City Facilities	CF-16-003	1	5,400,000
Fire Station 6	City Facilities	CF-16-004	2	5,400,000
Dwan Clubhouse Replacement	City Facilities	CF-16-014	1	1,750,000
TOTAL				12,775,000

PARK ACQUISITION



Park Acquisition

Section Highlights

2017 -2021 Highlights

Total \$

City/Port Managed Projects:

• There are no projects listed within this five year period.

External Projects Impacting Bloomington:

City of Bloomington, MN 5-Year CIP

FUTURE PROJECTS (2022 and beyond)

Project Name	Department	Project #	Priority	Project Cost
Park Acquisition				
Park Land Acquisition - MN River Valley	Park Acquisition	PA-07-001	3	605,359
Park Land Acquisition - Playgrounds & Playlots	Park Acquisition	PA-07-007	3	1,799,290
Park Land Acquisition - South Loop Park	Park Acquisition	PA-11-001	3	1,241,910
Park Land Acquisition - Moir Park	Park Acquisition	PA-99-003	3	800,810
Park Land Acquisition - Pond Dakota Park	Park Acquisition	PA-99-004	3	325,550
Park Land Acquisition - National Guard Armory	Park Acquisition	PA-99-005	3	240,080
Park Land Acquisition-Tretbaugh & Marsh Lake Parks	Park Acquisition	PA-99-006	3	325,550
Park Land Acquisition - Wright's Lake Park	Park Acquisition	PA-99-007	3	665,240
Park Land Acq Hyland-Bush-Anderson Lks. Pk Res.	Park Acquisition	PA-99-008	2	8,770,179
Park Land Acquisition - Lower Penn Lake Park	Park Acquisition	PA-99-009	3	747,450
Park Land Acquisition-Girl's Softball Complex	Park Acquisition	PA-99-010	3	1,994,020
TOTAL				17,515,438

PARK DEVELOPMENT

THE



Park Development

Section Highlights

Total \$

\$ 300,000

1,465,000

1,065,000

656,000

850,000

690,000

Park development encompasses several areas:

- All Parks,
- Bush Lake,
- Community Parks,
- Dred Scott,
- Other,
- Playground Replacement,
- Playgrounds and Playlots
- Recreational Facilities
- Regional Parks
- Trails and
- Valley View

2017 -2021 Highlights

City Managed Projects:

- Neighborhood Enhancement Park Improvement
- Various Park Improvements (Charter Bonds 2017)
- Various Park Improvements (Charter Bonds 2018)
- Various Park Improvements (Charter Bonds 2019)
- Various Park Improvements (Charter Bonds 2020)
- Various Park Improvements (Charter Bonds 2021)

External Projects Impacting Bloomington:

City of Bloomington, MN 5-Year CIP 2017 thru 2021

PROJECTS BY CATEGORY AND DEPARTMENT

Department Category	2017	2018	2019	2020	2021	Total	Future
Park Development							
<u>All Parks</u>							
Natural Resource Restorations	50,000	55,000	65,000	65,000	65,000	300,000	975,00
Bleachers Replacement	75,000					75,000	1,016,40
Sub-Total	125,000	55,000	65,000	65,000	65,000	375,000	1,991,40
Bush Lake							
W. Bush Lake Parking Lot Reconstruction & Lighting		638,000				638,000	
Sub-Total		638,000				638,000	
Community Parks							
Moir Picnic Shelter Roof Replacement			100,000			100,000	
Electronic Reader Board Sign			100,000			100.000	50,00
Running Park Building Replacement		990,000				990,000	,
Sub-Total		990,000	200,000			1,190,000	50,00
Dred Scott							
Dred Scott Athletic Field Fencing			391,000			391,000	
Dred Scott Concessions/Rest Rms Bldg. Replac.			001,000	850,000		850,000	
Sub-Total			391,000	850,000		1,241,000	
Other							
Bloomington Center for the Arts Storage		561,000				561,000	
Sub-Total		561,000				561,000	
Playground Replacement							
Brye Playground Replacement	90,230					90,230	
Rhode Island Playground Replacement	90,230					90,230	
Bush Lake Beach Playground Replacement	61,595					61,595	
Columbus Playground Replacement	90,230					90,230	
Dred Scott Playground Replacement	102,194					102,194	
Kelly Playground Replacement	146,220					146,220	
McAndrews Plagyround Replacement	84,640					84,640	
Effa Playground Replacement	90,230					90,230	
Running Playgrounds Replacement	133,034					133,034	
Valley View Playfield Playground Replacement	243,005					243,005	
Vanderbie Playground Replacement	102,194					102,194	
Countryside Playground Replacement					110,000	110,000	
River Ridge Playground Replacement					100,000	100,000	
Tarnhill Playground Replacement					100,000	100,000	
Sunrise Playground Replacement					130,000	130,000	
West Bush Lake #1 Playground Replacement					90,000	90,000	
Northcrest Playground	104,310					104,310	

Department	2017	2018	2019	2020	2021	Total	Future
Category	2017	2010	2017	2020	2021	Total	I uture
Sub-Total	1,338,112				530,000	1,868,112	
Playgrounds and Playlots							
Tennis/Bball/Pickleball Recons,Recoating & Fencing	141,170	100,000			160,000	401,170	3,653,17
Neighborhood Enhancement Park Improvements	300,000					300,000	
Westwood Pickleball Courts Expansion	195,503					195,503	
City/School Joint Projects	150,000	150,000		150,000	150,000	600,000	2,450,000
Miscellaneous Park Improvements & Equipment	50,000	50,000	65,000	65,000	65,000	295,000	1,500,000
Sub-Total	836,673	300,000	65,000	215,000	375,000	1,791,673	7,603,175
Recreation Facilities							
BIG Miscellaneous Improvements & Equipment	50,000	60,000	50,000		60,000	220,000	975,000
BIG Rink #1 Seating			60,000			60,000	
BIG Electric Zamboni & Battery Replacement	118,000			135,000	135,000	388,000	450,000
BIG Paint Rink #1 Ceiling		80,000				80,000	
BIG Concrete Replacement Rink #1		50,000				50,000	
BIG #3 Cooling Tower			60,000			60,000	
BIG Rink #1 Cooling Tower				60,000		60,000	
Sub-Total	168,000	190,000	170,000	195,000	195,000	918,000	1,425,000
Regional Parks							
Parking Lot Lighting Improvements	163,774	50,000				213,774	2,516,488
Normandale Lake Maintenance Bldg. Reconsctruction				560,000		560,000	
Sub-Total	163,774	50,000		560,000		773,774	2,516,488
Trails							
MN River DNR State Trail Connections/Improv.				185,000		185,000	1,453,815
Sub-Total				185,000		185,000	1,453,815
<u>Valley View</u>							
Valley View Softball Field #2 Improvements		56,275				56,275	
Sub-Total		56,275				56,275	
Department Total:	2,631,559	2,840,275	891,000	2,070,000	1,165,000	9,597,834	15,039,878
GRAND TOTAL	2,631,559	2,840,275	891,000	2,070,000	1,165,000	9,597,834	15,039,878

2017 thru 2021

		Department	Park Development
City of Bl	loomington, MN	Contact	Randy Quale
Due to at #	PD-03-022	Туре	Community Amenities
Project #		Useful Life	15-20 years
Project Name	Brye Playground Replacement		Playground Replacement
		Priority	1
		Total Project Cost:	\$90,230
Description			
Replace playgre	ound equipment that meets current safety and accessibility standa	rds (\$60,000), replace playground woo	od border with concrete
	0), grading (\$5,000), bike racks (\$800), two picnic tables (\$1,800), two benches (\$1,300), construction	management (\$2,651) and
contingency (\$	8,679).		

Justification

Replace playground with equipment that meets current safety and accessibility standards. Current equipment is reaching its useful life expectancy of 25 years (current equipment installed in 1991.)

Expenditures		2017	2018	2019	2020	2021	Total
Construction		90,230					90,230
	Total	90,230					90,230
Funding Sources		2017	2018	2019	2020	2021	Total
Charter Bonds		90,230					90,230
	Total	90,230					90,230

2017 thru 2021

. . . .

.

City of B	loomington, MN	•	Park Development Randy Quale
Project # Project Name	PD-03-026 W. Bush Lake Parking Lot Reconstruction & Lighting		Community Amenities 25+ years
		Priority	1
Description		Total Project Cost:	\$1,700,000

Reconstruct parking lot, driveways, boat ramp, install lighting and make associated storm water management improvements. The overall construction costs for the north and south lots include: 160,434 sq. ft. at \$5.60 (\$898,431), lighting (\$270,400), design/engineering costs (25% of construction costs = \$292,208), contingency (15% of construction costs = \$219,156), and miscellaneous costs (\$19,850) for a total of \$1,700,000. The project is proposed to be funded through Metropolitan Council and State grants for the Metro Regional Park system. The project will be completed in two phases with the south lot starting in 2016 (\$1,062,000) and the north lot in 2018. (\$638,000).

Justificat	tion							
Repair exis	sting bituminous parking lot	s that are reaching i	ts useful life expe	ectancy. Improv	e water quality	of parking lot r	runoff.	
Prior	Expenditures	2017	2018	2019	2020	2021	Total	

1,062,000	Construction		638,000				638,000
Total	Total		638,000				638,000
Prior	Funding Sources	2017	2018	2019	2020	2021	Total
1,062,000	State & Met Council Grants & Funds		638,000				638,000
Total	Total		638,000				638,000

5-Year C	P	2017 thru 2021	Department	Park Development
City of B	loomington, MN			Randy Quale
Project #	PD-05-003		Туре	Environmental Sustainability- Community Amenities
Project Name	Natural Resource Restorations		Useful Life	25+ years
			Category	All Parks
			Priority	1
Description		Tot	al Project Cost:	\$1,329,000

Tree plantings, invasive species removal, prairie restorations, etc. Project listed to occur for \$50,000 in 2017, \$55,000 in 2018, \$65,000 in 2019 - 2021. An additional \$975,000 is needed in the future (\$65,000 per year 2022-2036).

Justification

Maintain and improve the City's natural resources.

Prior	Expenditures	2	017	2018	2019	2020	2021	Total	Future
54,000	Construction		50,000	55,000	65,000	65,000	65,000	300,000	975,000
Total	То	tal	50,000	55,000	65,000	65,000	65,000	300,000	Total
Prior	Funding Sources	2	017	2018	2019	2020	2021	Total	Future
Prior 54,000	Funding Sources 4400 Park Development	2	50,000	2018 55,000	2019	2020 65,000	2021 65,000	Total 235,000	Future 975,000
		2	-		2019 65,000		-		

5-Year C	IP 2	017 thru 2021	Park Development
City of B	loomington, MN		Randy Quale
D		Туре	Community Amenities
Project # Project Name	PD-06-001 Tennis/Bball/Pickleball Recons,Recoating &	Fencing Useful Life	5-30 years
		Category	Playgrounds and Playlots
		Priority	1
Description		Total Project Cost:	\$4,204,345

Reconstruct, recoat and replace fencing on the City's tennis and basketball courts. Project listed to occur in 2017 (\$141,170) at Sunrise Park), 2018 (\$100,000) and 2021 (\$160,000) in the City 2017-2021 CIP. Project proposed to continue in future from 2022-2036 (15 years @ \$243,545 average per year = \$3,653,175).

|--|--|--|--|--|

Renovate existing facilities that have reached their useful life. Continue to provide quailty tennis and basketball facilities for park users.

Prior	Expenditures		2017	2018	2019	2020	2021	Total	Future
150,000	Construction		141,170	100,000			160,000	401,170	3,653,175
Total	T	'otal	141,170	100,000			160,000	401,170	Total
Prior	Funding Sources		2017	2018	2019	2020	2021	Total	Future
Prior 150,000	Funding Sources 4400 Park Development		2017	2018 100,000	2019	2020	2021	Total 100,000	Future 3,653,175
			2017 141,170		2019	2020	2021 160,000		

5-Year CIF	P 2017 thru 2021	Department	Park Development
City of Blo	pomington, MN	•	Randy Quale
•	PD-07-010 Valley View Softball Field #2 Improvements	Type Useful Life	Community Amenities
		Category	Valley View
		Priority	1
Description	To	tal Project Cost:	\$56,275

field.

Justification

Improve playability and safety for field users.

Expenditures		2017	2018	2019	2020	2021	Total
Other			56,275				56,275
	Total		56,275				56,275
Funding Sources		2017	2018	2019	2020	2021	Total
4400 Park Developmen	t		56,275				56,275
	Total		56,275				56,275

5-Year Cl	P	2017 thru 2021	Denartment	Park Development
City of Bl	loomington, M	Ν	-	Randy Quale
Project # Project Name	PD-07-016 Bloomington Cer	nter for the Arts Storage	Type Useful Life Category	Other
Description		Tota	Priority al Project Cost:	
Construct 2,000) square foot storage are	ea at \$241/s.f. for BCA operations.		
Justification				
Location to be	determined; possibly no	ortheast corner of building.		

Expenditures		2017	2018	2019	2020	2021	Total
Construction			561,000				561,000
	Total		561,000				561,000
Funding Sources		2017	2018	2019	2020	2021	Total
6500 Art Center			561,000				561,000
	Total		561,000				561,000

5-Year Cl	IP		2017 thru 2021	Denartment	Park Development
City of Rl	loomington, M	Ν		_	Randy Quale
		± 1			-
Project #	PD-07-068			Туре	Community Amenities
Project Name	Moir Picnic Shel	ter Roof Replacement		Useful Life	20 years
				Category	Community Parks
				Priority	1
T		1		Total Project Cost:	\$100,000
Description					
Replace picnic	shelter roof that has rea	ached its useful life.			
		ached its useful life.			
Justification]			
Justification		ached its useful life.	or large picnic gatherings.		
Justification]	or large picnic gatherings.		
Justification]	or large picnic gatherings.		
Justification]	or large picnic gatherings.		
Justification]	or large picnic gatherings.		

Expenditures		2017	2018	2019	2020	2021	Total
Construction				100,000			100,000
	Total			100,000			100,000
Funding Sources		2017	2018	2019	2020	2021	Total
Charter Bonds				100,000			100,000
	Total			100,000			100,000

5-Year CIP		2017 thru 2021	Doult Dovolonmont
City of Plo	omington MN	•	Park Development
City of Bio	omington, MN	Contact	Randy Quale
Project # P	PD-07-093	Туре	Community Amenities
Project Name Rhode Island Playground Repla		Useful Life	15-20 years
		Category	Playground Replacement
		Priority	1
		Total Project Cost:	\$90,230
Description			
	grading (\$5,000), bike racks (\$800), two picnic ta	ibility standards (\$60,000), replace playground woo ables (\$1,800), two benches (\$1,300), construction i	

Justification	

Replace playground with equipment that meets current safety and accessibility standards. Current equipment installed in 1991.

Expenditures		2017	2018	2019	2020	2021	Total
Construction		90,230					90,230
	Total	90,230					90,230
Funding Sources		2017	2018	2019	2020	2021	Total
Charter Bonds		90,230					90,230
	Total	90,230					90,230

5-Year CIP 2017 <i>thru</i> 2021				Park Development
City of B	loomington, MN		•	Randy Quale
Project #	PD-09-002		Туре	Community Amenities
Project Name	Bleachers Replacement		Usefu	Life 25+ years
			Category	All Parks
			Priority	1
Description		То	otal Project Cost:	\$1,091,400

Purchase new bleachers that meet current State safety codes to replace those that are reaching their useful life. Also install new concrete pads under bleachers. \$75,000 in 2017. The project will continue through 2036 with 77 bleachers @ \$10,000 (\$770,000), 77 concrete pads @ \$2,000 (\$154,000), plus 10% contingency (\$92,400).

Justification	

Provide bleachers for spectators that meet current State safety codes.

Expenditures	2017	2018	2019	2020	2021	Total	Future
Construction	75,000					75,000	1,016,400
Total	75,000					75,000	Total
Funding Sources	2017	2018	2019	2020	2021	Total	Future
Funding Sources 4400 Park Development	2017 75,000	2018	2019	2020	2021	Total 75,000	Future 1,016,400

5-Year CIP City of Bloomington, MN		2017 thru 2021	Department	Park Development
				Randy Quale
Project #	PD-13-002		Туре	Community Amenities
Project Name	Electronic Reader Board Sign		Useful Life	
			Category	Community Parks
			Priority	2
Description		То	tal Project Cost:	\$150,000
-				

Replace the manual reader board signs at Dred Scott and Valley View Playfields at an estimated cost of \$45,000 per site plus a 10% contingency. In 2021, install electronic reader board sign at Normandale Lake Park - SW corner of Normandale Blvd. & 84th Street (\$50,000).

Justification	
Provide information on Parks and Recr eliminate manual changing of sign lette	reation programs and facilities at two of the City's most heavily used parks. Use of electronic technology will ers, thereby reducing staff costs.

Expenditures		2017	2018	2019	2020	2021	Total	Future
Construction				90,000			90,000	50,000
Contingency				10,000			10,000	Total
	Total			100,000			100,000	•
Funding Sources		2017	2018	2019	2020	2021	Total	Future
Charter Bonds				100,000			100,000	50,000
	Total			100,000			100,000	Total

5-Year C	IP	2017 thru 2021	Department	Park Development
City of Bloomington, MN				Randy Quale
Project #	PD-13-003		Туре	Community Amenities
v	Dred Scott Athletic Field Fencing		Useful Life	
			Category	Dred Scott
			Priority	1
Description		Tota	l Project Cost:	\$391,000

Replace all athletic field fencing installed prior to 1996 (7,200 l.f. of 8' high galvanized chain link fencing with concrete maintenance strip @ 30/1.f.= 216,000, plus new 12' high galvanized chain link backstops on seven fields at \$25,000 = \$175,000).

Justification	
Replace fencing that has reached its us	eful life. Fencing was installed in 1985.

Expenditures		2017	2018	2019	2020	2021	Total
Equipment				391,000			391,000
	Total	Total 391,000					391,000
Funding Sources		2017	2018	2019	2020	2021	Total
Charter Bonds		391,000					391,000
	Total		391,000				391,000

5-Year C	IP	2017 thru 2021				
			Department	Park Development		
City of B	loomington, M	N	Contact	Randy Quale		
Project #	PD-13-005		Туре	Community Amenities		
Project Name		essions/Rest Rms Bldg. Replac.	Useful Life			
Troject Lame	Ditu Deste Cone	colons/ rest rais brug, replac.		Dred Scott		
			Priority	1		
			Total Project Cost:	\$850,000		
Description						
Justification	l					

Expenditures		2017	2018	2019	2020	2021	Total
Construction					850,000		850,000
	Total				850,000		850,000
Funding Sources		2017	2018	2019	2020	2021	Total
Charter Bonds					850,000		850,000
	Total				850,000		850,000

5-Year	CIP			20	17 thru 202			
City of	Bloomington, M	/INI				-	Park Developm	ent
City of	biooningwii, w	111					Randy Quale	
Project #	PD-13-008					Туре	Environmental S	-
Project Nan		ghting In	nprovemen	nts		Useful Life	Community Am	enities
						Category	Regional Parks	
						Priority	1	
Descriptio		_				Total Project Cost:	\$2,830,262	
Justificati Improve lig	on hting to meet City code re	equirement	s, enhance sa	fety and usabili	ty of parking lo	ots for park users.		
Prior	Expenditures		2017	2018	2019	2020 2021	Total	Future
100,000	Construction		163,774	50,000			213,774	2,516,488
Total		Total	163,774	50,000			213,774	Total
Prior	Funding Sources		2017	2018	2019	2020 2021	Total	Future

Prior	Funding Sources	2017	2018	2019	2020	2021	Total	Future
100,000	4400 Park Development		50,000				50,000	2,516,488
Total	Charter Bonds	163,774					163,774	Total
	To	tal 163,774	50,000				213,774	

5-Year CIP 2017 thru 2021 Department Park Development City of Bloomington, MN Contact Randy Quale Community Amenities Туре PD-15-001 Project # Useful Life **Bush Lake Beach Playground Replacement Project Name** Category Playground Replacement Priority 1 Total Project Cost: \$61,595 Description Install playground equipment that meets current safety and accessibility standards (\$56,000), additional sand (\$1,000), construction management (\$1,595) and contingency (\$3,000). Construction management (\$1,595) will be covered through the 2017 General Fund (#160501). **Justification** Replace equipment that was recently removed as it had begun to fail and could not be repaired.

Expenditures		2017	2018	2019	2020	2021	Total
Construction		61,595					61,595
]	Fotal	61,595					61,595
Funding Sources		2017	2018	2019	2020	2021	Total
4400 Park Development		1,595					1,595
6550 Aquatics		60,000					60,000
]	Fotal	61,595					61,595

5-Year CIP 2017 thru 2021 City of Bloomington, MN

City of Bloomington, MN	contact	Randy Quale
D. : 4# DD 15 002	Туре	Community Amenities
	Useful Life	
Project Name Columbus Playground Replacement	Category	Playground Replacement
	Priority	1
Total Pr	oject Cost:	\$90.230
Description		••••

Department Park Development

Replace playground equipment that meets current safety and accessibility standards (\$60,000), replace playground wood border with concrete border (\$10,000), grading (\$5,000), bike racks (\$800), two picnic tables (\$1,800), two benches (\$1,300), construction management (\$2,651) and contingency (\$8,679).

Replace with equipment that meets current safety and accessibility standards. Current equipment was installed in 1991.

Expenditures	2017	2018	2019	2020	2021	Total
Construction	90,230					90,230
Total	90,230					90,230
Funding Sources	2017	2018	2019	2020	2021	Total
						00.000
4400 Park Development	90,230					90,230

5-Year CIP 2017 thru 2021 Department Park Development City of Bloomington, MN Contact Randy Quale Туре **Community Amenities** PD-15-005 Project # **Useful Life Dred Scott Playground Replacement Project Name** Category Playground Replacement Priority 1 Total Project Cost: \$102,194 Description Replace playground equipment to meet current safety and accessibility standards (\$70,000), concrete border (\$10,000), grading (\$5,000), bike racks (\$1,300), two picnic tables (\$1,800), two benches (\$1,300), construction management (\$2,960) and contingency (\$9,834). **Justification** Replace with equipment that meets current safety and accessibility standards. Current equipment was installed in 1991.

Expenditures		2017	2018	2019	2020	2021	Total
Construction		102,194					102,194
	Total	102,194					102,194
Funding Sources		2017	2018	2019	2020	2021	Total
Charter Bonds		102,194					102,194
	Total	102,194					102,194

5-Year CIP 2017 thru 2021 Department Park Development City of Bloomington, MN Contact Randy Quale Community Amenities Туре PD-15-006 Project # Useful Life **Kelly Playground Replacement Project Name** Category Playground Replacement Priority 1 Total Project Cost: \$146,220 Description Replace playground equipment to meet current safety and accessibility standards (\$110,000, concrete border (\$14,000), grading (\$4,000), construction management (\$4,140) and contingency (\$14,080). **Justification** Replace playground with equipment that meets current safety and accessibility standards. Current equipment is reaching its useful life expectancy of 25 years (current equipment installed in 1991.)

Expenditures		2017	2018	2019	2020	2021	Total
Construction		146,220					146,220
	Total	146,220					146,220
Funding Sources		2017	2018	2019	2020	2021	Total
Charter Bonds		146,220					146,220
	Total	146,220					146,220

5-Year CIP 2017 thru 2021 Department Park Development City of Bloomington, MN Contact Randy Quale Community Amenities Туре PD-15-007 Project # Useful Life **McAndrews Plagyround Replacement Project Name** Category Playground Replacement Priority 1 Total Project Cost: \$84,640 Description Replace playground equipment to meet current safety and accessibility standards (\$60,000), concrete border (\$10,000), grading (\$4,000), construction management (\$2,500) and contingency (\$8,140).

Justification

Expenditures	2017	2018	2019	2020	2021	Total
Expenditures Construction	2017 84,640	2018	2019	2020	2021	Total 84,640

Replace playground with equipment that meets current safety and accessibility standards. Current equipment is reaching its useful life expectancy

Funding Sources		2017	2018	2019	2020	2021	Total
Charter Bonds		84,640					84,640
	Total	84,640					84,640

5-Year CIP 2017 thru 2021 Department Park Development City of Bloomington, MN Contact Randy Quale Community Amenities Туре PD-15-008 Project # Useful Life **Running Park Building Replacement Project Name** Category Community Parks Priority 1 Total Project Cost: \$990,000 Description Replace the existing building with a new building that will feature ADA-compliant rest rooms, warming house for outdoor skating, meeting rooms, office and kitchenette. **Justification** Replace an outdated building that has reached its useful life expectancy (50+ years). Upgrade the building facilities to meet ADA standards and better serve the current needs of the community.

Expenditures		2017	2018	2019	2020	2021	Total
Construction			990,000				990,000
	Total		990,000				990,000
Funding Sources		2017	2018	2019	2020	2021	Total
Charter Bonds			990,000				990,000
	Total		990,000				990,000

5-Year CIP 2017 thru 2021 Department Park Development City of Bloomington, MN Randy Quale Contact Туре **Community Amenities** PD-15-009 Project # **Useful Life Project Name Effa Playground Replacement** Category Playground Replacement Priority 1 Total Project Cost: \$90,230 Description Replace playground equipment that meets current safety and accessibility standards (\$60,000), replace playground wood border with concrete border (\$10,000), grading (\$5,000), bike racks (\$800), two picnic tables (\$1,800), two benches (\$1,300), construction management (\$2,651) and contingency (\$8,679). Justification Replace playground with equipment that meets current safety and accessibility standards. Current equipment is reaching its useful life expectancy of 25 years (current equipment installed in 1991.)

Expenditures	2017	2018	2019	2020	2021	Total
Construction	90,230					90,230
Total	90,230					90,230
Funding Sources	2017	2018	2019	2020	2021	Total
4400 Park Development	90,230					90,230

5- Y ear C.	Ir	2017 thru 2021	partment	Park Development
City of B	loomington, M			Randy Quale
Project #	PD-15-010	Us	Type eful Life	Community Amenities
Project Name	Running Playgro	ounds Replacement	Category	Playground Replacement
			Priority	1
Description		Total Proje	ect Cost:	\$133,034
Justification				
	round with equipment th			

Expenditures		2017	2018	2019	2020	2021	Total
Construction		133,034					133,034
	Total	133,034					133,034
Funding Sources		2017	2018	2019	2020	2021	Total
Charter Bonds		133,034					133,034
	Total	133,034					133,034

5-Year CIP 2017 thru 2021 Department Park Development City of Bloomington, MN Contact Randy Quale Туре **Community Amenities** PD-15-011 Project # **Useful Life** Valley View Playfield Playground Replacement **Project Name** Category Playground Replacement Priority 1 Total Project Cost: \$243,005 Description Replace playground equipment to meet current safety and accessibility standards (\$190,000), concrete borders (\$20,000), grading (\$5,000), construction management (\$6,143) and contingency (\$21,862). **Justification** Replace playground with equipment that meets current safety and accessibility standards. Due to heavy use at this site, the current equipment is reaching its useful life expectancy at just 22 years, versus the typical 25 years (current equipment installed in 1996.)

Expenditures		2017	2018	2019	2020	2021	Total
Construction		243,005					243,005
	Total	243,005					243,005
Funding Sources		2017	2018	2019	2020	2021	Total
Charter Bonds		243,005					243,005
	Total	243,005					243,005

Description

2017 thru 2021

City of Bloomington, MN

Project #PD-15-012Project NameMN River DNR State Trail Connections/Improv.

DepartmentPark DevelopmentContactRandy QualeTypeCommunity AmenitiesUseful LifeTrailsPriority2

Total Project Cost: \$1,638,815

Provide safe and efficient connections to the Minnesota River Valley via on-road and off-road facilities connecting to Bloomington's Alternative Transportation System.

-Wayfinding and Signage: Design and install a wayfinding signage system in the areas leading to both the major and minor trailheads connecting to the MN River Valley and State Trail

-Cedar Avenue: Complete the trail connection from the Nokomis-MN River Regional Trail between Old Shakopee Road and the Old Cedar Avenue Bridge trailhead

-Lyndale Trailhead (Sorenson Boat Launch): Provide a vital 35W bike connection between Bloomington and Burnsville by installing amentities, signage and a bike lane to the north of the Lyndale Avenue trailhead.

-US Fish and Wildlife Headquarters Trailhead Area: Provide kiosk, signage, biking amenities, and bike lanes in the area leading to this trailhead

-Mound Springs Trailhead: Provide trail access, signage, parking and other amenities at this trailhead

Justification	

Expenditures	2017	2018	2019	2020	2021	Total	Future
Design and Construction				185,000		185,000	1,453,815
Total				185,000		185,000	Total
Funding Sources	2017	2018	2019	2020	2021	Total	
4400 Park Development				185,000		185,000	_
Total				185,000		185,000	

	11		Department	Park Development
City of B	loomington, M	N	Contact	Randy Quale
Project #	PD-15-013		Type Useful Life	Community Amenities
Project Name	Vanderbie Playg	round Replacement	Category	Playground Replacement
			Priority	1
Description		Tota	l Project Cost:	\$102,194
(* 1,2 00),		wo benches (\$1,300), construction management (\$2,960), and con	<u>g</u> eney (05,0	
Justification				
		at meets current safety and accessibility standards. Due to the use pectancy at just 22 years, versus the typical 25 years (current equi		

Expenditures	2017	2018	2019	2020	2021	Total
Construction	102,194					102,194
Total	102,194					102,194
Funding Sources	2017	2018	2019	2020	2021	Total
4400 Park Development	102,194					102,194
Total	102,194					102,194

		Department	Park Development
City of B	loomington, MN	Contact	Randy Quale
Project # Project Name	PD-16-004 Neighborhood Enhancement Park Improvements	Type Useful Life Category Priority	Community Amenities Playgrounds and Playlots 1
Description	Total	l Project Cost:	\$300,000
·	nprovements at Wright's Lake Park that may include: playground replacement, playgroun work, benches, bike racks, picnic tables and picnic shelter (\$265,250), construction managed and picnic shelter (\$265,250).		

Justification	
of 25 years (current equipment installe	at meets current safety and accessibility standards. Current equipment is reaching its useful life expectancy d in 1991.) Make other park improvements to enhance the facilities for use by the community. The atalyst for neighborhood renewal and pride.

Expenditures	2017	2018	2019	2020	2021	Total
Construction	300,000					300,000
Total	300,000					300,000
Funding Sources	2017	2018	2019	2020	2021	Total
4200 Capital & Strategic Priorities	300,000					300,000
Total	300,000					300,000

Description

2017 thru 2021

City of Bloomington, MN

Project #	PD-17-001	Туре
		Useful Life
Project Name	BIG Miscellaneous Improvements & Equipment	Category

DepartmentPark DevelopmentContactRandy QualeTypeCommunity AmenitiesUseful Life15+ yearsCategoryRecreation FacilitiesPriority1

Total Project Cost: \$1,195,000

Miscellaneous improvements and equipment for the Bloomington Ice Garden that individually fall below the \$50,000 threshold for inclusion in the City CIP. Potential projects include zamboni battery replacement, security camera system, boiler replacements, matting, benches, lighting, desuperheaters, desiccant wheels, sidewalk updates and miscellaneous equipment. Project listed to occur for \$50,000 in 2017, \$60,000 in 2018, \$50,000 in 2019 and \$60,000 in 2021. The project is listed to continue in 2022 - 2036 at \$65,000 per year.

Justification

Replace outdated equipment and enhance the facility to improve usage, energy efficiency and safety for users and staff.

Expenditures		2017	2018	2019	2020	2021	Total	Future
Design and Constructi	on	50,000	60,000	50,000		60,000	220,000	975,000
	Total	50,000	60,000	50,000		60,000	220,000	Total
E P		2017	2018	2019	2020	2021	Total	Future
Funding Sources		2017	2010	2019	2020	2021	Total	ruturt
6450 Ice Garden		50,000	60,000	50,000	2020	60,000	220,000	975,000

	IP	2017 thru 2021	nartment	Park Development
City of B	loomington, MN		•	Randy Quale
Project # Project Name	PD-17-003 BIG Rink #1 Seating			40+ Years Recreation Facilities
Description Upgrade the se	ating in Rink #1 and bead blast	Total Proj and reseal the cement in the bleacher area.	ect Cost:	\$60,000
Justification				

Expenditures	201	7 201	8 2019	2020	2021	Total
Design and Construction	n		60,00	00		60,000
То	Total		60,00	00		60,000
Funding Sources	201	7 201	8 2019	2020	2021	Total
6450 Ice Garden			60,00	00		60,000
	Total		60,00	00		60,000

2017 thru 2021

City of Bloomington, MN

Project #	PD-17-008
Project Name	BIG Electric Zamboni & Battery Replacement

Department	Park Development
Contact	Randy Quale
Type Useful Life	Community Amenities 15+ years
Category Priority	Recreation Facilities
rnorny	1

Total Project Cost: \$838,000

 Description

 Replace zamobnis and zamboni batteries that are reaching their useful life. Project listed to occur for \$118,000 in 2017 (replaces the 1997 model), \$135,000 in 2020 (replaces the 1999 model and battery) and \$135,000 in 2021 (replaces the 2002 model and battery).

 This project is listed to continue in 2022-2036 at \$150,000 every 5 years.

 Justification

 Current zamboni equipment is reaching its useful life expectancy.

Expenditures		2017	2018	2019	2020	2021	Total	Future
Equipment		118,000			135,000	135,000	388,000	450,000
	Total	118,000			135,000	135,000	388,000	Total
Funding Sources		2017	2018	2019	2020	2021	Total	Future
Funding Sources6450 Ice Garden		2017 118,000	2018	2019	2020 135,000	2021 135,000	Total 388,000	Future 450,000

5-Year CIP			2017 thru 2021	Department	Park Development
City of B	loomington, M	N		-	Randy Quale
Project # Project Name	PD-17-009 BIG Paint Rink #	[#] 1 Ceiling		Type Useful Life	Community Amenities 15+ years Recreation Facilities
Description				Total Project Cost:	\$80,000
xemove the ex	distung Low-E ceiling pa	mers, repaint certing and	bar joists and replace ceiling panels	s.	
Justification			64 11 11 4 41	0.4 0 114	
Paint is deterio	orating, and project will	improve the useful life of	f the ceiling and improve the asethio	cs of the facility.	

Expenditures		2017	2018	2019	2020	2021	Total
Design and Construction			80,000				80,000
	Total		80,000				80,000
Funding Sources		2017	2018	2019	2020	2021	Total
6450 Ice Garden			80,000				80,000
	Total		80,000				80,000

5-Year CIP 2017 thru 2021 Department Park Development City of Bloomington, MN Contact Randy Quale Type Community Amenities PD-17-010 Project # Useful Life 15+ years **BIG Concrete Replacement Rink #1 Project Name Category** Recreation Facilities **Priority** 1 Total Project Cost: \$50,000 Description Replace cement sidewalk outside the front of Rink #1 including the removal of circular flowers beds and addition of landscaping, foilage and new flower beds to improve the asethics of the facility. Justification Eliminate main entrance confusion for users and eliminate current tripping hazards.

Expenditures		2017	2018	2019	2020	2021	Total
Design and Construction			50,000				50,000
	Total		50,000				50,000
Funding Sources		2017	2018	2019	2020	2021	Total
6450 Ice Garden			50,000				50,000
	Total		50,000				50,000

2017 thru 2021	Department	Park Development
	-	Randy Quale
	Useful Life	Recreation Facilities
Το	tal Project Cost:	\$60,000
d its life expectancy.		
-	To	Department Contact Type Useful Life Category Priority Total Project Cost:

Expenditures		2017	2018	2019	2020	2021	Total
Design and Construction			60,000			60,000	
	Total			60,000			60,000
Funding Sources		2017	2018	2019	2020	2021	Total
6450 Ice Garden				60,000			60,000
	Total			60,000			60,000

5-Year CI	P		20	17 thru 2021	Department	Park Development
City of Bl	oomington, M	Ν			-	Randy Quale
Project # Project Name	PD-17-012 BIG Rink #1 Coo	oling Tower			Useful Life	Recreation Facilities
Description					Total Project Cost:	\$60,000
epiace the coo	oling tower at Rink #1.					
Justification						
urrent equipm	nent was installed in 19	97 and has reached its life	e expectancy.			
F	vnenditures	2017	2018	2019	2020 2021	Total

Expenditures		2017	2018	2019	2020	2021	Total
Design and Constructi	on				60,000		60,000
	Total				60,000		60,000
Funding Sources		2017	2018	2019	2020	2021	Total
6450 Ice Garden					60,000		60,000
	Total				60,000		60,000

~			Department	Park Development
City of B	ity of Bloomington, MN Corr oject # PD-17-013 T oject Name Countryside Playground Replacement Category Prior Prior			Randy Quale
Droject #	DD 17 012		Туре	Community Amenities
, i i i i i i i i i i i i i i i i i i i			Useful Life	30+ years
Project Name	Countryside Play	ground Replacement	Category	Playground Replacement
			Priority	1
		To	tal Project Cost:	\$110,000
Description				
Justification	L			

Expenditures		2017	2018	2019	2020	2021	Total
Design and Construction	on					110,000	110,000
	Total					110,000	110,000
Funding Sources		2017	2018	2019	2020	2021	Total
Charter Bonds						110,000	110,000
	Total					110,000	110,000

			Department	Park Development
City of B	loomington, M	N	Contact	Randy Quale
Project # Project Name	PD-17-014 River Ridge Play	ground Replacement	Type Useful Life Category	Community Amenities 30+ years Playground Replacement
			Priority	1
Description		Total	Project Cost:	\$100,000
Justification				

Expenditures		2017	2018	2019	2020	2021	Total
Design and Construction	on					100,000	100,000
	Total					100,000	100,000
Funding Sources		2017	2018	2019	2020	2021	Total
Charter Bonds						100,000	100,000
						100.000	100,000

			Department	Park Development
City of B	loomington, M	Ν	Contact	Randy Quale
Project # PD-17-015 Project Name Tarnhill Playg		und Replacement	Type Useful Life Category Priority	30+ years Playground Replacement
Description		Total	Project Cost:	\$100,000
		00), replace playground wood border with concrete border (\$12,50 n/construction management (\$6,912) and contingency (\$6,912).	DU), DIKE FACKS	(\$800), two picnic tables
T		1		
Justification		at meets current safety and accessibility standards.		

Expenditures		2017	2018	2019	2020	2021	Total
Design and Construction	on					100,000	100,000
	Total					100,000	100,000
Funding Sources		2017	2018	2019	2020	2021	Total
Charter Bonds						100,000	100,000
	Total					100,000	100,000

	11			Department	Park Development
City of B	loomington, M	N		Contact	Randy Quale
Project # Project Name	PD-17-016 Sunrise Playgrou	und Replacement		Type Useful Life Category	•
				Priority	
Description		1	Το	tal Project Cost:	\$130,000
(\$1,800), two l	benches (\$1,300), desig	n/construction management (\$	9,032) and contingency (\$8,068).		
Justification	l]			
Replace playg	round with equipment th	hat meets current safety and ac	cessibility standards.		
Replace playg	round with equipment th	hat meets current safety and ac	cessibility standards.		
Replace playg	round with equipment th	hat meets current safety and ac	cessibility standards.		

Expenditures		2017	2018	2019	2020	2021	Total
Design and Construction	on					130,000	130,000
	Total					130,000	130,000
Funding Sources		2017	2018	2019	2020	2021	Total
Charter Bonds						130,000	130,000
	Total					130,000	130,000

		Department	Park Development
City of Bloomington, N	IN	Contact	Randy Quale
Project # PD-17-017		Туре	Community Amenities
	41 Discovered Deple com and	Useful Life	30+ years
Project Name West Bush Lak	e #1 Playground Replacement	Category	Playground Replacement
		Priority	1
Description		Total Project Cost:	\$90,000
Justification			
]		
Replace playground with equipment	that meets current safety and accessibility standards.		
Replace playground with equipment	that meets current safety and accessibility standards.		
Replace playground with equipment	that meets current safety and accessibility standards.		

Expenditures		2017	2018	2019	2020	2021	Total
Design and Construction	on					90,000	90,000
	Total					90,000	90,000
Funding Sources		2017	2018	2019	2020	2021	Total
Charter Bonds						90,000	90,000
	Total					90,000	90,000

5-Year CIP		2017 thru 2021	
		•	ent Park Development
City of B	loomington, M	IN Cont	act Randy Quale
Project # PD-99-001 Project Name Normandale Lak		te Maintenance Bldg. Reconsctruction Categories	 pe Community Amenities ife 25+ years ry Regional Parks ity 1
		Total Project Co	st: \$560,000
Description			
	ng a-frame restrooms bu	ilding south of Chalet Road parking lot with new restrooms that meet ADA r	
Replace existin			

Expenditures	2017	2018	2019	2020	2021	Total
Construction				560,000		560,000
	Total			560,000		560,000
Funding Sources	2017	2018	2019	2020	2021	Total
Federal Grants & Funds				560,000		560,000
	Total			560,000		560,000

		Depar	tment	Park Development
City of B	loomington, M	N	ontact	Randy Quale
Project # Project Name	PD-99-008 Westwood Pickle	Usefu	Type Il Life	Community Amenities 15-20 years
Troject Name Westwood Trekte		egory iority	Playgrounds and Playlots 2	
Description		Total Project	Cost:	\$195,503
		nd three western pickleball courts into eight pickleball courts. Reconstru,000), construction management (\$5,043) and contingency (\$15,460).	000	ns (#175,000 <i>)</i> , pickleban
Justification	l			

Expenditures		2017	2018	2019	2020	2021	Total
Construction		195,503					195,503
	Total	195,503					195,503
Funding Sources		2017	2018	2019	2020	2021	Total
Charter Bonds		195,503					195,503
	Total	195,503					195,503

5-Year CIP 2017 thru 2021 City of Bloomington, MN Department Park Development Project # PD-99-062 Type Community Amenities Project Name City/School Joint Projects Department 1 Description Total Project Cost: \$3,190,000

Work with School District on capital improvement projects (ballfield improvements, playground replacements, etc.) Split cost of project 50%-50% with the School District. Projects listed to occur in 2017 (\$150,000 at Valley View Elementary School), 2018 (\$150,000), 2020 (\$150,000) and 2021(\$150,000) in City 2017-2021 CIP. An additional \$2,625,000 is needed in Future (\$175,000 per year from 2022-2036).

Replace or enhance park equipment at School sites. Share expense with the School District.

Prior	Expenditures	2017	2018	2019	2020	2021	Total	Future
140,000	Construction	150,000	150,000		150,000	150,000	600,000	2,450,000
Total	Total	150,000	150,000		150,000	150,000	600,000	Total
Prior	Funding Sources	2017	2018	2019	2020	2021	Total	Future
140,000	4400 Park Development				75,000	75,000	150,000	2,450,000
Total	Charter Bonds	75,000	75,000				150,000	Total
	Local Government Funds & Grants	75,000	75,000		75,000	75,000	300,000	
	Total	150,000	150,000		150,000	150,000	600,000	_

2017 thru 2021

			Department	Park Development
City of B	loomington, M	N	Contact	Randy Quale
Project #	PKMPIE		Туре	Community Amenities
•			Useful Life	Varies
Project Name	Miscellaneous Pa	rk Improvements & Equipment	Category	Playgrounds and Playlots
			Priority	1
			Total Project Cost:	\$1,845,000
Description				

Miscellaneous park improvement projects and equipment that individually fall below the \$50,000 threshold for inclusion in the City CIP. Potential projects include picnic tables, benches, site furnishings, fencing, remote control systems for athletic field lighting systems and miscellaneous equipment. Project listed to occur for \$50,000 in 2017, \$50,000 in 2018, \$65,000 in 2019, \$65,000 in 2020 and \$65,000 in 2021. The project is listed to continue in 2022 - 2036 at \$100,000 per year.

Justification	
Replace outdated equipment and enha	nce park system to improve usage and safety for park users.

Prior	Expenditures	2017	2018	2019	2020	2021	Total	Future
50,000	Construction	50,000	50,000	65,000	65,000	65,000	295,000	1,500,000
Total	Total	50,000	50,000	65,000	65,000	65,000	295,000	Total
Prior	Funding Sources	2017	2018	2019	2020	2021	Total	Future
11101	Funding Sources	2017	2010	2019	2020	2021	Total	ruture
50,000	4400 Park Development	50,000	50,000	65,000	65,000	65,000	295,000	1,500,000

Justification

		Depart	ment	Park Development
City of B	loomington, M	NT		Randy Quale
Project # Project Name	PD-99-064 Northcrest Playg	round Useful Cate		15-20 years Playground Replacement
Description		Total Project (Cost:	\$104,310
replace playgro	ound wood border with	eets current safety and accessibility standards (\$71,100). Remove existing concrete border/retaining wall (\$18,000), bike racks (\$800), two picnic tab nstruction management (\$2,810) and contingency (\$6,000).		

Expenditures	2017	2018	2019	2020	2021	Total
Construction	104,310					104,310
Total	104,310					104,310
Funding Sources	2017	2018	2019	2020	2021	Total
4400 Park Development	104,310					104,310
Total	104,310					104,310

City of Bloomington, MN 5-Year CIP

FUTURE PROJECTS

(2022 and beyond)


Project Name	Department	Project #	Priority	Project Cost
Park Development				
Harrison Playgrd Replace./ Sec. Lighting/Pic.Shel.	Park Development	PD-00-002	2	598,400
Reynolds Improvements	Park Development	PD-00-016	2	372,786
Marsh Lake Trail	Park Development	PD-00-019	2	462,500
Bush Lake Picnic Shelter	Park Development	PD-00-020	3	144,100
Park Reserve Trail Reconstruction	Park Development	PD-00-022	1	6,120,865
Normandale Trail Lighting	Park Development	PD-00-025	3	496,400
Smith Park Improvements	Park Development	PD-02-003	2	1,242,360
Highwood Drive Park Development	Park Development	PD-02-005	3	200,000
James Avenue Playground	Park Development	PD-02-006	2	94,117
Nesbitt Site Development	Park Development	PD-02-009	3	285,000
Normandale Bandshell Improvements	Park Development	PD-02-010	2	205,000
Dred Scott Water Play Area	Park Development	PD-02-012	3	354,750
Normandale Lk-Former Sharratt Property Development	Park Development	PD-02-014	2	122,100
BFAC Playground	Park Development	PD-03-009	2	110,000
Dred Scott Skate Park	Park Development	PD-03-011	3	188,100
Natural Resource Restorations	Park Development	PD-05-003	1	1,329,000
YMCA/Tri-City Skate Park Service Building	Park Development	PD-05-008	3	65,000
Tennis/Bball/Pickleball Recons,Recoating & Fencing	Park Development	PD-06-001	1	4,204,345
Park Shelter Building Replacements	Park Development	PD-06-002	1	12,150,000
Brookside Permeable Parking Lot & Trail Impvs.	Park Development	PD-06-004	3	255,198
Refrig. Outdoor Hockey Rinks	Park Development	PD-07-005	3	3,471,326
Bryant Improvements	Park Development	PD-07-007	3	305,470
BFAC Concessions Area Exp.	Park Development	PD-07-011	2	88,000
BFAC Splash Play Area	Park Development	PD-07-012	2	344,500
Heritage Hills Lacrosse Field	Park Development	PD-07-014	3	775,000
River Ridge Soccer Field Improvements	Park Development	PD-07-015	3	54,500
Forest Glen Trail Improvements	Park Development	PD-07-017	3	124,600
Parker's Picnic Grounds Improvements	Park Development	PD-07-020	3	626,523
Valley View School Baseball Field	Park Development	PD-07-021	3	530,000
Valley View School Lower Softball Field Imp.	Park Development	PD-07-022	3	265,000
Valley View School Upper Softball Field Imp.	Park Development	PD-07-023	3	425,000
Park Trail Improvements	Park Development	PD-07-024	1	4,665,789
BFAC In-Pool Lighting	Park Development	PD-07-025	2	143,000
Central & Moir Trail and Bridge Reconstruction	Park Development	PD-07-029	1	1,796,399
Central Trailhead and Parking Lot	Park Development	PD-07-030	3	187,000
Playground Replacements	Park Development	PD-07-032	1	3,840,750
Dred Scott Picnic Shelter	Park Development	PD-07-034	2	175,000
Hampshire Hills Picnic Shelter	Park Development	PD-07-039	2	60,000
Heritage Hills Skate Park	Park Development	PD-07-040	3	188,100
Jefferson High School Field Improvements	Park Development	PD-07-043	3	325,000
Kennedy High School Field Improvements	Park Development	PD-07-044	3	257,500
Lincoln Stadium Dome	Park Development	PD-07-045	3	2,121,800
Mound Springs Redevelopment	Park Development	PD-07-048	3	78,800
Normandale Lake Playground	Park Development	PD-07-052	2	94,600
Northcrest Park Improvements	Park Development	PD-07-053	2	267,340

Project Name	Department	Project #	Priority	Project Cost
Oak Grove Improvements	Park Development	PD-07-054	3	157,308
Olson Middle School Field Improvements	Park Development	PD-07-055	3	200,000
Pond-Dakota Replica Log House	Park Development	PD-07-056	3	350,000
St. Bonaventure Softball Field Renovation	Park Development	PD-07-063	3	1,591,350
Dred Scott Baseball Field #1 Press Box	Park Development	PD-07-065	3	250,000
Jefferson High School Baseball Field Imp.	Park Development	PD-07-067	3	257,500
Tretbaugh Park Improvements	Park Development	PD-07-069	3	247,106
Bleachers Replacement	Park Development	PD-09-002	1	1,091,400
Valley View Ballfield Improvements	Park Development	PD-09-003	1	58,000
Running Park Improvements	Park Development	PD-10-005	3	128,750
Goldman Property Trail Improvements	Park Development	PD-10-007	3	259,504
Park Reserve Stairways Reconstruction	Park Development	PD-10-010	1	51,500
Picnic Tables, Benches & Site Furnishings	Park Development	PD-10-011	1	225,000
Southglen Field Improvements	Park Development	PD-10-013	2	67,000
West Bush Lake Prairie Restoration	Park Development	PD-10-015	3	50,000
Columbus Picnic Shelter	Park Development	PD-10-016	2	60,000
Park Reserve New Trail Construction	Park Development	PD-10-017	2	1,229,864
Park Reserve Bridge Replacements	Park Development	PD-10-018	1	750,000
Oxboro Improvements	Park Development	PD-10-019	2	60,242
Electronic Reader Board Signs	Park Development	PD-11-006	2	50,000
BFAC 2nd Water Slide	Park Development	PD-12-001	2	531,300
BFAC Equipment	Park Development	PD-12-002	2	125,000
Portable Ballfield Outfield Fencing	Park Development	PD-12-005	2	54,000
Dred Scott Athletic Field Lighting	Park Development	PD-13-004	1	2,465,507
Parking Lot and Driveway Reconstruction	Park Development	PD-13-007	1	7,270,178
Parking Lot Lighting Improvements	Park Development	PD-13-008	1	2,830,262
Mobile Electronic Display Board	Park Development	PD-13-010	3	51,500
Parking Lot Lighting Improvements	Park Development	PD-13-011	1	2,516,488
Valley View Picnic Shelter	Park Development	PD-13-013	3	105,875
Bicycle Pump Track	Park Development	PD-14-001	3	103,000
Bill Warren Trail	Park Development	PD-14-002	3	248,400
BBQ Grills Replacement	Park Development	PD-16-001	1	54,000
BFAC Reconstruction	Park Development	PD-16-002	1	12,000,000
Brookside Soccer Field Improv.	Park Development	PD-16-003	3	80,000
Cedarcrest Water Play Area Replacement	Park Development	PD-16-005	1	300,000
Central & Moir Scenic Overlook	Park Development	PD-16-006	3	70,000
Central & Moir Stairs Reconstruction	Park Development	PD-16-007	1	150,000
Chemical Toliet Enclosures	Park Development	PD-16-008	3	50,000
Fishing Pier Replacement	Park Development	PD-16-009	1	120,000
Girls Softball Complex Devleopment	Park Development	PD-16-010	3	2,860,000
Hrbket Fields Netting System	Park Development	PD-16-011	1	90,500
Moir Disc Golf Replacement/Expansion	Park Development	PD-16-012	1	100,000
Park Reserve Group Camp Lodge	Park Development	PD-16-013	3	2,000,000
Valley View Skate Park Replacement	Park Development	PD-16-014	1	172,500
Valley View Softball Fields Lighting	Park Development	PD-16-015	1	300,000
Normandale Trail Lighting Chalet to Bandshell	Park Development	PD-16-016	1	147,400
BIG Miscellaneous Improvements & Equipment	Park Development	PD-17-001	1	1,195,000
Ice Garden Rink #2 Viewing Area	Park Development	PD-17-002	1	190,000
Ice Garden Rink #3 Entrance Canopy	Park Development	PD-17-002	1	170,000
Ice Garden Rink #3 Roof Replacement	Park Development	PD-17-005	1	410,000
Ice Garden Rink #1 Snack Bar Remodel	Park Development	PD-17-005 PD-17-006	2	50,000
Ice Garden Locker Room Improvements	Park Development	PD-17-000 PD-17-007	2	2,226,400
		PD-17-007 PD-17-018	1	
84th Street Ped Bridge Retaining Walls Replacement	Park Development			350,000
Ice Garden Indoor Turf	Park Development	PD-17-019	3	90,000
Ice Garden Matting West Lobby Areas	Park Development	PD-17-020	1	220,000
Ice Garden Furnace Cube Replacements Rink #2	Park Development	PD-17-021	1	60,000

Project Name	Department	Project #	Priority	Project Cost
Ice Garden Rink #1&2 Dressing Room Furnaces	Park Development	PD-17-022	1	60,000
Ice Garden Rink #3 Floor Replacement	Park Development	PD-17-023	1	850,000
Ice Garden Refrigeration System Upgrades	Park Development	PD-17-024	1	600,000
Ice Garden 4th Rink Addition	Park Development	PD-17-025	3	5,700,000
Ice Garden Emergency Generator	Park Development	PD-17-027	1	50,000
Ice Garden Ice Insulation/Covering	Park Development	PD-17-028	3	60,000
Veterans Memorial	Park Development	PD-17-029	2	210,000
Shoreline Restoration	Park Development	PD-99-003	2	150,000
Wallo Site Development	Park Development	PD-99-004	3	185,000
Nesta Hills Park Development	Park Development	PD-99-007	3	775,000
Mellott/Seal Interpretative/Nature Obser. Area Mem	Park Development	PD-99-009	3	250,000
Girard Lake Parking Lot & Trail	Park Development	PD-99-011	2	175,000
Marsh Lake Scenic Overlook	Park Development	PD-99-013	3	51,500
Marsh Lake Archery Range Improvements	Park Development	PD-99-014	3	309,763
Pond-Dakota Barn/Interpretive Center	Park Development	PD-99-016	2	908,000
South Loop Park	Park Development	PD-99-019	2	1,181,006
Moir Trails & Landscaping	Park Development	PD-99-020	2	108,812
Dred Scott Facility Awnings	Park Development	PD-99-021	2	80,000
Dred Scott Volleyball Court Lighting	Park Development	PD-99-023	2	82,500
Kelly Plyfld. Concession/Rest Rms/Press Box Bldg.	Park Development	PD-99-024	3	700,000
Marsh Lake Soccer Stadium/Field Improvements	Park Development	PD-99-028	3	1,575,000
Valley View Parking Lot Lighting and Fencing	Park Development	PD-99-029	1	2,435,460
Brookside Hockey Rink Pave & Bd. Replacement	Park Development	PD-99-036	1	141,000
Countryside - Parking Lot Expansion	Park Development	PD-99-039	3	137,500
Poplar Bridge Rink Paving and Boards	Park Development	PD-99-050	1	141,000
Wright's Lake Baseball Field Improvements	Park Development	PD-99-059	2	111,250
City/School Joint Projects	Park Development	PD-99-062	1	3,190,000
Accessibility Improvements - Various Parks	Park Development	PD-99-063	1	1,500,000
Armory Gymnasium Addition	Park Development	PD-99-067	3	1,925,000
Countryside Permanent Shelter Building	Park Development	PKCP02	3	630,000
Haeg Playground and Trail and Field Reconst.	Park Development	PKHP01	2	366,948
Miscellaneous Park Improvements & Equipment	Park Development	PKMPIE	1	1,845,000

TOTAL

123,587,591



SEWER, WATER AND STORM WATER

Sewer, Water, and Storm Water

Section Highlights

Sewer, Water, and Storm Water encompasses three areas:

- Sewer
- Stormwater, and
- Water

2017 - 2021 Highlights Total \$

City/Port Managed Projects:

- Trunk Sanitary Sewer Replacement 18th Ave & Bloomington Ave \$ 4,500,000
- NE Penn Drainage Storm Sewer Improvement 12,970,000 2,900,000
- Water System Reservoir Restoration

External Projects Impacting Bloomington:

City of Bloomington, MN 5-Year CIP 2017 thru 2021

PROJECTS BY CATEGORY AND DEPARTMENT

Department							
Category	2017	2018	2019	2020	2021	Total	Future
Sewer, Water and Stormwater							
<u>Sewer</u>							
Trk San. Sewer Replc. 18th Ave & Bloomington Ave	4,500,000					4,500,000	
Lindstrom Ave Lift Station Rehab	120,000					120,000	
84th San. Sewer between EBLR & Normandale Condos				1,400,000		1,400,000	
84th San. Sewer b/t Norman Center Dr & Stanley Rd					1,800,000	1,800,000	
Sewer Main Asset Renewal/Replacement	550,000	1,450,000	800,000	800,000		3,600,000	
Category Sub-Total	5,170,000	1,450,000	800,000	2,200,000	1,800,000	11,420,000	
<u>Stormwater</u>							
Storm Sewer Maintenance Project	572,000	850,000	606,000	625,000	643,000	3,296,000	
NE Penn Drainage Storm Sewer Imp.	12,970,000					12,970,000	
NPDES/TMDL Projects	300,000	300,000	300,000	300,000	300,000	1,500,000	
Old Cedar Ave. Storm Reconstruction	425,000					425,000	
Oxboro Lake Restoration							2,500,000
Flood Control Study/Implementation Project							1,000,000
CSWMP/WPMP Improvements	561,000		596,000	613,000	632,000	2,402,000	
Category Sub-Total	14,828,000	1,150,000	1,502,000	1,538,000	1,575,000	20,593,000	3,500,000
<u>Water</u>							
Well Rehabilitation	90,000	60,000	470,000	70,000	75,000	765,000	
Watermain Asset Renewal/Replacement	855,000	735,000	800,000	800,000	800,000	3,990,000	
Water System Fac. Twr/Reservoir Restoration	1,400,000			1,500,000		2,900,000	
Old Cedar Water Main Extension	160,000					160,000	
82nd St. Watermain - NLD		600,000				600,000	
Luxumbourg Watermain Connection				85,000		85,000	
Meter Change Program					1,000,000	1,000,000	3,000,000
Category Sub-Total	2,505,000	1,395,000	1,270,000	2,455,000	1,875,000	9,500,000	3,000,000
Department Total:	22,503,000	3,995,000	3,572,000	6,193,000	5,250,000	41,513,000	6,500,000
GRAND TOTAL	22,503,000	3,995,000	3,572,000	6,193,000	5,250,000	41,513,000	6,500,000

5-Year	CIP			20	17 thru 202	21	anantmant	Sewer, Water and Stormwater
City of	Bloomington, N	⁄IN				L	-	Bob Cockriel
Project #	SW-01-011						Туре	High Quality Service Delivery- Community Amenities
Project Nan	ne Well Rehabilita	tion				1	U seful Life	Community Amenities
							Category	Water
							Priority	1
Descriptio	on	7				Total Pro	oject Cost:	\$1,025,000
Justificati	on	7						
Rehabilitati	on due to routine wear an	nd tear.						
*Well 3 in 2 *Well 6 in 2 *Well 4 in 2 *Well 5 in 2	2018 2019 (Includes potential r	edevelopm	ent as identif	ied)				
Prior	Expenditures		2017	2018	2019	2020	2021	Total
260,000	Construction		90,000	60,000	470,000	70,000	75,000	765,000
Total		Total	90,000	60,000	470,000	70,000	75,000	765,000

Prior	Funding Sources		2017	2018	2019	2020	2021	Total
260,000	Utilities		90,000	60,000	470,000	70,000	75,000	765,000
Total		Total	90,000	60,000	470,000	70,000	75,000	765,000

5-Year CIP	2017 thru 2021		0 W (10((
City of Bloomington, MN	De	Contact	Sewer, Water and Stormwater Shelly Hanson	
Project #SW-06-002Project NameStorm Sewer Maintenance Project	U	Type seful Life	2	
		Category	Stormwater	
		Priority	1	
Description	Total Proj	ect Cost:	\$7,799,563	
Storm Sewer Maintenance Project. Annual maintenance project	for locations other than PMP.			

Justification

Maintain and repair of infrastructure based on inspections.

Prior	Expenditures		2017	2018	2019	2020	2021	Total
4,503,563	Construction		572,000	850,000	606,000	625,000	643,000	3,296,000
Total		Total	572,000	850,000	606,000	625,000	643,000	3,296,000
Prior	Funding Sources		2017	2018	2019	2020	2021	Total
4,503,563	Utilities		572,000	850,000	606,000	625,000	643,000	3,296,000
Total		Total	572,000	850,000	606,000	625,000	643,000	3,296,000

5-Year CIP 2017 thru 2021 Department Sewer, Water and Stormwater City of Bloomington, MN Bob Cockriel Contact Community Amenities Туре SW-07-001 Project # **Useful Life** Watermain Asset Renewal/Replacement **Project Name** Priority 1 Total Project Cost: \$8,885,000 Description Watermain installation and/or rehabilitation. Part of PMP and is based on Asset Management Program and PMP neighborhoods. *Includes \$325,000 for 66th Street Relocation *Includes \$450,000 for Bloomington/17th Associated with Sanitary Work **Justification** Improvements based on asset management program, development/redevelopment or structural deficiencies and PMP neighborhoods. **Prior** 2019 **Expenditures** 2017 2018 2020 2021 Total 4,895,000 800,000 3,990,000 Maintenance 855,000 735,000 800,000 800,000

Prior	Funding Sources		2017	2018	2019	2020	2021	Total
4,900,000	Utilities		855,000	735,000	800,000	800,000	800,000	3,990,000
Total		Total	855,000	735,000	800,000	800,000	800,000	3,990,000

735,000

Total

855,000

Total

800,000

800,000

3,990,000

800,000

5-Year CIP	2017 thru 2021	Denartment	Sewer, Water and Stormwater
City of Bloomington, M	Ν	Contact	,
Project # SW-07-011 Project Name NE Penn Drainag	ge Storm Sewer Imp.	Type Useful Life	Community Amenities
Description	Total	Category Priority Project Cost:	
Upgrade storm sewer system in the NE	Penn Lake drainage area.		
Justification			
	wewer system was done in 2017-2018 following a feasibility scopir struction and engineering construction services beginning in 2017 a		

Prior	Expenditures		2017	2018	2019	2020	2021	Total
2,865,000	Construction		11,000,000					11,000,000
Total	Design		1,970,000					1,970,000
		Total	12,970,000					12,970,000
Prior	Funding Sources		2017	2018	2019	2020	2021	Total
2,865,000	Bonds Enterprise GO		11,000,000					11,000,000
Total	Storm Sewer Utility		1,970,000					1,970,000
		Total	12,970,000					12,970,000

5-Year CIP 2017 thru 2021 Department Sewer, Water and Stormwater City of Bloomington, MN Contact Shelly Hanson Type Environmental Sustainability-SW-09-001 Project # **Community Amenities NPDES/TMDL Projects Project Name Useful Life** Priority 1 Total Project Cost: \$2,900,000 Description Anti-Degredatioin/NPDES (National Pollutant Discharge Elimination System)/TMDL (Total Maximum Daily Load Standards) projects for stormwater.

-South Metro Mississippi TMDL -9 Mile Creek E. Coli TMDL -Hyland Lake TMDL -Penn Lake TMDL -Metro Area Chloride TMDL

Justification

Permit mandated by state of Minnesota.

Prior	Expenditures		2017	2018	2019	2020	2021	Total
1,400,000	Construction		300,000	300,000	300,000	300,000	300,000	1,500,000
Total		Total	300,000	300,000	300,000	300,000	300,000	1,500,000
Prior	Funding Sources		2017	2018	2019	2020	2021	Total
1,400,000	Utilities		300,000	300,000	300,000	300,000	300,000	1,500,000
Total		Total	300,000	300.000	300.000	300.000	300.000	1,500,000

5-Year C	IP	2017 thru 2021	Department	Source Water and Stamourator
City of B	loomington, MN		Department Contact	,
Project #	SW-09-002		Туре	Environmental Sustainability-
Ŭ				Community Amenities
Project Name	Old Cedar Ave. Storm Reconstruction		Useful Life	50 years
			Category	Stormwater
			Priority	1
Description		Tota	l Project Cost:	\$425,000
During Long N	Aeadow Avenue reconstruction, repair and upgrade the	storm sewer system. Funding is fo	or stormwater p	ortion of work. The street

work will be included in the PMP.

Justification

The system has reached its useful life and repairs and upgrades are needed.

Expenditures		2017	2018	2019	2020	2021	Total
Construction		425,000					425,000
	Total	425,000					425,000
Funding Sources		2017	2018	2019	2020	2021	Total
Utilities		425,000					425,000
	Total	425,000					425,000

5-Year C	IP	2017 thru 2021	_	
	1 · 4	NT	Department	Sewer, Water and Stormwater
City of B	loomington, M	N	Contact	Bob Cockriel
D	SW 10 001		Туре	Community Amenities
Project #	SW-10-001		Useful Life	
Project Name	Water System Fa	ac. Twr/Reservoir Restoration	Category	Water
			Priority	1
		Tot	al Project Cost:	\$2,900,000
Description				
Justification	 L			
Required to ex	tend infrastructure - We.	stern Reservoir and Northwest Tower.		

Expenditures		2017	2018	2019	2020	2021	Total
Construction		1,400,000			1,500,000		2,900,000
	Total	1,400,000			1,500,000		2,900,000
Funding Sources		2017	2018	2019	2020	2021	Total
Bonds Enterprise GO		1,400,000					1,400,000
Utilities					1,500,000		1,500,000
	Total	1,400,000			1,500,000		2,900,000

5-Year CIP 2017 thru 2021 Department Sewer, Water and Stormwater City of Bloomington, MN Contact Bob Cockriel Type Community Amenities SW-14-001 Project # **Useful Life** 100 + years Trk San. Sewer Replc. 18th Ave & Bloomington Ave **Project Name** Category Sewer Priority 1 Total Project Cost: \$4,500,000 Description Replace aging MCES sanitary trunk sewers (42" RCP) with new 24" pipe and redirect flow to south on Bloomington Avenue. Connect to MCES intersection on 90th Street. **Justification** Old MCES 42" pipe is scheduled to be reconveyed to City. Re-routing flow from old pipe to south will free up pipe capacity for growth in both South Loop and as far west as Penn/American developments.

Expenditures	2017	2018	2019	2020	2021	Total
Construction	4,500,000					4,500,000
Total	4,500,000					4,500,000
Funding Sources	2017	2018	2019	2020	2021	Total
4300 South Loop Development	3,500,000					3,500,000
4300 South Loop Development Utilities	3,500,000 1,000,000					3,500,000 1,000,000

5-Year C	IP		20	017 thru 202		Sewer, Water and Stormwater
City of E	Bloomington, M	N			•	Bob Cockriel
Project # Project Name	Project # SW-16-001 Project Name Lindstrom Ave L	ift Station Reha	b		Type Useful Life	Community Amenities 25 years
L					Category Priority	
Description					Total Project Cost:	\$120,000
Justificatio						
	n of Lindstrom Ave for we	ear and tear/asset rene	ewal.			
	Expenditures	2017	2018	2019	2020 2021	Total
_	Construction	120,000				120,000

Constitution	Total	120,000					120,000
Funding Sources		2017	2018	2019	2020	2021	Total
Utilities		120,000					120,000
	Total	120,000					120,000

City of Bloomington, MN Sewer, Water and Stormwater Project # SW-16-002 Project Name Old Cedar Water Main Extension Useful Life 100 years Category Water Project Name Old Cedar Water Main Extension Useful Life 100 years Category Water Project Mater Main Extension 1 Obscription 1 New watermain and service extensions as part of the Old Cedar Ave improvements. Sto000 Water distribution and storage. Stone Justification	5-Year CIP	2017 thru 2021	D	
Project # SW-16-002 Type Environmental Sustainability-Community Amenities Project Name Old Cedar Water Main Extension Useful Life 100 years Category Water Project Name Category Water Project Name Old Cedar Water Main Extension Vater Project Name Old Cedar Water Main Extension Vater Project Name Old Cedar Water Main Extension Vater Project Name Vater Vater Project Name Vater Vater Project Name Vater Vater Project Name Vater Vater Project Cost \$160,000 Vater New watermain and service extensions as part of the Old Cedar Ave improvements. Vater distribution and storage. Justification Justification Vater	City of Diagonington M	NI	-	
Project # SW-16-002 Community Amenities Project Name Old Cedar Water Main Extension Useful Life 100 years Category Water Priority 1 Description Total Project Cost \$160,000 New watermain and service extensions as part of the Old Cedar Ave improvements. Year distribution and storage. Year distribution and storage. Year distribution and storage. Year distribution and storage.	City of Bloomington, M	IN	Contact	Bob Cockriel
Project Name Old Cedar Water Main Extension Useful Life 100 years Category Water Priority 1 Total Project Cost \$160,000 New water main and service extensions as part of the Old Cedar Ave improvements. Water distribution and storage. Image: Imag	D		Туре	Environmental Sustainability-
Category Water Priority 1 Total Project Cost: \$160,000 New watermain and service extensions as part of the Old Cedar Ave improvements. ************************************				Community Amenities
Priority 1 Total Project Cost: \$160,000 Description ************************************	Project Name Old Cedar Wate	r Main Extension	Useful Life	100 years
Description Total Project Cost: \$160,000 New watermain and service extensions as part of the Old Cedar Ave improvements. Water distribution and storage. Justification			Category	Water
Description New watermain and service extensions as part of the Old Cedar Ave improvements. Water distribution and storage. Justification			Priority	1
New watermain and service extensions as part of the Old Cedar Ave improvements. Water distribution and storage. Justification		Total	Project Cost:	\$160,000
Water distribution and storage. Justification	-			
Justification	New watermain and service extensions	s as part of the Old Cedar Ave improvements.		
Justification				
	Water distribution and storage.			
Watermain extension needed to serve parcels not currently connected to the public water supply.	Justification			
	Watermain extension needed to serve	parcels not currently connected to the public water supply.		

Expenditures		2017	2018	2019	2020	2021	Total
Construction		160,000					160,000
	Total	160,000					160,000
Funding Sources		2017	2018	2019	2020	2021	Total
Utilities		160,000					160,000
	Total	160,000					160,000

5-Year CIP	2017 thru 2021	Denartment	Sewer, Water and Stormwater
City of Bloomington, MN	N		Shelly Hanson
Project # SW-16-010 Project Name 82nd St. Waterma		Type Useful Life	-
		Category	Water
		Priority	2
Description	Total	l Project Cost:	\$600,000
Loop from Normandale along 82nd St.			
Abatement Funding			
Justification			
Long-term service for future developme	nt		

Expenditures		2017	2018	2019	2020	2021	Total
Design and Constructi	on		600,000				600,000
	Total		600,000				600,000
Funding Sources		2017	2018	2019	2020	2021	Total
Tax Abatement			600,000				600,000
	Total		600,000				600,000

5-Year	CIP		2	017 thru 202	1	Donartmont	Sewer, Water and Stormwater
City of	Bloomington, M	IN				-	Shelly Hanson
Project # Project Nan	SW-16-011 ne Luxumbourg W	atermain Connec	tion			Type Useful Life	Community Amenities
						Category Priority	
Descriptio	on	1			Total P	roject Cost:	\$85,000
Justificati	00	1					
	service for future developr	nent					
	Expenditures	2017	2018	2019	2020	2021	Total
	Design and Construction	า			85,000		85,000
		Total			85,000		85,000

Funding Sources		2017	2018	2019	2020	2021	Total
Tax Abatement					85,000		85,000
	Total				85,000		85,000

5-Year C	IP		2	017 thru 2021		Sewer, Water and Stormwater
City of B	loomington, M	Ν		Contact	,	
Project # Project Name	SW-16-012 84th San. Sewer		& Normanda	ale Condos	Type Useful Life	2
					Category	Sewer
					Priority	2
Description					Total Project Cost:	\$1,400,000
Normandale La	akes District Tax Abater	nent				
Justification						
		2017	2019	2010	2020 2021	Total

Expenditures		2017	2018	2019	2020	2021	Total
Design and Constructio	n				1,400,000		1,400,000
ſ	Total				1,400,000		1,400,000
Funding Sources		2017	2018	2019	2020	2021	Total
Tax Abatement					1,400,000		1,400,000
	Total				1,400,000		1,400,000

5-Year C	IP		2	017 thru 202		Sewer, Water and Stormwater
City of B	loomington, M	•				
Project # Project Name	SW-16-013		t Norman Center Dr & Stanley Rd			Community Amenities
					Category Priority	
Description]			Total Project Cost:	\$1,800,000
Normandale La	akes District Tax Abater	ment				
		L				
·	Fynanditures	2017	2018	2019	2020 2021	Total

Expenditures		2017	2018	2019	2020	2021	Total
Design and Constructi	on					1,800,000	1,800,000
	Total					1,800,000	1,800,000
Funding Sources		2017	2018	2019	2020	2021	Total
Tax Abatement						1,800,000	1,800,000
	Total					1,800,000	1,800,000

5-Year C	P	2017 thru 2021	D	G W (10)
City of B	loomington, MN		Department Contact	,
Project #	SW-99-003		Туре	Environmental Sustainability- Community Amenities
Project Name	CSWMP/WPMP Improvements		Useful Life	2
			Category	Stormwater
			Priority	1
Description		Tot	al Project Cost:	\$9,371,645

CSWMP (Comprehensive Surface Water Management Plan)/WPMP (Wetland Protection and Management Plan) Lake, Pond and Creek Improvements.

Justification

Improvements identified in approved Storm Water Management Plans.

Prior	Expenditures		2017	2018	2019	2020	2021	Total
6,969,645	Construction		561,000	0	596,000	613,000	632,000	2,402,000
Total		Total	561,000	0	596,000	613,000	632,000	2,402,000
Prior	Funding Sources		2017	2018	2019	2020	2021	Total
6,969,645	Utilities		561,000	0	596,000	613,000	632,000	2,402,000
Total		Total	561,000	0	596,000	613,000	632,000	2,402,000

5-Year C	IP	2017 thru 2021	Department	Sewer, Water and Stormwater
City of B	loomington, MN		Contact	,
Project #	SW-99-011		Туре	High Quality Service Delivery- Community Amenities
Project Name	Meter Change Program		Useful Life	20 years
			Category	Water
			Priority	1
Description		Tot	al Project Cost:	\$4,000,000

Shifting from large meter change-outs to residential meter change-outs utilizing radio-read technology. One million dollars in 2019 is the first year of the program with \$750,000 budgeted for each year in 2020, 2021, 2022 and 2023 for the program.

Justification	
Five year program. Advanced metering	infrastructure implementation.
	,

Expenditures		2017	2018	2019	2020	2021	Total	Future
Maintenance						1,000,000	1,000,000	3,000,000
	Total					1,000,000	1,000,000	Total
Funding Sources		2017	2018	2019	2020	2021	Total	Future
Funding Sources Utilities		2017	2018	2019	2020	2021 1,000,000	Total 1,000,000	Future 3,000,000

5-Year CIP 2017 thru 2021 Department Sewer, Water and Stormwater City of Bloomington, MN Contact Bob Cockriel Type High Quality Service Delivery-SW-99-014 Project # **Community Amenities** Sewer Main Asset Renewal/Replacement **Project Name** Useful Life Unassigned Category Sewer Priority 1 Total Project Cost: \$10,346,000 Description

Sewer main replacement, rehabilitation, remediation, upsizing for capacity.

Justification

Improvements based on development/redevelopment, structural deficiencies, PMP neighborhood spot repairs.

NE Penn related sanitary in 2018 = \$350,000

Prior	Expenditures		2017	2018	2019	2020	2021	Total
6,746,000	Maintenance		550,000	1,450,000	800,000	800,000		3,600,000
Total		Total	550,000	1,450,000	800,000	800,000		3,600,000
Prior	Funding Sources		2017	2018	2019	2020	2021	Total
Prior 6,746,000	Funding Sources Utilities		2017 550,000	2018 1,450,000	2019 800,000	2020 800,000	2021	Total 3,600,000

City of Bloomington, MN 5-Year CIP

FUTURE PROJECTS

(2022 and beyond)

Project Name	Department	Project #	Priority	Project Cost
Sewer, Water and Stormwater				
Mechanical Dewatering WTP	Sewer, Water and Stormwater	SW-02-011	2	4,500,000
Non-Deg BMP Implementation	Sewer, Water and Stormwater	SW-07-003	3	1,000,000
TMDL Study/Implementation Project	Sewer, Water and Stormwater	SW-07-004	3	1,800,000
Normandale Lake	Sewer, Water and Stormwater	SW-07-009	2	567,000
84th & Normandale Storm Sewer Replac.	Sewer, Water and Stormwater	SW-07-010	3	1,200,000
American Blvd. SOLO San. Swr. Capacity Improv.	Sewer, Water and Stormwater	SW-15-002	2	5,400,000
24th Ave SOLO San. Swr. Capacity Improvements	Sewer, Water and Stormwater	SW-15-004	2	3,250,000
28th Ave SOLO San. Swr. Capacity Improvements	Sewer, Water and Stormwater	SW-16-004	2	870,000
Poplar Bridge 16 Inch Distribution	Sewer, Water and Stormwater	SW-16-008	3	150,000
SOLO Watermain West	Sewer, Water and Stormwater	SW-16-009	3	1,000,000
TOTAL				19,737,000

SOUTH LOOP/ PORT AUTHORITY



South Loop/ Port Authority

South Loop

Section Highlights

South Loop encompasses six areas:

- Creative Placemaking,
- Facilities,
- Roads and Streets,
- South Loop General Improvements
- Traffic Signals, and
- Trails

<u>2017 -2021 Highlights</u>	Total \$
City/Port Managed Projects:	
• Fire Station 3	\$12,000,000
• 24 th Avenue Corridor	4,750,000

External Projects Impacting Bloomington:

- 24th Avenue Transit Station
 - oCity/Port funding anticipated\$ 6,000,000oState Grants and Funds19,000,000

City of Bloomington, MN 5-Year CIP 2017 thru 2021

PROJECTS BY CATEGORY AND DEPARTMENT

Department							_
Category	2017	2018	2019	2020	2021	Total	Future
South Loop/Port Authority							
Creative Placemaking							
South Loop - Creative Placemaking	300,000	300,000	300,000	300,000	300,000	1,500,000	
Category Sub-Total	300,000	300,000	300,000	300,000	300,000	1,500,000	
<u>Facilities</u>							
Fire Station 3 Rebuild and/or Relocation	2,000,000	8,000,000	2,000,000			12,000,000	
Category Sub-Total	2,000,000	8,000,000	2,000,000			12,000,000	
Roads and Streets							
Alpha 5 Demolition		400,000				400,000	
17-701 Interstate Diesel Demolition		100,000	900,000			1,000,000	
82nd Street (28th Ave. to 30th Ave)							2,250,000
24th Avenue Corridor				4,750,000		4,750,000	
I-494/24th Avenue (dual right turn)				500,000		500,000	
Killebrew Drive/EOSR Improvements	115,000	635,000				750,000	
Additional Intersection Signal Improvements			75,600	75,600		151,200	
Lindau Lane at IKEA Way and 22nd Avenue							151,200
American Blvd at International Dr & Metro Dr East					1,350,000	1,350,000	
Category Sub-Total	115,000	1,135,000	975,600	5,325,600	1,350,000	8,901,200	2,401,200
South Loop General Imp.							
24th Ave. Transit Station (MOA Station)	500,000	5,000,000	500,000			6,000,000	
South Loop District Monument Signage	200,000	200,000	300,000			700,000	
Category Sub-Total	700,000	5,200,000	800,000			6,700,000	
Traffic Signals							
33rd Ave. at EOSR Signal							450,000
30th Ave at EOSR Signal							395,000
I-494/34th Avenue (DDI)							907,200
East Old Shakopee Road/28th Avenue							1,000,000
American Boulevard/30th Avenue (Signal)							453,600
Category Sub-Total							3,205,800
Trails							
Trail Heads and Connections		275,000				275,000	
South Loop Pedestrian Wayfinding	75,000					75,000	
	75,000	275,000				350,000	
CategorySub-Total	75,000	270,000				000,000	

Department Category		2017	2018	2019	2020	2021	Total	Future
	GRAND TOTAL	3,190,000	14,910,000	4,075,600	5,625,600	1,650,000	29,451,200	5,607,000

5-Year CIP

2017 thru 2021

		Department	South Loop/Port Authority	
City of B	loomington, MN	Contact	Shelly Hanson	
Project #	SL-07-002	Туре	High Quality Service Delivery Community Amenities	
Project Name	24th Ave. Transit Station (MOA Station	Useful Life	20+ years	
		Category	South Loop General Imp.	
		Priority	1	
Description		Total Project Cost:	\$6,000,000	
Enhance and u	pgrade 24th Avenue/Mall of America Transit Station. 1	Pre-design study completed in 2013 by LSA and I	Mature Trease it Carala after	

Justification

This is a Metro Transit Project with South Loop financial support. Part of South Loop District Plan Implementation. Busiest transit station in state in need of enhancement and efficiency improvements (see also above.)

Total project cost = \$25,000,000 (\$6,000,000 South Loop-4300 and \$19,000,000 in State Grants & Funds)

Expenditures	2017	2018	2019	2020	2021	Total
Construction	500,000	5,000,000	500,000			6,000,000
Total	500,000	5,000,000	500,000			6,000,000
Funding Sources	2017	2018	2019	2020	2021	Total
Funding Sources 4300 South Loop Development	2017 500,000	2018 5,000,000	2019 500,000	2020	2021	Total 6,000,000

5-Year CIP		2017 thru 2021	Department	South Loop/Port Authority	
City of Bl	oomington, MN			South Loop/Port Authority Shelly Hanson	
Project #	SL-07-003		Туре	Environmental Sustainability-	
-				Community Amenities	
Project Name	Trail Heads and Connections	Useful Life		20+ years	
			Category	Trails	
			Priority	2	
Description		Το	al Project Cost:	\$1,175,000	
т. 11 — <i>с</i> і					

Trail connection from EOSR to Wildlife Refuge. Per South Loop District Plan and negotiations with Refuge Manager. Project cost inflated to year of construction. (3 kiosks and connecting trails).

- Ike's Creek Trailhead

- 2016 other trailhead improvements

Justification

To provide safer trail access to Wildlife Refuge.

Prior	Expenditures	2017	2018	2019	2020	2021	Total
900,000	Planning/Design/Engineering		75,000				75,000
Total	Construction		200,000				200,000
	Total		275,000				275,000
Prior	Funding Sources	2017	2018	2019	2020	2021	Total
900,000	4300 South Loop Development		275,000				275,000
· · ·							

5-Year CIP	2017 thru 2021		
		Department	South Loop/Port Authority
City of Bloomington,	MLN	Contact	Larry Lee
Project # SL-10-004		Туре	High Quality Service Delivery-
Project Name South Loop D	strict Monument Signage	Useful Life	Community Amenities 20+ years
		Category	South Loop General Imp.
		Priority	3
	Tota	al Project Cost:	\$800,000
Description			
and the proposal is for up to six sig			
Justification			
To assist in branding the South Lo	p District.		

Prior	Expenditures	2017	2018	2019	2020	2021	Total
100,000	Construction	200,000	200,000	300,000			700,000
Total	Total	200,000	200,000	300,000			700,000
Prior	Funding Sources	2017	2018	2019	2020	2021	Total
100,000	4300 South Loop Development	200,000	200,000	300,000			700,000
Total	Total	200,000	200.000	300.000			700,000

5-Year CIP		2017 thru 20 2	21 Department	South Loop/Port Authority
City of Bloor	nington, M	N	-	Shelly Hanson
Project # SL-	-14-002		Туре	High Quality Service Delivery- Community Amenities
Project Name Alp	oha 5 Demoliti	on	Useful Life	100 + years
			Category Priority	Roads and Streets
Description			Total Project Cost:	\$400,000
Justification				
Part of South Loop a	pproved plan.			

Expenditures	2017	2018	2019	2020	2021	Total
Construction		400,000				400,000
То	otal	400,000				400,000
Funding Sources	2017	2018	2019	2020	2021	Total
4300 South Loop Developme	ent	400,000				400,000
То	tal	400,000				400,000

5-Year CIP	2017 thru 2021	
City of Bloomington, MN	•	South Loop/Port Authority
City of Dioonington, with	Contact	Larry Lee
Project # SL-15-002	Туре	Community Amenities
	Useful Life	20 years
Project Name South Loop - Creative Placemaking		
	Category	Creative Placemaking
	Priority	1
	Total Project Cost:	\$1,810,000
Description		
South Loop Creative Placemaking		

Justification	
	nd other creative people in building vibrant, distinctive and sustainable communites. It bolsters local e-based improvements and leveraging the distinctive character and cultural resources of a place.

Prior	Expenditures	2017	2018	2019	2020	2021	Total
310,000	Artist Contract/Commissions	300,000	300,000	300,000	300,000	300,000	1,500,000
Total	Total _	300,000	300,000	300,000	300,000	300,000	1,500,000
Prior	- Funding Sources	2017	2018	2019	2020	2021	Total
310,000	4300 South Loop Development Fun		150,000	150,000	150,000	150,000	1,500,000
Total	Total	300.000	300.000	300.000	300.000	300.000	1,500,000

5-Year CIP 2017 thru 2021 Department South Loop/Port Authority City of Bloomington, MN Contact Shelly Hanson Type High Quality Service Delivery-SL-15-004 Project # Community Amenities **17-701 Interstate Diesel Demolition Project Name Useful Life** Category Roads and Streets Priority 1 Total Project Cost: \$1,000,000 Description Demolition of the Interstate Diesel building to make way for future redevelopment. Justification South Loop redevelopment.

Expenditures	2017	2018	2019	2020	2021	Total
Planning/Design/Engineering		100,000				100,000
Construction			900,000			900,000
Total		100,000	900,000			1,000,000
Funding Sources	2017	2018	2019	2020	2021	Total
4300 South Loop Development		100,000	900,000			1,000,000
Total		100,000	900,000			1,000,000

5-Year CIP 2017 thru 2021 Department South Loop/Port Authority City of Bloomington, MN Contact Shelly Hanson Type High Quality Service Project # SL-15-006 Delivery-Community Amenities Fire Station 3 Rebuild and/or Relocation **Project Name** Useful Life 30 years Category Facilities **Priority** 1 Total Project Cost: \$12,060,000 Description Rebuild Fire Station 3 and possibly relocate it as well as part of the 2016 study for relocation. Justification Existing station has reached its functional life span.

Prior	Expenditures	2017	2018	2019	2020	2021	Total
60,000	Planning/Design/Engineering	2,000,000					2,000,000
Total	Construction		8,000,000	2,000,000			10,000,000
	Total	2,000,000	8,000,000	2,000,000			12,000,000
Prior	Funding Sources	2017	2018	2019	2020	2021	Total
60,000	4300 South Loop Development	2,000,000	8,000,000	2,000,000			12,000,000
Total	Total	2,000,000	8,000,000	2,000,000			12,000,000

5-Year C	IP		2	017 thru 202	21	epartment	South Loop/Port Authority
City of B	loomington, MN					Contact	
Project # Project Name	SL-16-002 South Loop Pedest	rian Wayfindir	ng		τ	Type Jseful Life	High Quality Service Delivery- Community Amenities 20+ years
						Category	Trails
						Priority	1
Description					Total Pro	ject Cost:	\$75,000
	ional signs for pedestrian u	1se.					
Justification]						
To provide gui	dance for pedestrians on h	ow to navigate to v	arious location	s in the South L	oop.		
	Expenditures	2017 75.000	2018	2019	2020	2021	Total 75,000

Total	75,000					75,000
Funding Sources	2017	2018	2019	2020	2021	Total
4300 South Loop Development	75,000					75,000
Total	75,000					75,000

5-Year Cl	P	2017 thru 2021		
		D	Department	South Loop/Port Authority
City of BI	loomington, MN		Contact	Shelly Hanson
Dens to a 4 #	SL-16-005		Туре	High Quality Service Delivery -
Project #				Community Amenities
Project Name	24th Avenue Corrido	or I	Useful Life	20+ years
			Category	Roads and Streets
			Priority	1
D		Total Pro	oject Cost:	\$4,750,000
Description				
-		ne existing roadway width. Concept may include restriping/medi ol, pedestrian refuge islands, etc. (I494 to 82nd Ave)	an work, re	moval of channelized right-

Justification	
AUAR South Loop Traffic Study	

Expenditures	2017	2018	2019	2020	2021	Total
Design and Construction				4,750,000		4,750,000
T	`otal			4,750,000		4,750,000
Funding Sources	2017	2018	2019	2020	2021	Total
4300 South Loop Developm	nent			4,750,000		4,750,000
Т	`otal			4,750,000		4,750,000

5-Year C	IP	2017 thru 2021	Demostration	Courth I court Dout Acathermiter	
City of B	loomington, M	N	Department Contact	1 5	
Project #	SL-16-006		Туре		
Project Name	1-494/24th Avenu	e (dual right turn)	Useful Life	20+ years	
			Category	Roads and Streets	
			Priority	1	
Description			Total Project Cost:	\$500,000	
lanes at the An	•	anes onto eastbound I-494 ramps. Thsi improvement als Avenue intersection to "cat track" into the easternmost r re also included.			
Justification					

Expenditures	2017	2018	2019	2020	2021	Total
Design and Construction				500,000		500,000
То	tal			500,000		500,000
Funding Sources	2017	2018	2019	2020	2021	Total
Funding Sources						
4300 South Loop Developme	ent			500,000		500,000

AUAR South Loop Traffic Study

5-Year CIP

2017 thru 2021

	Departmen	t South Loop/Port Authority
City of Bloomington, MN	Contac	t Shelly Hanson
Desired # ST 16 009	Тур	e High Quality Service Delivery -
Project # SL-16-008		Community Amenities
Project Name Killebrew Drive/EOSR Improv	ements Useful Life	e 20+ years
	Category	Roads and Streets
	Priorit	y 1
	Total Project Cost	: \$750,000
Description		
Killebrew Drive/20th Avenue		
-Reconstruct the southbound approach to repurpose lanes	and provide dual southbound right-turn lanes (\$275,000)	
Killebrew Drive/22nd Avenue		
-Modify striping to single southbound and northbound le	ft-turn lane and modify signal timing to eliminate split phasi	ing (\$50,000)
EOSR/24th Avenue		
-Restripe to remove the westbound trap right-turn, this tu	rn lane could be developed. The three westbound through la	nes east of the intersection
would then align with the three westbound through lanes	at the intersection. (\$75,000)	

EOSR/33rd Avenue -Pedestrian crossing improvements (TBD) (\$250,000)

Killebrew Dr. Street Lighting (\$100,000)

Justification

AUAR South Loop Traffic Study

Expenditures	2017	2018	2019	2020	2021	Total
Construction		635,000				635,000
Design	115,000					115,000
Total	115,000	635,000				750,000
Funding Sources	2017	2018	2019	2020	2021	Total
4300 South Loop Development	115,000	635,000				750,000
Total	115.000	635.000				750.000

5-Year C	P	2017 thru 2021	Deverterent	Courth I a an /Dout Anth anita
City of D	loomington M	NT	•	South Loop/Port Authority
City of D	loomington, M		Contact	Shelly Hanson
Project #	SL-16-009		Туре	High Quality Service Delivery -
				Community Amenities
Project Name	Additional Inters	ection Signal Improvements	Useful Life	20+ years
			Category	Roads and Streets
			Priority	1
Description		Tota	l Project Cost:	\$151,200
_		ted to be needed at 15 South Loop intersections to better accomm		
Justification				
	Loop Traffic Study			
1107 IIC Bouin	Loop Hume Study			

Expenditures	2017	2018	2019	2020	2021	Total
Design and Construction			75,600	75,600		151,200
Tota	1		75,600	75,600		151,200
Funding Sources	2017	2018	2019	2020	2021	Total
4300 South Loop Developmen	t		75,600	75,600		151,200
Tota	1		75,600	75,600		151,200

5-Year CIP			2	017 thru 20		
City of Bloom	ington. M	N				t South Loop/Port Authority t Shelly Hanson
Project # SL-1	6-011	t International I	Dr & Metro	Dr East	Тур	 e High Quality Service Delivery Community Amenities e 20+ years
Description					Priorit Total Project Cost	
			ction to three-q	uarter access an	nd construct a roundabout a	t the American
soulevard/metro Driv	e East intersection	on.				
Justification						
AUAR South Loop Tr	affic Study					
Expend	litures	2017	2018	2019	2020 2021	Total


Experiances	2017	2010	2019	2020	2021	Total
Design and Construction					1,350,000	1,350,000
ſ	Fotal				1,350,000	1,350,000
Funding Sources	2017	2018	2019	2020	2021	Total
4300 South Loop Develop	ment				1,350,000	1,350,000
ſ	Fotal				1,350,000	1,350,000

City of Bloomington, MN 5-Year CIP

FUTURE PROJECTS

(2022 and beyond)

Project Name	Department	Project #	Priority	Project Cost
South Loop/Port Authority				
East Old Shakopee Rd/Killebrew to 86th St	South Loop/Port Authority	SL-04-002	2	5,600,000
E Old Shakopee Rd., 24th Ave. to 30th Ave.	South Loop/Port Authority	SL-04-003	2	5,000,000
East Old Shakopee Road, East 86th Street to Cedar	South Loop/Port Authority	SL-04-004	3	9,500,000
TH77/494 CD Access at Thunderbird Rd.	South Loop/Port Authority	SL-06-012	3	7,100,000
34th Ave. Pedestrian Bridge at 79th St.	South Loop/Port Authority	SL-10-002	3	3,500,000
TOTAL				30,700,000





Surface Transportation

Section Highlights

Surface transportation encompasses four areas:

- bridges,
- railroad,
- roads and streets, and
- sidewalks/bikeways

2017 -2021 Highlights

City Managed Projects:

•	West Bound access to I-494 at East Bush Lake Road	\$ 23,000,000
•	Normandale 86-94 th	10,975,000
•	Pavement Management Program 2017-2021	
	o Overlay	19,602,528
	• Reconstruction	42,712,261
	• ROW/Trail Program (new)	6,548,000

Total \$

External Projects Impacting Bloomington:

•	City will continue to advocate for funding of the I494 and 35W Interchan	ge estimated
	costs for phase I are:	\$ 85,100,000
٠	Knox Avenue and Amer. Blvd Orange Line Park & Ride Transit Station	38,350,000
٠	Reconstruction of 35W Bridge over the Minnesotan River- Bikeway-	
	• City funding anticipated in 2020 bikeway/pedestrian facility.	1,000,000
	• MNDOT funding	140,000,000

City of Bloomington, MN 5-Year CIP 2017 thru 2021

PROJECTS BY CATEGORY AND DEPARTMENT

Department Category	2017	2018	2019	2020	2021	Total	Future
Category	_011	_010	_01/	_0_0			
Surface Transportation	I						
<u>Bridges</u>							
Bridge Maintenance - Auto Club Rd.		400,000				400,000	
35W Bridge Over Minnesota River				1,000,000		1,000,000	
Category Sub-Total		400,000		1,000,000		1,400,000	
Railroad							
Progressive Railroad, Intersection Improvements							
Category Sub-Total							
Roads and Streets							
Interchange Impt. I494 & I35W (NB35W - WB494)			1,000,000			1,000,000	
West Bound Access to I-494 at East Bush Lk Rd.	23,000,000					23,000,000	
Knox Ave and American Blvd. Transit Improv.	250,000					250,000	
Signal Retiming, Coord & System Mgt	1,220,000					1,220,000	
Signal & Traffic Mgt. Improvements	500,000	250,000	100,000			850,000	
Overlay of City Streets	3,059,635	3,151,424	4,173,386	4,298,588	4,919,495	19,602,528	
Subdivision Streets (undesignated)	100,000	100,000	100,000	100,000	100,000	500,000	
PMP-Street Reconstruction	7,905,825	8,208,617	8,526,549	8,860,375	9,210,895	42,712,261	
Normandale-86th to 94th	10,675,000	300,000				10,975,000	
Category Sub-Total	46,710,460	12,010,041	13,899,935	13,258,963	14,230,390	100,109,789	
<u>Sidewalk/Bikeway</u>							
PMP ROW Trails Program	550,000	100,000	3,606,000	941,000	1,351,000	6,548,000	
Intersection Improv. at Olson and W 102nd St.							524,406
Category Sub-Total	550,000	100,000	3,606,000	941,000	1,351,000	6,548,000	524,406
Department Total:	47,260,460	12,510,041	17,505,935	15,199,963	15,581,390	108,057,789	524,406
GRAND TOTAL	47,260,460	12,510,041	17,505,935	15,199,963	15,581,390	108,057,789	524,406

5-Year CIP

2017 thru 2021

City of B			Department	Surface Transportation
	loomington, M	N	Contact	Shelly Hanson
Project #	ST-03-003		Туре	High Quality Service Delivery-
-				Community Amenities
Project Name	Interchange Imp	t. I494 & I35W (NB35W - WB494)	Useful Life	50 years
			Category	Roads and Streets
			Priority	3
			Total Project Cost:	\$1,000,000
Description				
	work 2019 \$35.1 Millic Phase I 85,100,000	'n		
L				
Justification	l			

Expenditures		2017	2018	2019	2020	2021	Total
Construction				1,000,000			1,000,000
	Total			1,000,000			1,000,000
Funding Sources		2017	2018	2019	2020	2021	Total
4130 State Aid-Local				1,000,000			1,000,000
	Total			1,000,000			1,000,000

5-Year C	P 2017 th		
		Department	Surface Transportation
City of B	loomington, MN	Contact	Shelly Hanson
Duration of H	ST 02 009	Туре	High Quality Service Delivery-
Project #	ST-03-008		Community Amenities
Project Name	West Bound Access to I-494 at East Bush Lk Rd.	Useful Life	50 years
		Category	Roads and Streets
		Priority	1
Description		Total Project Cost:	\$23,500,000

Addition of an on-ramp to I-494 near East Bush Lake Road in lieu of significant instersection upgrade on 84th and Normandale in Normandale Lake District.

If additional funds are needed after the bidding, they will be taken from State Gas Tax-MSA by City Council approval.

Justification

Public safety and capacity needs.

Prior	Expenditures		2017	2018	2019	2020	2021	Total
500,000	Construction		23,000,000					23,000,000
Total		Total	23,000,000					23,000,000
Prior	Funding Sources		2017	2018	2019	2020	2021	Total
Prior 500,000	Funding Sources Federal Grants & Funds		2017 7,000,000	2018	2019	2020	2021	Total 7,000,000
500,000				2018	2019	2020	2021	
-	Federal Grants & Funds		7,000,000	2018	2019	2020	2021	7,000,000

Denartment			
_	Surface Transportation		
Contact Shelly Hanson			
Туре	High Quality Service Delivery-		
	Community Amenities		
Useful Life	20 years		
Category	Bridges		
Priority	2		
Total Project Cost:	\$400,000		

Expenditures		2017	2018	2019	2020	2021	Total
Construction			400,000				400,000
	Total		400,000				400,000
Funding Sources		2017	2018	2019	2020	2021	Total
4130 State Aid- Local			200,000				200,000
State Gas Tax			200,000				200,000
	Total		400,000				400,000

5-Year C	IP	2017 thru 2021	Department	Surface Transportation
City of B	loomington, MN		Contact	1
Project # Project Name	ST-07-009 Knox Ave and American Blvd. Transit Im	prov.	Type Useful Life	High Quality Service Delivery- Community Amenities 50 years
Description		Total	Category Priority Project Cost:	

MnDOT and Met Transit to construct a Transit Station and Park & Ride facility near American Boulevard and 35W with Metro Transit Orange Line improvement along Knox Ave from 76th Street to American Blvd. to Knox Ave in Richfield.

This is a Metro Transit project & total estimated cost = \$38,350,000

Justification

To improve transit and better serve users of the transit system.

Expenditures		2017	2018	2019	2020	2021	Total
Construction		250,000					250,000
	Total	250,000					250,000
Funding Sources		2017	2018	2019	2020	2021	Total
City Participation		250,000					250,000
	Total	250,000					250,000

5-Year CIP 2017 thru 2021 Department Surface Transportation City of Bloomington, MN Contact Shelly Hanson Type High Quality Service Delivery-ST-11-003 Project # **Community Amenities** Signal Retiming, Coord & System Mgt **Project Name Useful Life** 20+ years Category Roads and Streets Priority 1 Total Project Cost: \$1,220,000 Description

Traffic signal communication and management equipment/infrastructure, coordinated and optimized timing plans for City and County corridors. Includes South Loop District coordinated traffic management plans to support district ITS wayfinding. This is a CMAQ Grant.

1	
---	--

Project is second phase of larger signal timing optimization and coordination plan to increase efficiency and capacity of existing roadway system through use of technology to manage traffic volumes.

Expenditures	2017	2018	2019	2020	2021	Total
Construction	1,000,000					1,000,000
Design and Construction	220,000					220,000
Total	1,220,000					1,220,000
Funding Sources	2017	2018	2019	2020	2021	Total
Funding Sources 4130 State Aid- Local	2017 220,000	2018	2019	2020	2021	Total 220,000
ů.		2018	2019	2020	2021	
4130 State Aid- Local	220,000	2018	2019	2020	2021	220,000

5-Year C	IP	2017 thru 2021		
			Department	Surface Transportation
City of B	loomington, MN		Contact	Shelly Hanson
Ducient #	ST-13-001		Туре	High Quality Service Delivery-
Project #				Community Amenities
Project Name	Signal & Traffic Mgt. Improvements		Useful Life	
			Category	Roads and Streets
			Priority	2
		Tota	al Project Cost:	\$1,750,000
Description			-	

Maintenance and upgrade to Municipal State Aid Signals and Traffic Management devices or installations. Many of the City's signals are reaching their projected life span.

Justification

Signals, equipment and management devices have reached their expected lifespan. There are also new State regulations to be adhered to regarding traffic lights.

Prior	Expenditures		2017	2018	2019	2020	2021	Total
900,000	Construction		500,000	250,000	100,000			850,000
Total		Total	500,000	250,000	100,000			850,000
Prior	Funding Sources		2017	2018	2019	2020	2021	Total
900,000	4130 State Aid- Local		500,000	250,000	100,000			850,000
Total		Total	500,000	250,000	100,000			850,000

5-Year CIP 2017 thru 2021 Department Surface Transportation City of Bloomington, MN Contact Shelly Hanson Type High Quality Service Delivery-ST-14-001 Project # Community Amenities 35W Bridge Over Minnesota River **Project Name Useful Life** 50+ Years Category Bridges **Priority** 3 Total Project Cost: \$1,000,000 Description Reconstruct 35W Bridge over Minnesota River with ped/bike connection between Hennepin and Dakota MNDOT Project. This is a MNDOT project. The City's portion will involve the bikeway/pedestrian facility. Estimated total project \$140,000,000 Justification Determined by MnDOT tests to be a structurally deficient bridge.

Expenditures		2017	2018	2019	2020	2021	Total
Construction					1,000,000		1,000,000
	Total				1,000,000		1,000,000
Funding Sources		2017	2018	2019	2020	2021	Total
4130 State Aid- Local					1,000,000		1,000,000
	Total				1,000,000		1,000,000

5-Year CIP

2017 thru 2021

Department	Surface Transportation
Contact	Shelly Hanson
Туре	Community Amenities
Useful Life	30 years
Category	Sidewalk/Bikeway
Priority	1

City of Bloomington, MN

Project # ST-16-003 Project Name PMP ROW Trails Program

Total Project Cost: \$6,548,000

Description		•
2016- Design ROW		
e	h side), Penn, Collegeview 90th to 3000 West.	
2018- Begin ROW for France		
0	n St. to Old Shakopee Rd West Side) Map-21 Funding	2
2020- Build Auto Club, MN I		
These are reconstruction proje	ect and design standards updates.	
Justification		

Expenditures		2017	2018	2019	2020	2021	Total
ROW/Design		550,000	100,000	3,606,000	941,000	1,351,000	6,548,000
	Total	550,000	100,000	3,606,000	941,000	1,351,000	6,548,000
Funding Sources		2017	2018	2019	2020	2021	Total
Federal Grant				2,804,000			2,804,000
Franchise Fee		550,000	100,000	802,000	941,000	1,351,000	3,744,000

5-Year CIP	2017 thru 2021	Donartmont	Surface Transportation
City of Bloomington, MN		Contact	
Project #ST-99-003Project NameOverlay of City Streets			High Quality Service Delivery- Community Amenities Unassigned
	Tot	Category Priority al Project Cost:	1
Description			

Pavement Management Program: Overlay of City streets in accordance with City Pavement Management Program Policy. A portion of the overlay fund is designated to be used for existing pathway overlay and maintenance.

The Infrastructure Replacement Fund is a combination of State Aid Maintenance Funds and Franchise Fees.

Justification

Pavement Overlay is an integral component of Pavement Management Program. Overlaying pavement on a maintenance schedule increases the life of the road and decreases cost for replacement over the life of the street. Pathway overlays and maintenance on a schedule increases the life of the pathway and decreases cost for replacement over the life of the pathway.

The Infrastructure Fund is made up of a combination of franchise fees and Municipal State Aid.

Prior	Expenditures		2017	2018	2019	2020	2021	Total
42,763,566	Construction		3,059,635	3,151,424	4,173,386	4,298,588	4,919,495	19,602,528
Total		Total	3,059,635	3,151,424	4,173,386	4,298,588	4,919,495	19,602,528
Prior	Funding Sources		2017	2018	2019	2020	2021	Total
42,763,566	4110 Infrastructure Replacement		3,059,635	3,151,424	4,173,386	4,298,588	4,919,495	19,602,528
Total		Total	3,059,635	3,151,424	4.173.386	4.298.588	4,919,495	19,602,528

5-Year CIP

2017 thru 2021

City of Bloomington, MN		Department	Surface Transportation
		Contact	Shelly Hanson
Project #	ST-99-009 Subdivision Streets (undesignated)		High Quality Service Delivery- Community Amenities
Project Name	Subdivision Streets (undesignated)	Useful Life	Unassigned
		Category	Roads and Streets
		Priority	2
-		Total Project Cost:	\$4,555,500
Description			

Subdivision Streets (undesignated). These projects will be assessed.

Justification

Continuing Development - requires continued improvement of transportation infrastructure. 2011 Pulte Homes - Streets and infrastructure \$1,200,000 (113th & Jersey) 2012 Penn/American District 81st Street realignment - \$1,200,000

Prior	Expenditures	2017	2018	2019	2020	2021	Total
4,055,500	Construction	100,000	100,000	100,000	100,000	100,000	500,000
Total	Total	100,000	100,000	100,000	100,000	100,000	500,000
Prior	Funding Sources	2017	2018	2019	2020	2021	Total
4,055,500	PIR Bonds & Assessments	100,000	100,000	100,000	100,000	100,000	500,000
Total	Total	100,000	100,000	100,000	100,000	100,000	500,000

5-Year C	IP	2017 thru 2021	Department	Surface Transportation
City of B	loomington, MN		Contact	Shelly Hanson
Project # Project Name	ST-99-010 PMP-Street Reconstruction		Type Useful Life	High Quality Service Delivery-Community Amenities Unassigned
		To	Category Priority tal Project Cost:	1
Description		10	iai r i oječi Cosi:	\$132,070,020

Pavement Management Program (PMP) - Street reconstruction, engineered pavement, curb and gutter, storm sewer.

The \$6.9 million is the average cost due to neighborhoods being put on or taken off based on Council approval. From 2014-2019 the program is to complete an average of 4.5 miles per year.

Justification

Public safety, extend pavement life, improve drainage and improve property values.

Prior	Expenditures	2017	2018	2019	2020	2021	Total
89,365,767	Construction	7,905,825	8,208,617	8,526,549	8,860,375	9,210,895	42,712,261
Total	Total	7,905,825	8,208,617	8,526,549	8,860,375	9,210,895	42,712,261
Prior	Funding Sources	2017	2018	2019	2020	2021	Total
89,365,765	PIR Bonds & Assessments	6,055,825	6,358,617	6,676,549	7,010,375	7,360,895	33,462,261
Total	Utilities	1,850,000	1,850,000	1,850,000	1,850,000	1,850,000	9,250,000
		7,905,825	8,208,617	8,526,549		9.210.895	42.712.261

5-Year CIP		2017 thru 2021	Department	Surface Transportation
City of B	loomington, MN		Contact	1
Project # Project Name	ST-99-015 Normandale-86th to 94th		Type Useful Life	High Quality Service Delivery- Community Amenities
		Tot	Category Priority al Project Cost:	Roads and Streets
Description		101	al Project Cost:	\$10,975,000

Normandale Boulevard - 86th Street to 94th Street. Widen, channelize, turn lanes, signals and bike/walkways. Staff successfully applied for Federal Transportation Grants for 2015-16 construction period.

Justification

Public safety, manage traffic volumes.

Expenditures	2017	2018	2019	2020	2021	Total
Planning/Design/Engineering	850,000	50,000				900,000
Construction	9,825,000	250,000				10,075,000
Total	10,675,000	300,000				10,975,000
Funding Sources	2017	2018	2019	2020	2021	Total
4130 State Aid-Local	905,000	250,000				1,155,000
Federal Grants & Funds	5,670,000					5,670,000
Hennepin County	2,000,000					2,000,000
State Gas Tax	2,100,000	50,000				2,150,000
Total	10,675,000	300,000				10,975,000

City of Bloomington, MN 5-Year CIP

FUTURE PROJECTS

(2022 and beyond)

Project Name	Department	Project #	Priority	Project Cost
Surface Transportation				
Nicollet and East Old Shakopee Road	Surface Transportation	ST-02-004	3	625,000
W. Old Shakopee Road-Johnson Ave. to Toledo Cir.	Surface Transportation	ST-02-008	3	1,250,000
Penn Avenue at W. 106th St.	Surface Transportation	ST-02-011	3	800,000
Reconstruct Portland & I494 Bridge	Surface Transportation	ST-03-001	3	500,000
82nd Street Reconstruction from Penn to Lyndale	Surface Transportation	ST-03-010	3	12,000,000
Portland Avenue & E. 90th Street	Surface Transportation	ST-06-001	3	2,600,000
E Bush Lake Rd/Oregon Realign.(102nd to Mt. Cr.)	Surface Transportation	ST-07-010	3	5,200,000
Penn Avenue (494 to W 84th St.)	Surface Transportation	ST-07-015	3	6,000,000
Stanley Avenue Extension	Surface Transportation	ST-09-002	3	1,105,000
Lyndale & American Blvd. NE Quad Imp.	Surface Transportation	ST-11-002	2	650,000
Nicollet Ave and 86th Street	Surface Transportation	ST-15-001	3	3,550,000
Penn Ave & American Blvd Left Turn Lane	Surface Transportation	ST-15-002	3	10,000,000
West 106th St. @ 35W (west side)	Surface Transportation	ST-99-007	3	400,000
West 78th - Nord to Computer	Surface Transportation	ST-99-022	3	5,000,000
American BlvdGreen Valley Dr. to Normandale Blvd	Surface Transportation	ST-99-025	3	2,500,000
Intersection Imp W 98th and Penn	Surface Transportation	ST-99-039	3	2,000,000
Old Cedar Ave at Old Shakopee Rd Intersections	Surface Transportation	ST-99-048	1	4,030,000
TOTAL				58,210,000