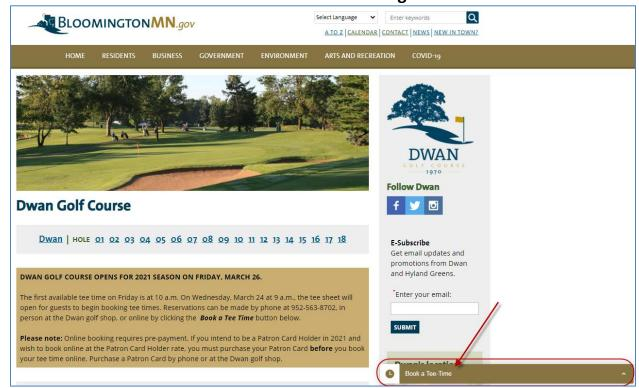
# How to Book and Pay Online at <a href="https://www.blm.mn/dwan">www.blm.mn/dwan</a>

Booking and paying for golf online at Dwan Golf Course is easier than you think. Follow this step- by-step guide and you'll be an expert in no time.

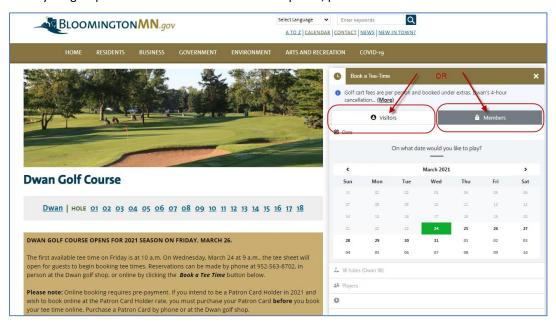
\*\*IMPORTANT\*\*: If you want to be a Patron Card Holder and get the Patron Card Holder rate for golf, you <u>must</u> complete the purchase of your Patron Card BEFORE you book tee times online.

## STEP 1: Click on Book a Tee Time on the bottom right corner of the website.



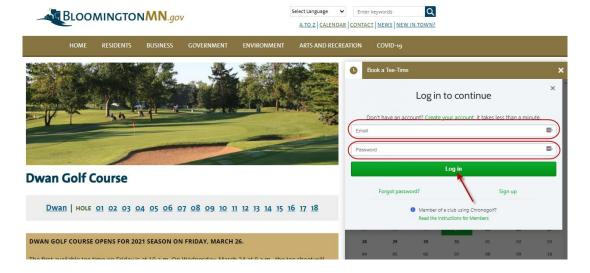
## STEP 2: Log in as a Patron Card Holder or Book as a Public Player

- If you already purchased your annual Patron Card, click "Members" tab and login to Chronogolf.
- If you have NOT already purchased your Patron Card, call Dwan at 952-563-8702 to do so with a credit card over the phone or purchase in person at Dwan golf shop. **THEN**, come back to the website to book tee time(s).
- (OPTIONAL) BOOK AS A PUBLIC PLAYER: If you don't want to be a Patron Card Holder, you can always book as a public player. Click on the Visitors tab and skip to Step 4 below.
  - REMEMBER: Only Patron Card Holders can add other Patron Card Holders to tee times when booking
    online. Public players cannot add Patron Card Holders. If you are not a Patron Card Holder, everyone
    in your group will be booked as a public player at the public rate, even if the other players are Patron
    Card Holders.
  - o If your group is mixed Patron Card Holders and public, please have a Patron make the tee time.

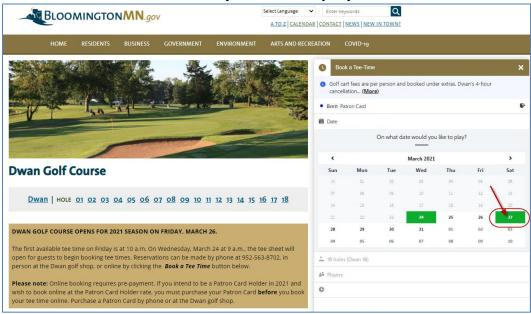


#### STEP 3: Log in to Chronogolf using your email and password.

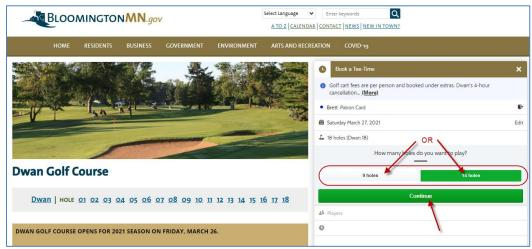
• If you don't know your password click **forgot password** and a message will be sent to the email address associated with your Chronogolf account to help you reset your password.



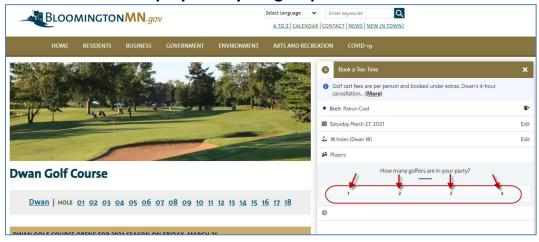
#### STEP 4: Click on the date on which you want to play at Dwan.



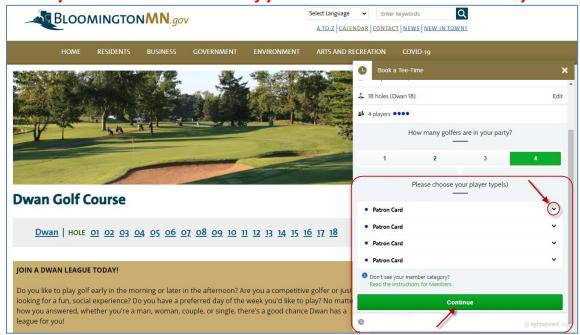
#### STEP 5: Click on either 9 or 18 holes and then click CONTINUE.



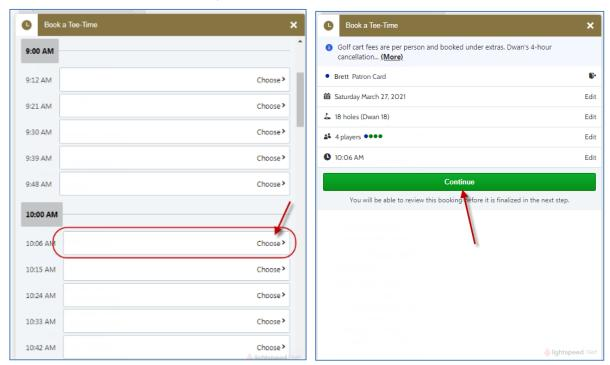
## STEP 6: Select number of players in your group.



STEP 7: Select the types of players you are playing with. Options are Public, Junior and Patron Card Holder. Then click CONTINUE. NOTE: If there are any Public golfers in your group, even if you are a Patron Card Holder, you can only book 7 days in advance. *Call Dwan if you wish to book more than 7 days out*.



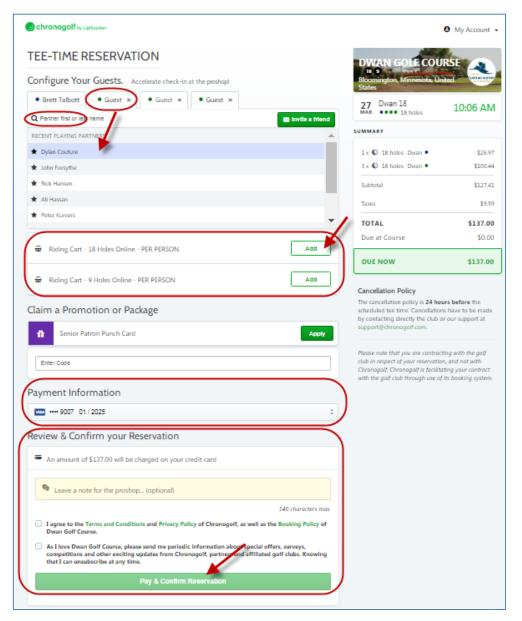
STEP 8: Select your desired tee time and on the next screen, review the reservation details. If correct, click CONTINUE.



# STEP 9: Complete your reservation and pay

The Tee Time Reservation Screen is where you finalize your reservation and pay. On this screen you can:

- Select the NAMES of your playing partners, if you are a Patron Card Holder, by clicking on the tabs under "Configure Your Guests" and choosing a golfer's name from the recent playing partners list. Use the search bar to find playing partners with whom you haven't played recently.
- Select carts to add to your reservation using the "Riding Cart" options.
- Select your payment method from the drop down if your credit/debit card is already saved, or enter your credit/debit card information.
- Click PAY & CONFIRM button.



#### **DWAN GOLF COURSE CANCELLATION POLICY**

All payment options are subject to Dwan's cancellation policy. Credit card will be charged for entire group unless reservation is canceled or changed at least 4 hours before tee time.

